CHILD WELFARE SERIES Number 35

Adoptions Australia 2003–04

Australian Institute of Health and Welfare Canberra AIHW cat. no. CWS 23 © Australian Institute of Health and Welfare 2004

This work is copyright. Apart from any use as permitted under the *Copyright Act 1968*, no part may be reproduced without prior written permission from the Australian Institute of Health and Welfare. Requests and enquiries concerning reproduction and rights should be directed to the Head, Media and Publishing Unit, Australian Institute of Health and Welfare, GPO Box 570, Canberra ACT 2601.

This publication is part of the Child Welfare Series. A complete list of the Institute's publications is available from the Publications Unit, Australian Institute of Health and Welfare, GPO Box 570, Canberra ACT 2601, or via the Institute's web site at http://www.aihw.gov.au.

ISSN 1320-08IX ISBN 1 74024 420 6

Suggested citation

Australian Institute of Health and Welfare (AIHW) 2004. Adoptions Australia 2003–04. AIHW cat. no. CSW 23. Canberra: AIHW.

Australian Institute of Health and Welfare

Board Chair Hon. Peter Collins, AM, QC

Director Dr Richard Madden

Any enquiries about or comments on this publication should be directed to:

Debbie Noble-Carr Australian Institute of Health and Welfare GPO Box 570 Canberra ACT 2601

Phone: (02) 6244 1000

Published by Australian Institute of Health and Welfare Printed by Elect Printing

Contents

List	of tablesv
List	of figuresvii
Ack	nowledgmentsviii
Abł	previationsix
Syn	ibolsix
Sun	nmaryx
1	Adoptions in Australia 2003–041
	Introduction1
	Categories of adoption1
	Overview of adoptions in 2003-04
	Trends in adoption4
2	Detailed information6
	Placement adoptions
	Trends in placement adoptions by non-relatives6
	Local placement adoptions8
	Intercountry placement adoptions11
	Ages of children15
	Placement of children
	Characteristics of adoptive families17
	'Known' child adoptions19
	Adoption of Indigenous children
	Permanent care orders
	Access to information
	Information applications24
List of figures	
App	pendix 1: Summary of legislation
App	pendix 2: Glossary
App	pendix 3: Provisions for 'open' adoptions41
Арр	pendix 4: Appendix tables

Appendix 5: Countries party to the Hague Convention	49
Appendix 6: Access to information and veto systems	50
References	55

List of tables

Table 1:	Adoptions, by state and territory, 1968-69 to 2003-045
Table 2:	Local non-relative adoptions, by state and territory, 1987–88 to 1997–98, and local placement adoptions, 1998–99 to 2003–049
Table 3:	Local placement adoptions, by age and marital status of birth mother, 2003–0410
Table 4:	Local placement adoptions, by type of consent, 2003-0410
Table 5:	Local placement adoptions, by type of agreement, 2003-0410
Table 6:	Intercountry placement adoptions, by state and territory, 1987-88 to 2003-0414
Table 7:	Intercountry placement adoptions, by country of birth and state and territory, 2003–04
Table 8:	Placement adoptions: number of children who were placed for adoption, regardless of whether the adoption order was finalised, 2003–04
Table 9:	Placement adoptions, by family type of the adoptive parent(s), 2003-0418
Table 10:	Placement adoptions, by composition of the adoptive family, for selected states and territories, 2003–04
Table 11:	Relative adoptions of local children, 1987–88 to 1997–98, and 'known' child adoptions, by state and territory, 1998–99 to 2003–0420
Table 12:	'Known' child adoptions: relationship of adoptive parent(s), 1998–99 to 2003–04
Table 13:	'Known' child adoptions: relationship of adoptive parents, by age and sex of child, 2003–04
Table 14:	Indigenous adoptions, by relationship to adoptive parents and Indigenous status of adoptive parents, 1991–92 to 2003–04
Table 15:	Number of permanent care orders granted in Victoria, 1992-93 to 2003-0423
Table 16:	Information applications lodged, by person lodging application, 2003-0425
Table 17:	Identifying information applications lodged by the adopted person, by age, sex and Indigenous status, for selected states and territories, 2003–04
Table 18:	Information applications and contact and information vetoes lodged, 1995–96 to 2003–04
Table 19:	Contact or identifying information vetoes lodged, by person lodging veto, for selected states and territories, 2003–04
Table 20:	Number of information and contact vetoes in place at 30 June 2004, by person lodging the application, for selected states and territories

able A4.1: Adoptions, by age, type of adoption and sex, 2003-0443
able A4.2: Local placement adoptions, by type of arranging body, 2003–0443
able A4.3: Local placement adoptions, by marital status of birth mother, 1987–88 to 2003–04
able A4.4: Intercountry placement adoptions from Hague countries, by type of order under which the child entered Australia, 2003–0444
able A4.5: Proportion of intercountry placement adoptions by state and territory and the proportion of the total population by state and territory, 1998–99 to 2003–0445
able A4.6: Intercountry placement adoptions, by country of origin, 1992–93 to 2003–0446
able A4.7: Visa Subclass 102 issued during 2003–0447
able A4.8: Placement adoptions, by age of the adoptive parent(s), 2003–04
able A4.9: Placement adoptions, by number of sibling groups placed together, 2003–04

List of figures

Figure 1:	Categories of adoption used in the Adoptions Australia series	2
Figure 2:	Adoptions in Australia, 2003-04	3
Figure 3:	Adoptions in Australia, 1968-69 to 2003-04	4
Figure 4:	Non-relative adoptions, by type of adoption, 1980–81 to 1997–98, and placement adoptions, by type of adoption, 1998–99 to 2003–04	7
Figure 5:	Process of placement adoption of local children	8
Figure 6:	Process of placement adoption of intercountry children	12
Figure 7:	Intercountry placement adoptions, by child's country of origin, 2003-04	13
Figure 8:	Age distribution of placement adoptions, by age of child, 2003-04	15
Figure 9:	Placement adoptions, by age of adoptive parent(s), 2003-04	17
Figure 10:	'Relative' adoptions and 'known' child adoptions, 1987-88 to 2003-04	19

Acknowledgments

Many people have contributed to this and previous issues of the Australian Institute of Health and Welfare's Adoptions Australia series. This issue has been prepared by Debbie Noble-Carr.

Thanks are extended to the following state and territory departments for providing the data and input for this report:

New South Wales

Department of Community Services Locked Bag 28 Ashfield NSW 2131 Phone: (02) 9716 2222

Victoria

Department of Human Services GPO Box 4057 Melbourne Vic 3001 Phone: (03) 9616 7777

Queensland

Department of Child Safety GPO Box 806 Brisbane Qld 4001 Phone: (07) 3404 3112

Western Australia

Department for Community Development PO Box 6334 East Perth WA 6892 Phone: (08) 9222 2555

South Australia

Children Youth and Family Services Department of Families and Communities PO Box 278, Rundle Mall Adelaide SA 5000 Phone: (08) 8207 0060

Tasmania

Department of Health and Human Services GPO Box 538 Hobart Tas 7001 Phone: (03) 6222 7373

Australian Capital Territory

Office for Children, Youth and Family Support Department of Disability, Housing and Community Services GPO Box 158 Canberra ACT 2601 Phone: (02) 6207 1335

Northern Territory

Department of Health and Community Services PO Box 40596 Casuarina NT 0811 Phone: (08) 8999 2400

Abbreviations

Australian Bureau of Statistics
Australian Institute of Health and Welfare
Aboriginal and Torres Strait Islander
Department for Community Development (Western Australia)
Department of Child Safety (Queensland)
Department of Community Services (New South Wales)
Department of Families and Communities (South Australia)
Department of Health and Community Services (Northern Territory)
Department of Health and Human Services (Tasmania)
Department of Human Services (Victoria)
Department of Immigration, Multicultural and Indigenous Affairs (Commonwealth)
Office for Children, Youth and Family Support (ACT)
The Standardisation of Social Welfare Statistics Project

Symbols

- nil or rounded to zero
- .. not applicable
- n.a. not available
- M males
- F females
- P persons
- U unknown

Notes

- 1. Percentages in all tables exclude unknown.
- 2. Percentages in tables may not add to 100 due to rounding.
- 3. All tables in this report use data provided by state and territory community services departments.

Summary

This report presents adoption statistics provided by state and territory community services departments for the period 1 July 2003 to 30 June 2004. The report covers all finalised adoptions, including information on adopted children, adoptive families and birth mothers. It provides data on the number of requests for information and the number of contact and information vetoes lodged by parties to an adoption. Important trends in the number of adoptions occurring in Australia over the last 30 years are also a key feature of the report.

The main points of interest in the report are as follows:

- There were 502 adoptions of children in Australia in 2003–04, an increase of 6% from 472 adoptions in 2002–03.
- 74% (370) of the adoptions were intercountry placement adoptions, 14% (73) were local placement adoptions and 12% (59) were 'known' child adoptions.
- The number of intercountry adoptions increased by 33%, from 278 adoptions in 2002–03 to 370 adoptions in 2003–04. This is the largest number of adoptions of children from outside of Australia in over a decade.
- Local placement adoptions continued the general trend of the last 30 years and declined in number to 73 adoptions in 2003–04.
- Legislative changes introduced by state and territory departments around Australia over the last two decades have caused a downward trend in the number of 'known' child adoptions. This year 'known' child adoptions fell by almost half from the 116 recorded in 2002–03 to a record low of 59.
- Almost half of all children adopted (43%) were aged under 1 year. In local placement adoptions 88% of all children were aged under 1 year, while in intercountry adoptions 41% of children were aged under 1 year and a further 30% were 1 year of age. 'Known' child adoptions differed in that 96% of the children were aged 5 years and over.
- For intercountry adoptions, just under a third (30%) of all children adopted in 2003–04 were from China, 26% from South Korea, 12% from Ethiopia and 11% from Thailand.
- For local placement adoptions, where the age of the birth mother was known, 72% of birth mothers were under the age of 30, with the mean age being 25 years.
- Of the 59 'known' child adoptions, 53% were adoptions by step-parents, 42% by carers and 5% by other relatives.
- For all placement adoptions, 82% of the adoptive mothers and 87% of the adoptive fathers were aged 35 years and over and most were married. Additionally, where the family composition of the adoptive family was known, 59% of children were adopted by people who had no other children in the family.
- There were 3,407 information applications lodged in 2003–04, of which 72% were made by the adopted person where the age of the adopted person was known 89% of adopted people were aged over 25 years at the time of lodging an application for identifying information.
- There were 63 contact and identifying information vetoes lodged in 2003–04, a decrease of over 50% from the 137 lodged in 2002–03.

1 Adoptions in Australia 2003–04

Introduction

The Australian Institute of Health and Welfare (AIHW) is funded by the community services department in each state and territory to collect and publish national data on adoptions. The data included in this report are collected from each of the state and territory community services departments and collated and analysed by AIHW. Each state and territory in Australia has responsibility for all aspects of adoption within its jurisdiction and has its own legislation regarding adoption (see Appendix 1).

The statistics in this publication cover all finalised adoptions recorded by state and territory community services departments for the period 1 July 2003 to 30 June 2004. This report also contains data on the number of requests made for information about an adoption and the number of contact and information vetoes lodged by adopted persons, adoptive parents, birth parents and other relatives for the same period. Data are also included on trends in the number of adoptions.

The data in this report were extracted from the administrative systems of state and territory community services departments according to definitions and counting rules agreed to by those departments and the AIHW. Definitions of terms used in the collection are provided in the Glossary (Appendix 2). Note that the data reflect the different legislation, policies and practices in each state and territory regarding adoption, as described in Appendix 1. These differences should be taken into account when comparing data across jurisdictions.

When an adoption order is granted, the legal relationship between the child and the biological parents is severed. The legal rights of the adopted child are as if he or she had been born to the adoptive parents, and the legal rights that exist from birth with regard to the birth parents (inheritance and name, for instance) are removed. A new birth certificate is issued to the child bearing the name(s) of his or her adoptive parent(s) as the legal parent(s), and the new name of the child, where a change has occurred.

Access by the birth parents or other relatives to the adopted child (sometimes called 'open' adoption) is encouraged in most states and territories. The degree to which this process is encouraged varies across the jurisdictions (see Appendix 3).

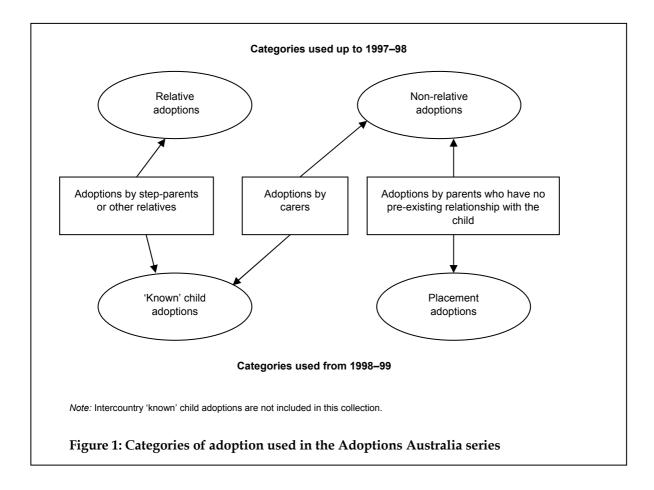
Categories of adoption

From 1998–99, the categories of adoption used in the *Adoptions Australia* series differ from those used in previous publications. The categories were changed in 1998–99 to better reflect the types of adoption that occurred, and to bring the terminology more into line with that used by state and territory community services departments.

The categories of adoption used in this publication are:

- **Placement adoptions**, which are adoptions of children who are legally available and placed for adoption but who generally have had no previous contact or relationship with the adoptive parents. Placement adoptions are broken down into the following two categories:
 - **local placement adoptions,** which are adoptions of children who were born in Australia or who were permanent residents of Australia before the adoption
 - **intercountry placement adoptions,** which are adoptions of children from countries other than Australia.
- 'Known' child adoptions, which are adoptions of children who have a pre-existing relationship with the adoptive parent(s) and who are generally not available for adoption by anyone other than the adoptive parent(s). 'Known' child adoptions include adoptions by step-parents, other relatives and carers (for a definition of carers, see Appendix 2). Intercountry 'known' child adoptions are not included in the tables as they are not the responsibility of the state and territory community services departments.

Before 1998–99, adoptions were categorised as either 'relative' or 'non-relative' adoptions. The major difference between the categories used now and those used before 1998–99 is that adoptions by carers are now included with adoptions by step-parents and other relatives, rather than with adoptions by non-relatives (see Figure 1).

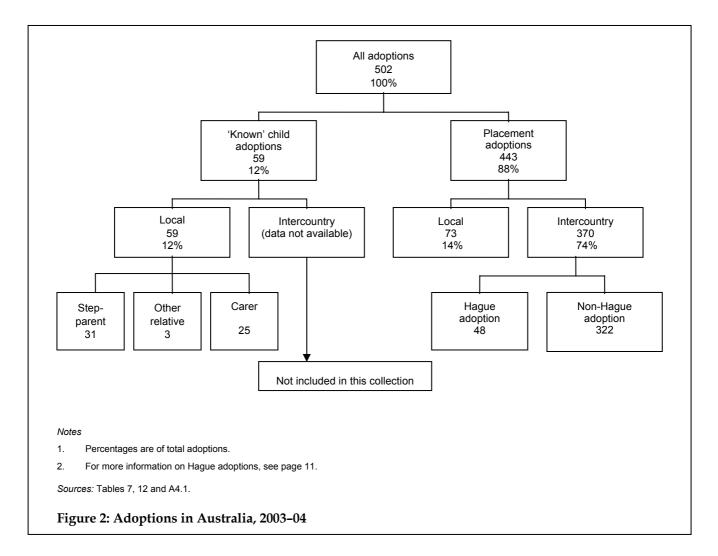


Overview of adoptions in 2003–04

In 2003–04 there were 502 adoptions of children in Australia. This is a rise of 6% from the 472 adoptions in 2002–03. This increase is due to the 33% rise in the number of intercountry placement adoptions, up from 278 in the previous year.

The main features regarding adoptions in 2003-04 (Figure 2) are:

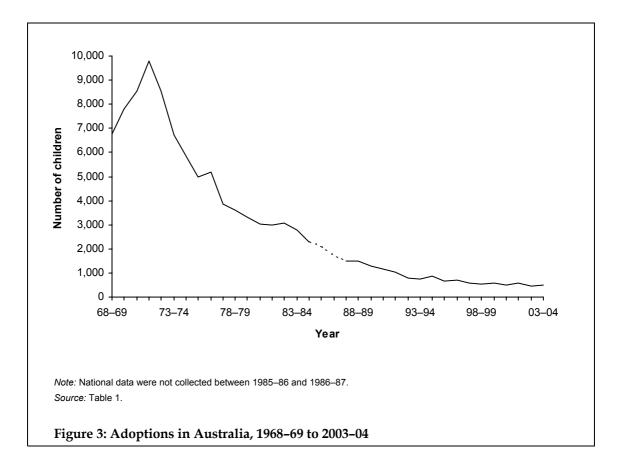
- 88% (443) were placement adoptions and 12% (59) were 'known' child adoptions
- there were 73 placement adoptions of local children and 370 placement adoptions of children from outside Australia
- almost 3 out of every 4 adoptions in 2003-04 were of children from outside Australia (74%), with only 132 adoptions (26%) being of local children ('known' child adoptions and local placement adoptions)
- of the 59 'known' child adoptions, 53% (31) were adoptions by step-parents, 42% (25) by carers, and 5% (3) by other relatives.



Trends in adoption

There was a substantial fall in the number of adoptions between the early 1970s and the early 1990s, from 9,798 in 1971–72 to 1,052 in 1991–92 (Figure 3). Factors contributing to this overall fall in adoptions of children include:

- effective birth control leading to a decrease in the number of unplanned pregnancies
- the provision of income support for single parents and changed community attitudes to single parenthood, resulting in an alternative to adoption
- changes to legislation and practices in relation to adoptions by step-parents within states and territories whereby step-parents are encouraged to use arrangements other than adoption (see AIHW: Bentley & Broadbent 1997, Section 2.3)
- the introduction of alternative legal orders which transfer permanent guardianship and custody of a child to a person other than the parent, for example, permanent care orders in Victoria (see page 23).



Although numbers of adoptions have fluctuated in the past decade, they have generally followed the downward trend that began in the early 1970s, falling from 1,052 in 1991–92 to 502 in 2003–04 (Table 1). These fluctuations are due mainly to variations in the number of local placement and 'known' child adoptions.

Year	NSW ^(a)	Vic	QId ^(b)	WA	SA	Tas	ACT ^(c)	NT	Total
1968–69	1,715	1,789	1,448	540	797	348	100	36	6,773
1969–70	2,346	2,031	1,500	703	834	243	102	61	7,820
1970–71	3,275	2,057	1,562	301	879	289	122	68	8,553
1971–72	4,539	1,768	1,774	457	776	303	127	54	9,798
1972–73	3,315	1,765	1,678	717	649	268	121	29	8,542
1973–74	1,936	1,557	1,458	783	558	268	120	25	6,705
1974–75	1,799	1,168	1,394	528	551	243	123	33	5,839
1975–76	1,449	1,032	1,112	531	549	211	87	19	4,990
1976–77	1,770	908	1,014	497	658	185	82	74	5,188
1977–78	1,068	951	660	417	506	164	55	46	3,867
1978–79	1,020	956	563	380	415	173	56	40	3,603
1979–80	853	914	450	387	475	148	85	25	3,337
1980–81	794	711	454	305	505	140	74	35	3,018
1981–82	855	753	467	261	396	119	81	39	2,971
1982–83	926	692	555	270	424	117	59	29	3,072
1983–84	698	686	517	250	438	87	51	43	2,770
1984–85	623	631	331	293	222	97	74	23	2,294
1985–86 ^(d)	n.a.	n.a.	359	n.a.	n.a.	n.a.	n.a.	n.a.	n.a.
1986–87 ^(d)	n.a.	n.a.	334	n.a.	n.a.	n.a.	n.a.	n.a.	n.a.
1987–88	280	114	309	191	416	120	36	28	1,494
1988–89	335	288	353	147	221	85	47	25	1,501
1989–90	360	212	278	128	174	71	50	21	1,294
1990–91	329	258	210	136	103	61	25	20	1,142
1991–92	310	185	232	120	112	58	23	12	1,052
1992–93	209	101	222	87	111	23	20	10	783
1993–94	188	112	206	85	106	37	21	9	764
1994–95	260	145	179	127	108	12	18	6	855
1995–96	204	131	170	75	48	17	19	4	668
1996–97	263	123	129	56	79	30	26	3	709
1997–98	200	114	111	69	48	19	15	1	577
1998–99	185	102	94	64	53	25	16	6	543
1999–00	154	122	105	79	59	19	24	4	566
2000–01	166	98	62	74	53	24	27	10	514
2001–02	207	110	49	79	62	20	23	11	561
2002–03	122	82	67	76	72	21	25	7	472
2003–04	115	120	65	59	79	26	33	5	502

Table 1: Adoptions, by state and territory, 1968-69 to 2003-04

(a) Data on adoptions by step-parents for New South Wales are not included from 1987–88 to 1993–94.

(b) Data for 1986–87 and 1987–88 differ from previous reports due to updated figures.

(c) Data for 1998–99 differ from previous reports due to updated figures.

(d) National data were not collected in 1985–86 and 1986–87.

Source: AIHW 2003.

2 Detailed information

Placement adoptions

Placement adoptions are adoptions where the child is legally available and placed for adoption and the child and the adoptive parents have generally had no previous contact or relationship. There are two types of placement adoptions: **local placement adoptions** – for adoptions of children who are residents of Australia; and **intercountry placement adoptions** – for adoptions of children whose country of habitual residence is a country other than Australia.

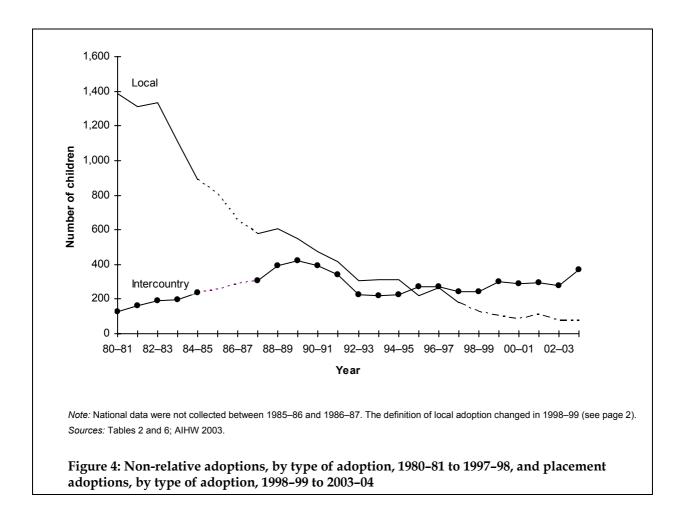
A child is legally available for placement adoption if all the necessary consents to the child's adoption have been obtained or dispensed with. Persons wishing to adopt a child must satisfy the department or agency concerned that they will be suitable parents. In Queensland, the Northern Territory and Tasmania, only married couples are allowed to adopt, whereas de facto couples are also eligible in all other jurisdictions (see Appendix 1). Same sex couples can also apply in Western Australia and the Australian Capital Territory. The circumstances under which single people can apply to adopt vary for each state and territory, with most only accepting applications under special circumstances. Other factors considered in the assessment of the suitability of potential parents are their parenting capacity, age, health, reasons for wanting to adopt, and the stability of their relationship.

Trends in placement adoptions by non-relatives

The number of adoptions by non-relatives has decreased significantly since the early 1980s, from more than 1,500 in 1980-81 to 371 in 1998–99. This was due mainly to the decrease in the number of adoptions of local children by non-relatives, from 1,388 in 1980–81 to 127 in 1998–99 (Figure 4). In 1998–99, this category of adoption was changed to 'local placement adoptions' and adoptions by carers were excluded (see Figure 1). The number of local placement adoptions has fluctuated since this time, but has fallen overall from 127 to 73 between 1998–99 and 2003–04 (Table 2).

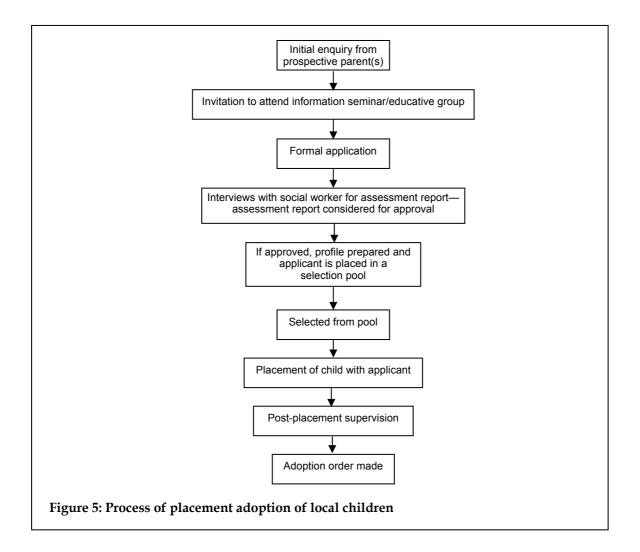
The number of placement adoptions of intercountry children (called 'adoptions of overseasborn children by non-relatives' before 1998–99) increased from 127 in 1980–81 to 420 in 1989–90 then fell to 222 in 1993–94 (Figure 4). Between 1994–95 and 1998–99 the numbers fluctuated but there was a significant increase from 1998–99 to 1999–00. The reason for much of this increase can be linked to the streamlining of processes for adoption of intercountry children as a result of the ratification by Australia of the Hague Convention on Protection of Children and Cooperation in Respect of Intercountry Adoption in December 1998 and the bilateral agreement which was signed with China in 1999 (see page 11).

Since 1999–00, until this year, the numbers of intercountry adoptions had remained fairly stable. However, this year saw a 33% increase in the number of intercountry adoptions from the previous year and the largest recorded number of adoptions since 1990–91 (Table 6). This appears to be largely due to a significant increase in the number of children adopted from China (see Table A4.6).



Local placement adoptions

Generally, for local placement adoptions, the guardianship of a child for whom a general consent for adoption has been signed resides with the community services department or, in the case of some approved non-government adoption agencies, with the principal officer of the agency. The guardianship remains in force until the adoption order is made, the consent for adoption is revoked or some other specified event occurs. The process involved for the placement of local children with prospective adoptive parent(s) is demonstrated below (Figure 5).



Placement adoptions of local children in 2003–04

The principal features of the 73 local placement adoptions in 2003–04 were:

- 68% of these adoptions were of males and 32% of females (Table A4.1)
- 88% of these adoptions were of children aged under 1 year (Table A4.1)
- 48 (66%) of the local placement adoptions were arranged by the community services departments, the other 25 (34%) were arranged by non-government organisations (Table A4.2)

- where the age of the birth mother was known, 72% of mothers were under the age of 30 years (Table 3), with the mean age being 25 years (unpublished AIHW data)
- for those adoptions where the legal marital status of the birth mother was known, 92% of the local children placed for adoption were born to mothers who were not married and 8% were born to mothers who were married (Table 3)
- data from the last two decades clearly indicate that the majority of local children placed for adoption are born to mothers who were not married (Table A4.3)
- 58% of the consents to the adoption were given by the birth mother only and 38% were given by both the mother and the father (Table 4)
- agreements made at the time of adoption indicate that the majority of local placement adoptions are now 'open', with only 7% requesting 'no contact or information exchange' (Table 5).

Year	NSW	Vic	Qld	WA	SA	Tas	ACT	ΝΤ	Total
			I	Local non-i	relative adop	otions			
1987–88	171	109	153	65	32	29	11	8	578
1988–89	184	145	159	51	26	24	11	6	606
1989–90	144	135	128	27	74	26	7	6	547
1990–91	158	127	90	34	24	25	7	7	472
1991–92	151	91	96	19	29	16	11	5	418
1992–93	110	43	79	18	34	14	5	3	306
1993–94	98	72	77	35	22	17	8	1	314
1994–95	127	67	63	26	12	8	6	2	311
1995–96	67	59	45	25	5	7	9	_	217
1996–97	139	49	40	13	11	9	2	_	263
1997–98	87	27	28	23	5	6	1	1	178
				Local plac	ement adopt	tions			
1998–99	50	30	22	6	6	11	1	1	127
1999–00	31	34	24	10	3	2	2	_	106
2000–01	28	28	9	6	5 ^(a)	5	2	2	85
2001–02	54	22	10	13	3	2	3	_	107
2002–03	22	20	23	6	3	3	1	_	78
2003–04	24	23	14	3	6	1	2		73

Table 2: Local non-relative adoptions, by state and territory, 1987–88 to 1997–98, and local placement adoptions, 1998–99 to 2003–04

(a) Data for 2000–01 differ from the previous edition due to updated figures.

1. In 1996–97 and 1997–98, local children adopted by foster parents are included in local placement adoptions (six in 1996–97 and one in 1997–98). In other years, local children adopted by foster parents were included in relative adoptions.

2. Data relating to the years 1979–80 to 1984–85 are shown in previous issues of this publication.

3. From 1998–99, carers are included in the category 'known' child adoptions (see page 2).

Source: AIHW 2003.

Notes

	Marri	ied	Not mar	ried		Total	
Age (years)	No.	%	No.	%	Unknown	No.	%
Under 20	_	_	18	31	1	19	28
20–24	1	17	17	29	1	19	28
25–29	_	_	11	19	_	11	16
30–34	_	—	6	10	_	6	9
35–39	4	67	3	5	_	7	10
40+	1	17	4	7	_	5	7
Unknown		_	6		_	6	
Total	6	100	65	100	2	73	100

Table 3: Local placement adoptions, by age and marital status of birth mother, 2003-04

Table 4: Local placement adoptions, by type of consent, 2003-04

Type of consent given	Number	Per cent
Mother only	42	58
Father only	1	1
Mother and father	28	38
Dispensations	2	3
Unknown	_	
Total	73	100
Notes		

1. A dispensation is usually provided by the relevant court in each state/territory when the birth parent(s) are unable to give consent themselves.

 There were a total of 8 dispensations for father's consent in Western Australia and Queensland. These adoptions are included in the 'Mother only' category and not included in the 'Dispensations' category.

 In NSW consent is required of both parents, therefore in 16 cases where consent was provided by only one parent (15 mothers and 1 father) the Court made dispensations for the other parent, these cases are not recorded under dispensations.

Type of agreement	Total	Per cent
Contact and information exchange	41	56
Contact only	_	_
Information exchange only	27	37
No contact or information exchange	5	7
Total	73	100

Table 5: Local placement adoptions, by type of agreement, 2003-04

Intercountry placement adoptions

Process of intercountry adoptions

The adoption process for intercountry children is strictly controlled by each state and territory under the relevant Adoption Act and by the Australian government under the *Immigration (Guardianship of Children) Act 1946.* Although the Australian Government, and the state and territory governments are jointly responsible for investigating and approving overseas adoption programs, a suitable central agency in the overseas country is required to administer the program in accordance with standards acceptable to Australia. Although each state and territory has its own legislation relating to intercountry adoption, the process is relatively similar across the jurisdictions (Figure 6).

In December 1998 Australia ratified the Hague Convention on Protection of Children and Cooperation in Respect of Intercountry Adoption:

The Convention establishes uniform standards and procedures between countries, including legally binding standards and safeguards, a system of supervision to ensure that these are observed, and channels of communication between authorities in countries of origin and countries of destination for children being adopted. (Williams 1998)

Since Australia ratified the Hague Convention in 1998, 37 additional countries have ratified or acceded to the Convention. To date, a total of 62 countries are a party to the Convention (for a list of countries party to the Convention, see Appendix 5). The Convention helps people in Australia who wish to adopt children from other countries because it establishes uniform procedures to be followed by the countries that are parties to the Convention. The Convention also ensures that the child's best interests are safeguarded. Australia's ratification of the Hague Convention is likely to be the main reason for the increase in intercountry adoptions between 1998–99 and 1999–00.

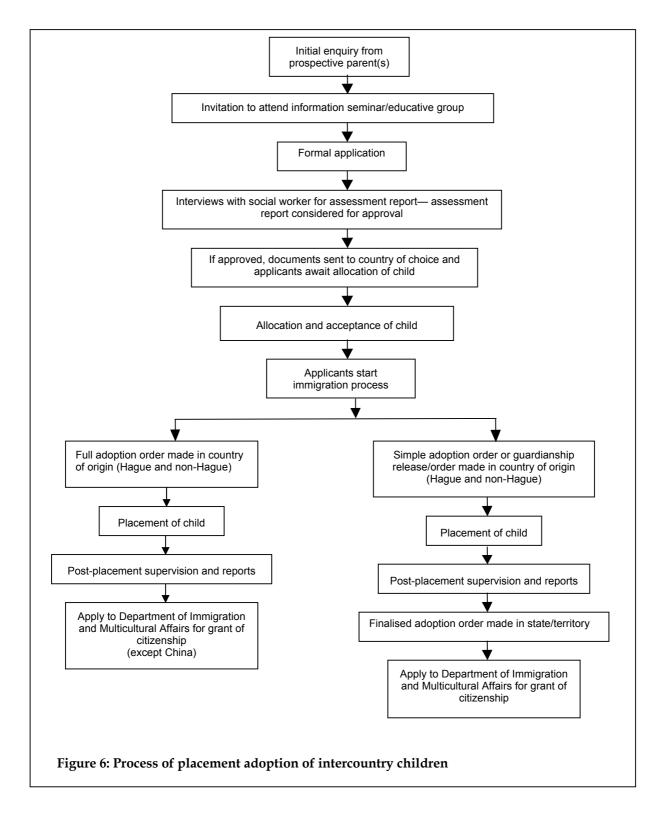
From 1998–99 onwards, intercountry placement adoptions are reported on by whether they were 'Hague' or 'non-Hague' adoptions. The data on 'Hague' adoptions are also used by the Federal Attorney-General's Department – the Principal Central Authority for the Convention – to report to the Hague Conference on Private International Law on how Australia is adhering to the Convention. In accordance with its responsibilities for intercountry adoption, each state and territory has established a Central Authority under the Convention. These, in turn, report to the Principal Central Authority.

For those children who are adopted under the Hague Convention, the full adoption order can be made in the country of origin and is recognised by Australia. For children whose adoption orders are not finalised in the country of origin (both Hague and non-Hague adoptions), the Federal Minister for Immigration, Multicultural and Indigenous Affairs assumes guardianship of the child for immigration purposes until an adoption order is made. The Federal Minister delegates such guardianship to the relevant state or territory minister or department head, thereby allowing for the minister or department head to give consent to the adoption (Boss 1992:39).

As is evident from Table 7, adoptions of children from other countries that have not yet ratified or acceded to the Hague Convention are still in operation. However, with the exception of China, such adoptions only occur with countries that Australia had a pre-existing bilateral agreement.

Although China is not currently one of the parties to the Convention, Australia signed a bilateral agreement with China in December 1999. This agreement has similar arrangements to the Hague Convention—in particular, it allows Australian residents to adopt children

from China with the adoption order being finalised in the country of origin and automatically recognised in Australia. Australian citizenship is granted once the adoption order is made.



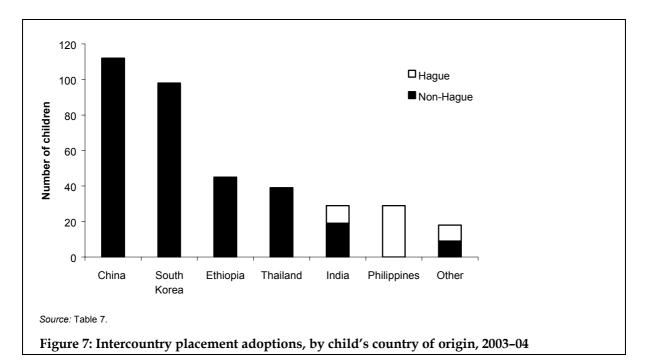
Intercountry placement adoptions in 2003-04

Intercountry placement adoptions rose significantly in 2003–04, with 370 children from outside of Australia adopted. This is the highest number of intercountry adoptions to occur in 13 years. The 33% rise in intercountry adoptions this year can be attributed to a significant increase in the number of adoptions in every state and territory except for New South Wales, South Australia and Northern Territory (Table 6).

The main points to note regarding the 370 intercountry placement adoptions in 2003–04 are:

- 41% of the children adopted were male and 59% were female (Table A4.1)
- 52% of intercountry children were aged 1–4 years, with 41% aged under 1 year (Table A4.1)
- 112 (30%) of the intercountry children adopted were from China, 98 (26%) from South Korea, 45 (12%) from Ethiopia and 39 (11%) from Thailand (Figure 7)
- there were 48 Hague adoptions 29 from the Philippines, 10 from India, 7 from Colombia and 2 from Sri Lanka. Except for the 7 Colombian and 2 Sri Lankan adoptions, the finalised adoption orders were made after the children arrived in Australia (Table A4.4)
- the number of intercountry placement adoptions in each state and territory was proportional to its respective population in Victoria, Western Australia and Northern Territory. In New South Wales and Queensland there were less adoptions than would be expected while in South Australia, Tasmania and the Australian Capital Territory there were more than double the number of adoptions expected (Table A4.5).

The number of adoptions from China increased considerably, from 46 in 2002–03 to 112 in 2003–04, which almost entirely accounts for the 33% rise in total intercountry adoptions this financial year. Adoptions from South Korea and Ethiopia have also increased considerably over the last 10 years, while the adoptions from Fiji and Romania have now all but ceased (Table A4.6). Since 1992–93, of the total number of intercountry children adopted, 29% came from South Korea, 11% from India and 10% from Thailand (Table A4.6).



Year	NSW	Vic	Qld	WA	SA	Tas	ACT	NT	Total
1987–88	105	n.a.	22	37	83	34	15	12	n.a.
1988–89	148	31	48	36	64	41	17	9	394
1989–90	216	50	30	20	41	23	32	8	420
1990–91	162	105	25	22	43	16	16	4	393
1991–92	145	67	27	24	50	13	10	2	338
1992–93	95	37	19	14	40	9	9	4	227
1993–94	89	30	26	16	34	14	10	3	222
1994–95	85	59	21	9	35	2	9	4	224
1995–96	105	57	37	29	29	9	4	4	274
1996–97	81	56	41	13	49	15	12	2	269
1997–98	69	64	43	14	37	8	10	_	245
1998–99	57	59	36	20	45	12	11	4	244
1999–00	55	76	60	26	56	13	11	4	301
2000–01	85	60	40	20	44	14	18	8	289
2001–02	71	74	33	29	54	16	9	8	294
2002–03	61	59	29	24	68	15	15	7	278
2003–04	66	86	49	44	72	22	26	5	370

Table 6: Intercountry placement adoptions, by state and territory, 1987-88 to 2003-04

Notes

1. Data relating to 1979–80 to 1986–87 are shown in previous issues. No data on adoptions were collated nationally for 1985–86 to 1986–87.

Source: AIHW 2003.

Table 7: Intercountry placement adoptions, b	y country of birth and state and territory, 2003-04
--	---

	J I	-		5			•		
Country of origin	NSW	Vic	Qld	WA	SA	Tas	ACT	NT	Total
Hague adoptions									
Colombia	6	_	_	—	_	—	1	_	7
India	2	—	—	—	6	—	_	2	10
Philippines	6	6	6	1	4	3	2	1	29
Sri Lanka	1	1	_	—	_	—	_	_	2
Non-Hague adoptions									
China	30	29	7	10	22	2	12	—	112
Ethiopia	4	8	14	3	7	8	1	—	45
Fiji	_	—	1	—	—	—	_	—	1
Hong Kong	_	1	—	3	—	—	_	—	4
India	_	14	—	5	—	—	_	—	19
Italy	_	1	_	—	—	—	_	—	1
South Korea	12	16	19	16	25	3	5	2	98
Taiwan	1	—	2	—	—	—	_	—	3
Thailand	4	10	—	6	8	6	5	—	39
Total	66	86	49	44	72	22	26	5	370

Notes

1. The adoptions from India that are counted as non-Hague adoptions occurred before 1 October 2003.

2. The adoption from Italy was a special circumstance relative adoption and therefore classified as non-Hague.

^{2.} Before 1998–99, 'intercountry placement adoption' was referred to as 'adoptions of overseas-born children by non-relatives'.

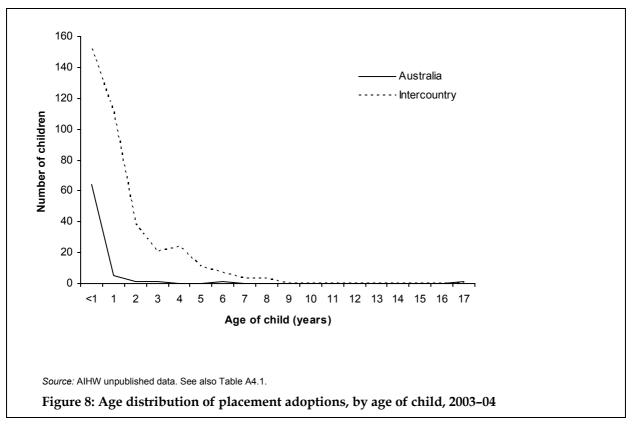
Other intercountry adoptions

There is a type of intercountry adoption that is excluded from this collection because it falls outside the responsibility of the state and territory community services departments. These are adoptions by Australian citizens or permanent residents who have lived overseas for 12 months or more and have adopted a child through an overseas agency. In such cases, the prospective adoptive parents are required to prove that they were not living overseas for the purpose of bypassing the legal requirements for the entry of adopted children into Australia, and that they have lawfully acquired full parental rights in adopting the child. The child is then required to have a visa specific to adoption in order to enter Australia.

In 2003–04, there were 34 such visas issued for children whose adoptive parents were overseas for 12 months or more (Department of Immigration, Multicultural and Indigenous Affairs, pers. comm., 27 July 2004). This is a similar number to the previous year, when 32 visas were issued (AIHW 2003:16). A further 437 visas were issued for standard intercountry placement adoptions (Table A4.7).

Ages of children

In placement adoptions, children adopted from within Australia tend to be younger than children adopted from other countries (Figure 8). In 2003–04, 88% of children in local placement adoptions were aged under 1 year, compared with 41% of children adopted from other countries (Table A4.1). This may be due to the fact that it is a more lengthy process to adopt a child from another country than it is to adopt a child in Australia. It could also be that children identified by intercountry organisations as available for adoption tend to be older.



Placement of children

The AIHW also collects data on the number of local and overseas children who were placed with their adoptive parent(s) during 2003–04 regardless of whether their adoption orders were finalised by 30 June 2004.

Most of the other tables in this publication relate to the number of adoption orders that were finalised within the financial year, but do not count the number of children who were actually placed with their adoptive families during the financial year. The number of children placed for adoption and the number of orders made are different for two reasons. Firstly, some children placed for adoption in a particular year may not have their adoption order finalised until the following year. Secondly, some adoption orders finalised in a particular year may relate to children who were placed in the previous year.

In relation to intercountry adoptions, children who were adopted from most countries party to the Hague Convention and from China do not have to wait for the adoption order to be finalised in Australia. The adoption order is finalised in the country of origin. However, as is evident in Table A4.4, this does not currently apply to children from the Philippines or India adopted under the Convention.

There were 482 children placed for local or intercountry adoption in 2003–04 (Table 8), which is 39 more than the 443 placement adoptions that were finalised during the same period (Figure 2).

Type of adoption	NSW	Vic	Qld	WA	SA	Tas	ACT	NT	Total
Local placement	29	10	14	5	4	2	2	1	67
Intercountry placement									
Hague adoption	27	12	6	3	16	2	3	8	77
Non-Hague adoption	68	88	54	28	57	18	21	4	338
Total	124	110	74	36	77	22	26	13	482

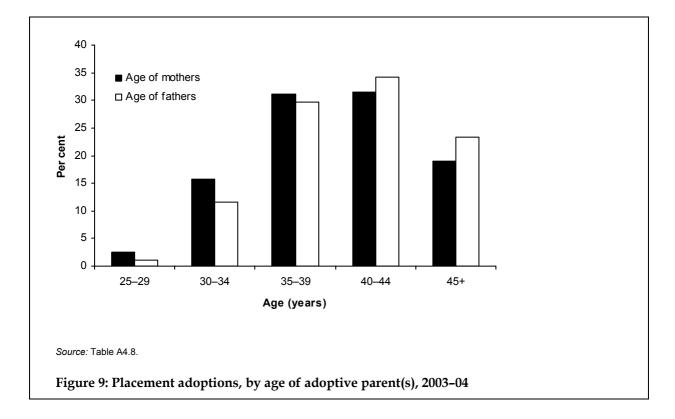
Table 8: Placement adoptions: number of children who were placed for adoption, regardless of whether the adoption order was finalised, 2003–04

Characteristics of adoptive families

The AIHW collects information on the characteristics of the adoptive families of children in placement adoptions (both intercountry and local). Each jurisdiction has different requirements for eligibility to adopt a child, and these are outlined in Appendix 1.

The main points to note in relation to the characteristics of families of children in placement adoptions in 2003–04 are:

- the majority of adoptive mothers, 361 (82%) were aged 35 and over, with 223 (50%) aged 40 years and over (Figure 9)
- more than half of adoptive fathers (249 or 58%) were aged over 40 years, with 101 (23%) aged 45 years and over (Figure 9)
- where the marital status of the adoptive parents were known, 396 children (96%) were adopted by couples who were married, 10 (2%) by single people and 7 (2%) by de facto couples (Table 9)
- where the composition of the adoptive family was known, 206 children (59%) were adopted by parent(s) who had no other children in the family, 78 (22%) by parent(s) who had only other adopted children, 54 (15%) by parent(s) who had biological children only and 13 (4%) by parent(s) with both adopted and biological children in the family (Table 10)
- 28 children were adopted with their siblings in a total of 13 sibling group adoptions, most of these being two children adopted together through intercountry adoptions (Table A4.9)



	Ma	t(s)			
Type of adoption	Married couples	De facto couples	Single person	Unknown ^(a)	Total
Local adoptions	72	1	_	—	73
Intercountry					
Hague adoption	40	_	_	8	48
Non-Hague adoption	284	6	10	22	322
Total placement adoptions	396	7	10	30	443

Table 9: Placement adoptions, by family type of the adoptive parent(s), 2003-04

(a) 'Unknown' includes only couples whose marital status (married or defacto) was unknown.

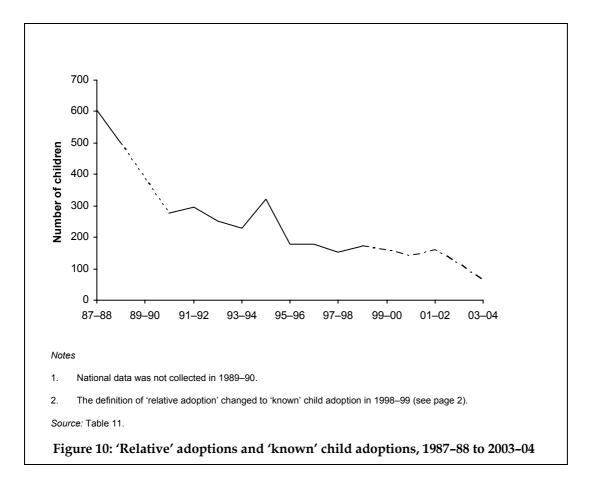
Table 10: Placement adoptions, by composition of the adoptive family, for selected states and territories^(a), 2003–04

Type of adoption	No other children in the family	Biological children only	Adopted children only	Both biological and adopted children	Unknown	Total
Local adoptions	29	7	12	_	1	49
Intercountry						
Hague adoption	24	1	7	1	_	33
Non-Hague adoption	153	46	59	12	1	271
Total placement adoptions	206	54	78	13	2	353

(a) NSW was unable to report on composition of family for all 90 of their adoptive families.

'Known' child adoptions

'Known' child adoptions are adoptions where the child and the adoptive parent(s) have a pre-existing relationship and the child is generally not available for adoption by anyone other than the adoptive parent(s). These include adoptions by step-parents, other relatives and carers (foster parents and other non-relatives). The number of these adoptions has fallen significantly over the past decade, except for a sharp rise in the year 1994–95, when New South Wales data included adoptions by step-parents for the first time and significant changes in practice occurred as a result of the *Adoption Act 1994* being introduced in Western Australia (Figure 10).



This year the number of known adoptions fell by almost 50% from 116 recorded in 2002–03, to a record low of 59 (Table 11). The overall trend in the reduction of 'known' child adoptions is reflective of the changes that have occurred in the legislation governing the practices of community services departments around Australia.

The majority of 'known' child adoptions are by step-parents wishing to incorporate children into the new family. The aim of step-parent adoption is to provide the child with a clear legal position and status within the new family arrangement (Tasmania DCHS 1994). Adoption by relatives other than step-parents is less common because most states and territories have policies that promote the use of parental responsibility orders, rather than adoption, when placing children in the care of relatives other than parents (Stonehouse 1992). These types of adoptions are generally discouraged because of the confusion and distortion that may occur to biological relationships. For example, if a child were adopted by his or her grandmother, then the birth parent would become the child's sibling.

In Western Australia, adoptions by relatives other than step-parents are no longer permitted under the 2003 amendments made to the *Adoption Act 1994* and adoptions by carers can occur only when the child has been in their care for at least 3 years. In all other states and territories, legislative provisions allow for adoptions by carers or relatives other than stepparents only in exceptional circumstances, that is, when a guardianship or custody order would not adequately provide for the welfare of the child.

The main points to be noted regarding the 59 'known' child adoptions in 2003-04 are that:

- 31 (53%) were by step-parents, 25 (42%) were by carers (this includes foster parents and other non-relatives) and 3 (5%) were by other relatives (Table 12)
- where the sex of the child was known, 30 adoptions (59%) were of female children and 21 (41%) of male children (Table 13)
- 64% of 'known' child adoptions were of children aged between 5 and 14 years, while only 3% were of children aged under 5 years (Table 13).

by state an	d territory, 19	98-99 to 2	2003-04						
Year	NSW	Vic	Old	WA	SΔ	Tas	ACT	NT	Total

Year	NSW	Vic	Qld	WA	SA	Tas	ACT	NT	Total
				Relativ	e adoptions				
1987–88	4	5	131	89	301	57	10	8	605
1988–89	2	112	146	60	131	20	19	10	500
1989–90	n.a.	27	120	81	59	22	11	7	n.a.
1990–91	9	26	95	80	36	20	2	9	277
1991–92	13	27	109	77	33	29	2	5	295
1992–93	4	21	124	55	37	—	6	3	250
1993–94	1	10	103	50	50	6	3	5	228
1994–95	48 ^(a)	19	95	92 ^(b)	61	2	3	_	320
1995–96	32	15	88	21	14	1	6	_	177
1996–97	43	18	48	30	19	6	12	1	177
1997–98	44	23	40	32	6	5	4	—	154
				'Known' c	hild adoptio	າs ^(c)			
1998–99	78	13	36	38	2	2	2	1	172
1999–00	68	12	21	43	_	4	11	_	159
2000–01	53	10	13	48	4 ^(d)	5	7	_	140
2001–02	82	14	6	37	5	2	11	3	160
2002–03	39	3	15	46	1	3	9	_	116
2003–04	25	11	2	12	1	3	5	—	59

(a) Before 1994–95 New South Wales data excluded adoptions by step-parents.

(b) Western Australia introduces the *Adoptions Act 1994* into its legislation.

(c) From 1998–99 adoptions by foster parents and other carers were included in these data. In previous years they were included in adoptions by non-relatives.

(d) Data for 2000–01 differ from the previous edition due to updated figures.

Note: Data relating to the years 1979–80 to 1984–85 are shown in previous issues of this publication. *Source:* AIHW 2003.

_	_			
Step-parent	Other relative	Carer	Unknown	Total
116	8	48	—	172
114	2	43	_	159
98	1	29	12	140
103	5	52	_	160
72	2	29	13	116
31	3	25	—	59
	116 114 98 103 72	116 8 114 2 98 1 103 5 72 2	116 8 48 114 2 43 98 1 29 103 5 52 72 2 29	116 8 48 114 2 43 98 1 29 12 103 5 52 72 2 29 13

Table 12: 'Known' child adoptions: relationship of adoptive parent(s), 1998–99 to 2003–04

(a) Data for 2000–01 differ from the previous edition due to updated figures. *Source*: AIHW 2003.

Table 13: 'Known' child adoptions: relationship of adoptive parents, by age and sex of child, 2003–04

	Step	o-paren	ıt	Othe	r relati	ve		Care	ər			Tota	al	
Age (years)	М	F	Р	М	F	Р	М	F	U	Р	М	F	U	Р
							Numb	er						
Under 1	_	_	_	_	_	_	_	_	_	_	_	_	_	_
1–4	_	1	1	_	_	_	1	_	_	1	1	1	_	2
5–9	3	8	11	_	_	_	3	5	_	8	6	13	_	19
10–14	6	7	13	_	2	2	2	2	_	4	8	11	_	19
15+	3	3	6	1	_	1	2	2	8	12	6	5	8	19
Total	12	19	31	1	2	3	8	9	8	25	21	30	8	59
							Per ce	nt						
Under 1	_	_	_	_	_	_	—	_	_	_	_	_	_	_
1–4	_	5	3	_	_	_	13	_	_	4	5	3	_	3
5–9	25	42	35	_	_	_	38	56	_	32	29	43	_	32
10–14	50	37	42	_	100	67	25	22	_	16	38	37	_	32
15+	25	16	19	100	_	33	25	22	100	48	29	17	100	32
Total	100	100	100	100	100	100	100	100	100	100	100	100	100	100

Adoption of Indigenous children

The Aboriginal Child Placement Principle outlines a preference for the placement of Aboriginal and Torres Strait Islander children with Indigenous people when the children are placed outside their family (Lock 1997:50). The Principle has the following order of preference for the placement of Indigenous children:

- with the child's extended family
- within the child's Indigenous community
- with other Indigenous people.

Where these options are not available or appropriate, Indigenous children may be adopted by other families. In Western Australia and Victoria, legislation permits the birth parents to specify the type of adoptive family they would like for their child.

In 2003–04, there was only one Indigenous child adopted in Australia – by non-Indigenous adoptive parents (Table 14). Since 1991–92, the number of Indigenous children adopted in accordance with the Aboriginal Child Placement Principle has fluctuated, with no real trend apparent.

		Indigenous		No	on-Indigenous	i		
Year	Relative	Non- relative	Total	Relative	Non- relative	Total	Total	
1991–92	2	3	5	_	3	3	8	
1992–93	_	5	5	_	2	2	7	
1993–94	1	6	7	_	6	6	13	
1994–95	_	7	7	_	5	5	12	
1995–96	_	2	2	_	5	5	7	
1996–97	2	1	3	_	4	4	7	
1997–98	_	3	3	_	1	1	4	
1998–99	_	_	_	_	3	3	3	
1999–00	1	1	2	_	_	_	2	
2000–01	1	2	3	1	_	1	4	
2001–02	_	1	1	2	3	5	6	
2002–03	_	_	_	2	_	2	2	
2003–04	_	_	_	_	1	1	1	
Total	7	31	38	5	33	38	76	

Table 14: Indigenous adoptions, by relationship to adoptive parents and Indigenous status of
adoptive parents, 1991–92 to 2003–04

Notes

1. From 1998–99, relative refers to 'known' child adoptions and non-relative refers to placement adoptions.

2. For the parents to be included in the 'Indigenous' category, at least one of the parents must be Indigenous.

3. If the Indigenous status of the parents was not known, the child was included in the non-Indigenous category.

Source: AIHW 2003

Permanent care orders

Permanent care orders provide an alternative to adoption. They were introduced in Victoria in 1992 to overcome the uncertainty often associated with placing children on guardianship or custody orders. Permanent care orders grant permanent guardianship and custody of a child to a third party. Unlike adoption orders, permanent care orders do not change the legal status of the child and they expire when the child turns 18 or marries. There is also provision for an application to be made to revoke or amend a permanent care order.

The granting of a permanent care order is usually the final step in the process of permanent family placement for children who have been abused or neglected, or who are in need of care and protection for other reasons and are unable to remain safely within the birth family. The aim of placing a child on a permanent care order is to provide an opportunity for the child to develop a stable caring relationship with nurturing caregivers without severing the tie with the biological family.

In 2003–04, there were 161 permanent care orders granted in Victoria, an increase of over 40% from the previous year (Table 15). A total of 1,476 permanent care orders have been granted by the Department of Human Services in Victoria since their inception in 1992.

Year	Males	Females	Unknown	Total	
1992–93	7	4	_	11	
1993–94	36	38	_	74	
1994–95	65	70	_	135	
1995–96	56	54	_	110	
1996–97	54	41	_	95	
1997–98	63	61	_	124	
1998–99	67	75	_	142	
1999–00	68	90	_	158	
2000–01	81	79	1	161	
2001–02	99	92	_	191	
2002–03	48	66	_	114	
2003-04	86	75	_	161	

Source: AIHW 2003.

Access to information

Adoption law in Australia has undergone significant change in the past decade in relation to access to information. Currently, all states and territories have legislation that grants certain rights to information to adopted people who are aged 18 years or older, and to their adoptive and birth families. However, the extent of these rights and of the protection of the privacy of parties to the adoption varies among the jurisdictions.

Information applications

All states and territories have established adoption information services or information and contact registers (or other similar systems). The requirements for accessing these registers differ for each jurisdiction. For example, in Victoria, Tasmania and the Northern Territory, people requesting information must attend an interview with an approved counsellor before the information can be released.

In New South Wales, adopted persons and birth parents have the right to information without mandatory counselling, except when the information to be released will be distressing (e.g. the death of the other party). An interview is required, however, when one of the parties wishes to lodge a contact veto. Similarly, in Western Australia, a person wishing to gain access to identifying information is not required to be interviewed by an approved counsellor. However, an interview is required if a person wishes to lodge an information veto and a counselling interview is offered to those wishing to lodge a contact veto.

The purpose of counselling is to ensure that the rights of all involved parties are fully understood and that people are made aware of some of the issues which may arise in the search and reunion process.

A description of the policies and practices relating to access to information in each state and territory is given in Appendix 6.

The main points to note regarding access to information for 2003–04 are:

- there were 3,407 information applications made 2,900 for identifying information and 507 for non-identifying information (Table 16); this represents a decrease of 9% from the 3,744 lodged in 2002–03 (Table 18)
- 2,450 (72%) of the information applications (both identifying and non-identifying) were made by the adopted person, 538 (16%) by the birth parents (mainly the birth mother), 201 (6%) by other birth relatives, 132 (4%) by a child of the adopted person, 39 (1%) by adoptive parents and 27 (1%) by other adoptive relatives (Table 16)
- where the age of adopted persons seeking identifying information was known, 89% were 25 years of age or older and more than half (62%) were aged 35 years or older (Table 17)
- where sex of the adopted persons seeking identifying information was known, 734 (53%) were female and 652 (47%) were male (Table 17).

Person lodging the application	NSW	Vic	Qld	WA ^(a)	SA	Tas	АСТ	NT	Total
Identifying information									
Adopted person	751	451	384	195	303	91	33	18	2226
Adoptive mother	1	_	_	12	_	_	2	1	16
Adoptive father	_	_	_	1	1	_	1	1	4
Birth mother	151	_	100	52	47	9	8	_	367
Birth father	16	_	_	8	11	_	2	1	38
Other birth relative(s)	25	_	12	26	21	4	3	1	92
Other adoptive relative(s)	_	_	_	_	21	_	_	3	24
Child of adopted person	34	47	11	23	_	_	_	_	115
Unknown	_	_	17	_	_	_	_	1	18
Total	978	498	524	317	404	104	49	26	2900
Non-identifying information									
Adopted person		_	51	171	2	_	_		224
Adoptive mother		4	1	8	1	2	_		16
Adoptive father		1	_	2	_	_	_		3
Birth mother		63	8	46	_	_	1		118
Birth father		8	_	6	_	_	1		15
Other birth relative(s)		93	_	16	_	_			109
Other adoptive relative(s)		_	2	1	_	_	_		3
Child of adopted person		_	_	17	_	_	_		17
Other		_	_	2	_	_	_		2
Total		169	62	269	3	2	2		507

Table 16: Information applications lodged, by person lodging application, 2003-04

(a) A person may lodge an application in more than one 'relative status' category. A person may also lodge separate applications for identifying and non-identifying information. Numbers for adoptive mothers includes 8 joint applications by adoptive parents for identifying information and 6 joint applications by adoptive parents for non-identifying information.

Notes

1. Data predominantly relates to applicants who are party to a local placement adoption. Very few applicants are party to an intercountry adoption.

2. 'Identifying information' is information, such as the original birth certificate (adopted persons) or the amended birth certificate (birth parents), that identifies the actual person about whom the information is being sought. 'Non-identifying information' does not identify the person about whom the information is sought. This can include age of birth parent(s) and place of birth.

	Indigenous			Non-Indigenous				Total			
Age	м	F	Р	М	F	U	Р	м	F	U	Р
18–19	_		_	15	35	1	51	15	35	1	51
20–24	_	_	_	35	51	12	98	35	51	12	98
25–34	2	7	9	178	177	18	373	180	184	18	382
35–44	5	5	10	189	203	29	421	194	208	29	431
45+	7	4	11	191	212	26	429	198	216	26	440
Unknown	2	1	3	28	39	3	70	30	40	3	73
Total	16	17	33	636	717	89	1442	652	734	89	1475

Table 17: Identifying information applications lodged by the adopted person, by age, sex and Indigenous status, for selected states and territories^(a), 2003–04

(a) New South Wales were unable to provide data for this table.

Note: If Indigenous status was unknown, the person was included in the non-Indigenous category.

Table 18: Information applications and contact and information vetoes lodged, 1995–96
to 2003–04

Year	Information applications lodged	Contact and information vetoes lodged
1995–96	5,567	426
1996–97	4,455	259
1997–98	4,324	174
1998–99	5,430	174
1999–00	5,008	146
2000–01	4,304	113
2001–02	4,159	88
2002–03	3,744	137
2003–04	3,407	63

Note: Contact vetoes lodged do not necessarily relate directly to the information applications lodged—contact vetoes may have been lodged in relation to adoptions for which information may never be requested.

Source: AIHW 2003.

Contact and identifying information vetoes

In the case of an identifying information veto (or, in Queensland, an objection) a party to an adoption may, in some states and territories, make an application requesting that identifying information not be released to any other party to the adoption. A contact veto can also be lodged when a person does not wish to be contacted by another party to the adoption. These vetoes are legally binding and if a person receives identifying information and goes on to contact the other party when a contact veto is in place, legal action can be taken. Contact and information vetoes can, however, be lifted by the person who lodged them. In some states and territories, vetoes have a limited life and new applications need to be lodged for vetoes to continue. There is no provision for vetoes in Victoria. In New South Wales a contact veto cannot be lodged in respect of adoption orders made after 26 October 1990 and in Western Australia, as a result of changes made in 2003, no new contact or information vetoes are permitted to be lodged.

It is not necessary for information applications to be lodged prior to lodging a contact veto. For instance, contact vetoes may be lodged in relation to adoptions for which information may never be requested.

The principal features of contact and identifying information vetoes lodged in 2003–04 are:

- there were 63 contact and identifying information vetoes lodged (Table 19)
- the number of vetoes lodged each year has significantly decreased over the last decade, from 426 in 1995–96, to a record low of 63 vetoes lodged in 2003–04 (Table 18)
- as in previous years, the number of applications for information far exceeded the number of vetoes lodged against contact or the release of identifying information (Table 18).

The total number of vetoes in place at 30 June 2004 was 9,941 comprising 5,593 contact vetoes and 4,348 identifying information vetoes (Table 20). This is an increase of less than 1% from the 9,930 in place at 30 June 2003 (AIHW 2003). The majority of vetoes in place at 30 June 2004 were lodged by the adopted person (53% of contact vetoes and 55% of information vetoes) and the birth mother (38% of contact vetoes and 35% of information vetoes). A small proportion were lodged by adoptive parents (Table 20).

Contact vetoes	NSW ^(b)	QId ^(c)	WA ^(d)	SA ^(e)	Tas ^(f)	ACT ^(g)	NT ^(h)	Total
Adopted person	10	10	1		10		4	35
Adoptive mother					_	_		_
Adoptive father					_	_		_
Birth mother	5	1			1	_	_	7
Birth father		_			_	_	_	_
Other birth relative(s)					1	_		1
Other adoptive relative(s)					_	_		_
Total	15	11	1		12	_	4	43
Identifying information vetoes								
Adopted person		6	_	9				15
Adoptive mother				1				1
Adoptive father				1				1
Birth mother		3		_				3
Birth father		_		_				_
Other birth relative(s)				_				_
Other adoptive relative(s)				_				_
Total		9	_	11				20

Table 19: Contact or identifying information vetoes lodged, by person lodging veto, for selected states and territories^(a), 2003–04

(a) Victoria is not included in the total, as no veto system operates in that state.

(b) In New South Wales, only adopted persons and birth parents may lodge a contact veto and there is no provision in New South Wales law for a veto against the supply of information.

(c) In Queensland, identifying information can be provided to birth parents who signed an adoption consent and persons who were adopted before June 1991, providing an objection to the disclosure of identifying information has not been lodged by one of the parties to the adoption.

(d) In Western Australia, amendments to the Adoption Act 1994 gazetted in 2003 prohibit the placement of any new information or contact vetoes on adoptions after 1 June 2003. However, adopted persons turning 18, where adoptive parents have existing contact vetoes, have 12 months in which to request the continuation of the current veto.

(e) All vetoes in South Australia restrict both contact and information. Data supplied does not include veto renewals.

(f) The release of identifying information cannot be vetoed in Tasmania.

(g) In the Australian Capital Territory, the release of identifying information cannot be vetoed.

(h) In the Northern Territory, both contact and identifying information are vetoed in the same veto lodgement and only the adopted person and birth parent are able to lodge vetoes with respect to adoptions finalised before 1994.

Contact vetoes	NSW ^(b)	Qld ^(c)	WA ^(d)	SA ^(e)	Tas ^(f)	ACT ^(g)	NT ^(h)	Total
				Numbe	er			
Adopted person	2,339	181	336		64	41	22	2,983
Adoptive mother			205		1	17		223
Adoptive father			182		3	15		200
Birth mother	1,799	76	190		14	22	3	2,104
Birth father	52	_	17		1	1		71
Other birth relative(s)			5		2	1		8
Other adoptive relative(s)			1		_	2		3
Other			1		_	_		1
Total	4,190	257	937		85	99	25	5,593
				Percen	it			
Adopted person	56	70	36		75	41	88	53
Adoptive mother			22		1	17		4
Adoptive father			19		4	15		4
Birth mother	43	30	20		16	22	12	38
Birth father	1	_	2		1	1		1
Other birth relative(s)			1		2	1		_
Other adoptive relative(s)			_			2		
Other					_	_		
Total	100	100	100		100	100	100	100
Identifying information ver	toes			Numbe	er			
Adopted person		1,719	299	371				2,389
Adoptive mother			192	21				213
Adoptive father			175	9				184
Birth mother		1,168	144	229				1,541
Birth father		5	6	9				20
Other birth relative(s)			1	_				1
Other adoptive relative(s)			_	_				
Total		2,892	817	639				4,348
				Percen	nt			
Adopted person		59	37	58				55
Adoptive mother			24	3				5
Adoptive father			21	1				4
Birth mother		40	18	36				35
Birth father		_	1	1				1
Other birth relative(s)			_	_				_
Other adoptive relative(s)			_	_				_
Total		100	100	100				100

Table 20: Number of information and contact vetoes in place at 30 June 2004, by person lodging the application, for selected states and territories^(a)

(a) Victoria is not included in the total, as no veto system operates in that state.

In New South Wales, only adopted persons and birth parents may lodge a contact veto and there is no provision in New South Wales law (b) for a veto against the supply of information.

In Queensland, identifying information can be provided to birth parents who signed an adoption consent and persons who were adopted before June 1991, providing an objection to the disclosure of identifying information has not been lodged by one of the parties to the (c) adoption.

In Western Australia, Amendments to the Adoption Act 1994 gazetted in 2003 prohibit the placement of any new information or contact (d) vetoes on adoptions after 1 June 2003. However, adopted persons turning 18, where adoptive parents have existing contact vetoes, have 12 months in which to request the continuation of the current veto. All vetoes in South Australia restrict both contact and information vetoes. In South Australia, 'Adoptive mother' includes 3 vetoes from

(e) adoptive parents and 'birth mothers' includes 58 vetoes from birth parents.

(f) In Tasmania, contact veto applications were not implemented until 18 June 1999 and the release of identifying information can't be vetoed.

In the Australian Capital Territory, the release of identifying information cannot be vetoed. (g)

In the Northern Territory, both contact and identifying information are vetoed in the same veto lodgement and only the adopted person and birth parent are able to lodge vetoes with respect to adoptions finalised before 1994. (h)

Appendix 1: Summary of legislation

Commonwealth

Immigration (Guardianship of Children) Act 1946 Marriage Act 1961 Family Law Reform Act 1996

New South Wales

Adoption Act 2000 Adoption Regulation 2003

Level of court Supreme Court of New South Wales

Step-parent adoptions

Applications may be made to the Supreme Court by a step-parent for formal adoption of a step-child. The child must be at least 5 years old. A social worker is appointed by the New South Wales Department of Community Services (DoCS) to provide a written assessment of the case which is submitted with the application to court.

Other-relative adoptions

There is provision for adoptions by relatives other than step-parents. The child must have an established relationship of at least 5 years with the applicant/s. These adoptions are made only in exceptional circumstances, that is, where a guardianship or custody order or other order made through the Family Court would not adequately provide for the interests and welfare of the child.

Carer adoptions

In some circumstances children may be adopted by their carers, if the parent consents or the Supreme Court dispenses with consent, and adoption is seen to be in the child's best interests and that, having considered all alternatives, adoption is preferable to any other order.

Placement adoptions

Eligibility requirements:

Applicants for adoption must be resident in New South Wales, over 21 years of age, may be a single person, or a couple who have been living together continuously for 3 years and one applicant must be an Australian citizen. Gazetted selection criteria apply and are available on the DoCS website at http://www.community.nsw.gov.au/adoptions/>.

The main consideration for any adoption order being made is that it is in the best interests of the child concerned in both childhood and later life.

Arrangements must be made by DoCS or an accredited adoption service provider such as Centacare Adoption Services, Anglicare Adoption Services and Barnardos Australia.

Adoption of Indigenous children

Aboriginal and Torres Strait Islander children must be placed in accordance with the Aboriginal and Torres Strait Islander Child Placement Principles outlined in the Act.

Victoria

Adoption Act 1984 Adoption Regulations 1998 Adoption (Amendment) Act 1991 Disability Services and other Acts (Amendment) Act 1997 Adoption (Amendment) Act 2000

Level of court

Supreme Court and County Court

Step-parent and other-relative adoptions

In all cases of placement with relatives, attempts will be made to place the child on a guardianship order, or another order made through the Family Court. An adoption order in favour of a relative or step-parent will be made only if exceptional circumstances exist, and an order from the Family Court would not make adequate provision for the welfare and interests of the child.

A solicitor may prepare an application for formal adoption by a step-parent or other relative. The application must be notified to the Victorian Department of Human Services (DHS) or an approved non-government adoption agency for the preparation of an assessment report on the prospective adoptive parents. The report is submitted with the application to the County or Supreme Court.

Adoptions are arranged by DHS or an approved non-government agency, including Uniting Care Connections, Anglicare Western, Anglicare Gippsland, Centacare Catholic Family Services, Loddon Mallee Permanent Care St Lukes Anglicare, and Child and Family Services Ballarat.

Placement adoptions

Eligibility requirements:

- a married/de facto couple of more than 2 years
- a single person in certain circumstances.

Adoptions are arranged by DHS or an approved non-government organisation (see stepparent and other-relative adoptions).

Adoption of Indigenous children

The Adoption Act recognises the principles of Aboriginal self-management and selfdetermination, and that adoption is not available in Aboriginal child care arrangements. Restrictive eligibility criteria are in place for the selection of adoptive parents for Indigenous children. The birth parent(s) of an Indigenous child can place the condition on adoption that the child go to Indigenous adoptive parents, or that a right of access be granted to the natural parents, other relatives and members of the Aboriginal community.

Queensland

Adoption of Children Act 1964 Adoption of Children Regulation 1999

Level of court

The Director-General of the Department of Child Safety (DChS) is solely responsible for the making of adoption orders in Queensland. The Children's Court or Supreme Court may be involved with the dispensation of consent. The Supreme Court also has the power to recognise adoption orders made under the law of a country outside the Commonwealth and the territories of the Commonwealth as well as the power to discharge an adoption order for the adoption of a child made under the *Adoption of Children Act 1964*.

Step-parent adoptions

Adoption by step-parents can be arranged only through the DChS.

Other-relative adoptions

There is provision under the Act for adoptions by relatives other than step-parents in exceptional circumstances, that is, when a guardianship or custody order will not adequately provide for the interests and welfare of the child. However, no order has been made in favour of a relative other than a step-parent in recent years.

Placement adoptions

Eligibility requirements:

- General adoption one applicant must be an Australian citizen and applicants must reside or be domiciled in Queensland. Applicants must be infertile, married for at least 2 years and in good health. The applicants must not have custody of more than one child at the time of application.
- Intercountry adoption one applicant must be an Australian citizen and applicants must reside or be domiciled in Queensland. Applicants can have no more than four children in their custody and must be married for 2 years and in good health.
- Special-needs adoption applicants must be in good health, one applicant must be an Australian citizen, and applicants must reside or be domiciled in Queensland.

The DChS is the only agency legally authorised to arrange adoptions in Queensland.

Adoption of Indigenous children

The placement of an Indigenous child requiring an adoptive placement is undertaken in accordance with the requirements of the *Adoption of Children Act 1964* and the DChS Aboriginal and Torres Strait Islander Child Placement Principle. Prospective parents of the same, or a similar, Indigenous or cultural background as the child are selected after consultation with appropriate Indigenous services or community groups to facilitate decision making.

The Act makes provision for a child to be adopted by adoptive parents with a different racial and cultural background from the child where it is apparent that there are no prospective parents from the child's background or where it is in a child's best interests for the placement to occur. However, it is not the policy of the DChS to place children from an Indigenous background with non-Indigenous adoptive parents.

Review of Adoption of Children Act 1964

The Department of Child Safety is currently reviewing Queensland's adoption legislation and it is anticipated that a draft bill will be released for consultation in 2005.

Western Australia

Adoption Act 1994 Adoption Regulation 1995

Level of court

Family Court of Western Australia

Step-parent adoptions

Amendments effective from June 2003 require people considering step-parent adoption to obtain a determination from the Family Court of Western Australia that a step-parent order would be preferable to a consent (parenting) order. Once given that go ahead, the necessary Schedule 1 information and counselling will be provided by the Department.

The consent of the non-custodial birth parent, or an order from the Family Court of Western Australia to dispense with such consent, is required. An adoption plan needs to be negotiated between the non-custodial birth parent and the adoptive parent, or dispensed with by the Court, before the adoption can be finalised. Consents to the adoption become effective once the proposed adoption plan has been considered by the Department.

Step-parents wishing to adopt their step-child must give 60 days notice to the Department for Community Development (DCD) of their intention to apply for an order of adoption. It may be necessary to engage the services of a solicitor for this purpose, as well as to make the application to the Family Court of Western Australia for an adoption order.

The Department for Community Development is required to provide a complete assessment report to the Court.

Other-relative adoptions

Adoption by relatives is not permitted under the 2003 amendments made to *Adoption Act* 1994.

Adoption severs the legal link that child has with his or her birth parents.

It is considered that parenting orders or consent orders made by the Family Court of Western Australia can better address the needs of the child in situations where relatives wish to care for a related child. These orders can retain the legal link the child has with their birth family, whilst addressing the day-to-day care needs of the child.

Carer adoptions

Carer adoptions can occur when it is considered that the best interests of the child are served by the child being adopted by eligible and approved carers. The carers must have had the full-time care of the child for at least 3 consecutive years. The Department for Community Development must have arranged or approved the placement of the child with the carer and must be satisfied that the child will not return to live with the birth family or extended family. It is required that the birth parents give their consent to the adoption or that there is an order from the Family Court of Western Australia dispensing with consent. Unless dispensed with by the Family Court, an adoption plan is a legal requirement. The Family Court finalises the adoption by the granting of an adoption order.

Placement adoptions

All known birth parents must be asked to give consent. Birth parents are involved in the selection process of adoptive parents by choosing a family from non-identifying profiles.

All adoptions are arranged through the Department for Community Development.

Applicants must meet specific eligibility criteria before being considered for assessment.

An adoption plan is required to be made between birth parents and adopting parents, or an application to the Family Court made to dispense with the adoption plan, before the adoption order is granted in the Family Court of Western Australia.

The child's first given name is expected to be retained by the adoptive parents.

Adoption of Indigenous children

Amendments to the *Adoption Act 1994* have included the Aboriginal and Torres Strait Islander children – placement for adoption principle, the appointment of an approved Aboriginal and Torres Strait Islander agency for consultation and the requirement to consult with relevant Aboriginal and Torres Strait Islander staff about the placement or the potential adoption of an Aboriginal or Torres Strait Islander child. Aboriginal children are placed with Aboriginal adoptive parents unless the child's birth parents specifically request otherwise.

South Australia

Adoption Act 1988 Adoption (Miscellaneous) Amendment Act 1996

Level of court

Youth Court of South Australia

Step-parent adoptions

In all cases, 'Leave to proceed' granted in the Family Court is required before step-parents can apply to adopt a step-child.

Adoption by step-parents is granted only in exceptional circumstances, that is, when there is no other order which will adequately provide for the interests and welfare of the child. These adoptions can be arranged only through the South Australian Department for Families and Communities (DFC).

Other-relative adoptions

There is provision for adoptions by relatives other than step-parents in exceptional circumstances, that is, when there is no other order which will adequately provide for the interests and welfare of the child.

Adoption by relatives can be arranged only through the DFC.

Placement adoptions

Eligibility requirements:

- a married couple or a de facto couple of more than 5 years
- a single person in particular circumstances.

Adoptions can be arranged only through the DFC.

Adoption of Indigenous children

Restrictive eligibility criteria apply for adoptive parents in accordance with the Aboriginal Child Placement Principle.

Tasmania

Adoption Act 1988 Adoption Regulations 1992

Level of court

Magistrate sitting alone

Step-parent adoptions

Adoption by step-parents is possible in some circumstances. If the child's father has not legally established his paternity, and does not do so within 30 days of the mother signing the consent to adoption, an application may be made through the Department of Health and Human Services (DHHS). If the child's paternity has been legally established, adoption is possible only in special circumstances which justify adoption and when other available orders will not provide adequately for the welfare and interest of the child. All applications for an adoption order in favour of a step-parent adoption must be made through the DHHS.

Other-relative adoptions

The court's power to make an adoption order in favour of a relative is limited to special circumstances which justify adoption and when other available orders will not provide adequately for the welfare and interests of the child. All applications for an adoption order in favour of a relative must be made through the DHHS.

Placement adoptions

Eligibility requirements:

- a married couple of more than 3 years, with any period of time spent in de facto relationship before marriage included in time assessment
- a single person only in special circumstances relating to the welfare and interests of the child.

Adoptions by non-relatives can be arranged by DHHS or a non-government organisation approved by the Minister for Health and Human Services.

Adoption of Indigenous children

Not included in legislation although birth parents may express wishes about race of adoptive parents. The cultural differences of Indigenous people are recognised; placement within the Aboriginal community is the preferred option.

Australian Capital Territory

Adoption Act 1993

Level of court

Supreme Court

Step-parent adoptions

Adoption by step-parents can only be arranged only through the Office for Children, Youth and Family Support (OCYFS).

Other-relative adoptions

There is provision for adoptions by relatives other than step-parents in exceptional circumstances, that is, when a guardianship or custody order will not adequately provide for the interests and welfare of the child.

Adoption by relatives can be arranged only through the OCYFS.

Placement adoptions

Eligibility requirements:

- a married couple of more than 3 years
- a de facto couple of more than 3 years
- a single person in particular circumstances.

Adoptions by non-relatives must be arranged through the OCYFS.

Adoption of Indigenous children

Restrictive eligibility criteria apply for adoptive parents in accordance with the Aboriginal Child Placement Principle.

Northern Territory

Adoption of Children Act 1994

Level of court

Local Court

Step-parent adoptions

Other arrangements are sought before an adoption order is considered.

Other-relative adoptions

There is provision for adoptions by relatives other than step-parents in exceptional circumstances, that is, when a guardianship or custody order will not adequately provide for the interests and welfare of the child.

Placement adoptions

Eligibility requirements:

- a married couple
- a single person in exceptional circumstances.

All local adoptions must be arranged through the Department of Health and Community Services. Intercountry placement adoptions must be arranged through Australians Aiding Children Adoption Agency, which is accredited by the Northern Territory Government under the Hague Convention on Intercountry Adoption for this purpose.

Adoption of Indigenous children

Adoptions of Indigenous children can occur only if alternative custody with the child's extended family cannot be arranged. If an order is made it must comply with the Aboriginal Child Placement Principle.

Appendix 2: Glossary

Adoption

Adoption is the legal process by which a person legally becomes a child of the adoptive parents and legally ceases to be a child of his/her existing parents.

Adoption order

An adoption order is a judicial or administrative order made by a competent authority under adoption legislation by which the adoptive parent becomes the legal parent of the child.

Adoptive parent

An adoptive parent is a person who becomes the parent of a child or adult as the result of an adoption order.

Age of child

For 'known' child adoptions, the age of an adopted child is the age at the time of the adoption order. For placement adoptions, it is the age at which the child was placed with the adoptive family. Age is calculated from date of birth, in completed years.

Arranging body

An arranging body is defined as an agency authorised under adoption legislation to make the decision about the placement of a child. Adoptions can be arranged by state and territory community services departments or by an authorised non-government agency. Arranging bodies fall into two categories:

Government

This may be a state or territory community services department (see page viii of this report) or another government authority.

Non-government agency

A non-government agency is an agency in Australia that is not owned or controlled by the Australian Government or by a state or territory government. This includes church organisations, registered charities, non-profit organisations, companies, and cooperative societies and associations.

Country of origin

Refers to the country of habitual residence. This will generally be the country of birth of a child.

Hague Convention (Intercountry Adoption)

The Hague Convention on Protection of Children and Cooperation in Respect of Intercountry Adoption establishes uniform standards and procedures for adoptions between countries. The Convention includes legally binding safeguards and a system of supervision, and establishes channels of communication between countries. The Convention came into effect in Australia on 1 December 1998. For intercountry adoptions, a 'Hague country' is a country that has ratified or acceded to the Convention, and a 'non-Hague country' is a country that has not ratified or acceded to the Convention.

Indigenous status

A person is defined as Indigenous if he or she is of Indigenous descent, identifies as an Indigenous person, and is accepted as such by the community with which he or she is associated.

'Known' child adoptions

'Known' child adoptions are adoptions of children who are Australian residents where the adoptive parents are seeking to adopt a particular child who is known to them. These types of adoptions are broken down into the following categories depending on the child's relationship to the adoptive parent(s):

Step-parent

A 'step-parent' is the spouse (married or de facto) of the child's natural parent or adoptive parent. Foster parents are not included in this category.

Other relative(s)

This category includes any other relative of the child, such as grandparent, sister, brother, aunt, uncle. For Indigenous children, 'other relative' includes those related through kinship arrangements.

Carer

This category includes foster parents or other non-relatives who have been caring for the child before the adoption.

Marital status of the adoptive parent(s)

Marital status of the adoptive parent(s) should be counted at the time of the adoption order using the following categories:

Married

This includes situations where there are two adoptive parents who are legally married to each other and living together at the time of the adoption order.

De facto

This includes situations where there are two adoptive parents who are not legally married, but who are living together in a de facto relationship.

Single

This includes situations where there is one adoptive parent who is not legally married or living in a de facto relationship.

Marital status of birth mother

Married

The birth mother is classified as married if she was legally married at the time of the birth. In situations where the adopted child's birth father was legally married to the child's birth mother but died before the birth, the birth mother is classified as 'married'.

Not married

The birth mother is classified as not married if she was not legally married to the birth father. This includes situations where the birth mother was living in a de facto relationship.

Placement adoptions

This category includes children who are legally available for adoption, but who generally have had no previous contact with the adoptive parents. This type of adoption is broken down into the following categories:

Local adoptions

'Local adoptions' are placement adoptions of Australian children, that is, children who are born in Australia or who are permanent residents of Australia before the adoption takes place.

Intercountry adoptions

Intercountry adoptions are placement adoptions of children from countries other than Australia. An intercountry adoption can be classified as a 'Hague adoption', if the country has ratified or acceded to the Hague Convention, or a 'non-Hague adoption', if the country has not ratified or acceded to the Hague Convention. A non-Hague adoption may also be known as a bilateral adoption.

Appendix 3: Provisions for 'open' adoptions

New South Wales

New South Wales practice recognises that a variety of relationships may exist between a child's adoptive and birth families. The child's adoption plan, which may include the regular exchange of information and/or contact, is usually presented to the court at the time an adoption order is sought. Increasingly, birth parents are participating in the choice of the adopting family for their child. The Department of Community Services or agency which arranged the adoption will help with mediating ongoing contact after the adoption order.

Victoria

The *Adoption Act 1984* provides that an adoption order can include conditions regarding information exchange and/or access between the parties. After signing the consent, birth parents are given the opportunity to express wishes concerning contact and information exchange, which are considered when placement decisions are made. At the time of signing the adoption consent, birth parents are asked if they wish to be actively involved in selecting an adoptive family. Birth parents are encouraged to consider profile information on approved adoption applicants who have been assessed as suitable for the child, and to indicate the couple with whom they would prefer the child to be placed. After placement, there may be direct contact between the parties, or an exchange of information. When the arrangements form part of the adoption order, there is a legally binding way to resolve any disputes that may arise.

Queensland

Under the provisions of the *Adoption of Children Act 1964*, identifying information remains confidential until an adopted person reaches 18 years of age.

It is possible for adoptive parents and members of a child's birth family to exchange correspondence via Adoption Services before a child turns 18 years of age, where both parties agree to the exchange of correspondence. Families participating in the exchange of correspondence have no direct contact with each other and only non-identifying information can be communicated.

Western Australia

Since the *Adoption Act 1994*, all adoptions are considered open. All parties to an adoption have access to information, which is either 'identifying' or 'non-identifying'. The level of information depends on firstly when the adoption took place and secondly whether someone has requested that the Department for Community Development block the release of identifying information. The 2003 amendments to the *Adoption Act 1994* means that no new information vetoes can be placed.

Adoption plans, which are a requirement for an adoption, specify if contact will occur between the parties to an adoption and what level this will take. The contact details can be renegotiated at a later stage through agreement and by approval of the Family Court of Western Australia.

South Australia

Since the commencement of the *Adoption Act 1988,* 'open' arrangements are possible between parties to the adoption. This can involve access to information or contact between the parties. The arrangements are not legally binding and are to be facilitated and mediated by the DFC.

Tasmania

In general, Tasmania promotes openness. 'Open' adoptions are arranged if it is the wish of the birth and adoptive parents.

Australian Capital Territory

Legislation allows for conditional orders (i.e. where contact frequency and other arrangements can be specified). Since the new legislation in 1993, all adoptions are regarded as 'open', that is, some form of contact or information exchange is encouraged. Conditional orders are now routinely recommended to the court.

Northern Territory

'Open' adoptions have been available since the *Adoption of Children Act* 1994 was introduced. It is an option for relinquishing parents.

Appendix 4: Appendix tables

	"	Known' adoptio				placemo	ent	Inter placeme	rcountry nt adop	-		Tota	ıl	
Age (years)	М	F	U	Р	М	F	Р	м	F	Р	М	F	U	Р
						Num	ber							
Under 1	_	_	_	_	44	20	64	85	67	152	129	87	_	216
1–4	1	1	_	2	5	2	7	56	138	194	62	141	_	203
5–9	6	13	_	19	_	1	1	10	14	24	16	28	_	44
10–14	8	11	_	19	_	_	_	_	_	_	8	11	_	19
15+	6	5	8	19	1	_	1	_	_	_	7	5	8	20
Total	21	30	8	59	50	23	73	151	219	370	222	272	8	502
						Per	cent							
Under 1	_	_	_	_	88	87	88	56	31	41	58	32	_	43
1–4	5	3	_	3	10	9	10	37	63	52	28	52	_	40
5–9	29	43	_	32	_	4	1	7	7	7	7	10	_	9
10–14	38	37	_	32	_	_	_	_	_	_	4	4	_	4
15+	29	17	100	32	2	_	1	_	_	_	3	2	100	4
Total	100	100	100	100	100	100	100	100	100	100	100	100	100	100

Table A4.1: Adoptions, by age, type of adoption and sex, 2003-04

Note: Data from New South Wales, Western Australia and Tasmania for 'known' child adoptions include persons aged 18 years or older (12 in total).

Table A4.2: Local placement adoptions, by type of arranging body, 2003-04

Arranging body	Number of local adoptions				
Government	48				
Non-government agency	25				
Total	73				

	Marri	ied	Not ma	rried		Total
Year	No.	%	No.	%	Unknown	
1987–88	65	11	503	89	10	578
1988–89	73	12	528	88	5	606
1989–90	80	15	461	85	6	547
1990–91	72	15	397	85	3	472
1991–92	67	16	348	84	3	418
1992–93	45	15	259	85	2	306
1993–94	53	17	259	83	2	314
1994–95	55	18	243	82	13	311
1995–96	17	11	138	89	62	217
1996–97	26	14	163	86	74	263
1997–98	20	15	116	85	42	178
1998–99	14	12	103	88	10	127
1999–00	10	13	70	87	26	106
2000–01	14	19	58	81	16	88
2001–02	7	7	87	93	13	107
2002–03	5	7	70	93	3	78
2003–04	6	8	65	92	2	73

Table A4.3: Local placement adoptions, by marital status of birth mother, 1987–88 to 2003–04

Source: AIHW 2003.

Table A4.4: Intercountry placement adoptions from Hague countries, by type of order under which the child entered Australia, 2003–04

Country of origin	Adoption order in country of origin	Guardianship order	Total
Colombia	7	_	7
India	_	10	10
Philippines	_	29	29
Sri Lanka	2	_	2
Total	9	39	48

	NSW	Vic	Qld	WA	SA	Tas	АСТ	NT	Total ^(a)
Number of inte	ercountry adopt	tions							
1998–99	57	59	36	20	45	12	11	4	244
1999–00	55	76	60	26	56	13	11	4	301
2000–01	85	60	40	20	44	14	18	8	289
2001–02	71	74	33	29	54	16	9	8	294
2002–03	61	59	29	24	68	15	15	7	278
2003–04	66	86	49	44	72	22	26	5	370
Proportion of t	otal intercount	ry adoption	S						
1998–99	23.4	24.2	14.8	8.2	18.4	4.9	4.5	1.6	100
1999–00	18.3	25.2	19.9	8.6	18.6	4.3	3.7	1.3	100
2000–01	29.4	20.8	13.8	6.9	15.2	4.8	6.2	2.8	100
2001–02	24.1	25.2	11.2	9.9	18.4	5.4	3.1	2.7	100
2002–03	21.9	21.2	10.4	8.6	24.5	5.4	5.4	2.5	100
2003–04	17.8	23.2	13.2	11.9	19.5	5.9	7.0	1.3	100
Population at 3	31 December ('	000)							
1998	6,373.6	4,661.7	3,472.9	1,836.1	1,493.6	471.9	310.5	191.3	18,811.6
1999	6,448.0	4,713.2	3,530.8	1,861.8	1,502.4	471.6	313.5	194.3	19,035.7
2000	6,527.4	4,770.0	3,592.4	1,887.7	1,508.0	471.4	316.8	196.3	19,270.0
2001	6,608.8	4,836.2	3,664.3	1,913.9	1,515.7	472.1	320.3	197.6	19,528.9
2002	6,671.4	4,902.9	3,750.5	1,940.5	1,524.1	474.4	322.7	197.4	19,784.0
2003	6,716.3	4,948.0	3,840.1	1,969.0	1,531.4	480.0	322.6	198.7	20,008.7
Proportion of t	otal population	at 31 Dece	mber						
1998	33.9	24.8	18.5	9.8	7.9	2.5	1.7	1.0	100
1999	33.9	24.8	18.5	9.8	7.9	2.5	1.6	1.0	100
2000	33.9	24.8	18.6	9.8	7.8	2.4	1.6	1.0	100
2001	33.8	24.8	18.8	9.8	7.8	2.4	1.6	1.0	100
2002	33.7	24.8	19.0	9.8	7.7	2.4	1.6	1.0	100
2003	33.6	24.7	19.2	9.8	7.7	2.4	1.6	1.0	100

Table A4.5: Proportion of intercountry placement adoptions by state and territory and the proportion of the total population by state and territory, 1998–99 to 2003–04

(a) Total population includes other territories comprising Jervis Bay Territory, Christmas Island and the Cocos Keeling Islands.

Sources: AIHW 2003; ABS various years.

Country of birth	1992 -93	1993 -94	1994 -95	1995 -96	1996 -97	1997 -98	1998 -99	1999 00	2000 01	2001 02	2002 03	2003 04	Total
						Numb	ber						
China	_	_	_	3	1	_	_	1	15	39	46	112	217
Colombia	26	22	16	40	23	14	11	17	15	9	7	7	207
Ethiopia		3	_	5	16	37	34	46	37	36	39	45	298
Fiji	_	_	_	13	_	18	12	5	3	5	_	1	57
India	20	22	29	20	35	28	30	37	40	40	33	29	363
South Korea	50	64	71	94	84	69	70	77	75	93	101	98	946
Philippines	17	14	22	22	27	19	10	29	18	12	18	29	237
Romania	_	_	3		5	5	17	36	22	2	1	_	91
Sri Lanka	38	33	18	14	_	3	5	3	4	2	2	2	124
Thailand	26	20	25	18	34	26	25	33	35	28	17	39	326
Other ^(a)	50	44	40	45	44	26	30	17	25	28	14	8	371
Total	227	222	224	274	269	245	244	301	289	294	278	370	3237
						Per ce	ent						
China	_	_	_	1	_	_		_	5	13	16	30	7
Colombia	11	10	7	15	9	6	5	6	5	3	3	2	6
Ethiopia	_	1	_	2	6	15	14	15	13	12	14	12	9
Fiji	_	_	_	5		7	5	2	1	2	_	<1	2
India	9	10	13	7	13	11	12	12	14	14	12	8	11
South Korea	22	29	32	34	31	28	29	26	26	32	36	26	29
Philippines	7	6	10	8	10	8	4	10	6	4	6	8	7
Romania	_	_	1	_	2	2	7	12	8	<1	<1	_	3
Sri Lanka	17	15	8	5	_	1	2	1	1	<1	1	<1	4
Thailand	11	9	11	7	13	11	10	11	12	10	6	11	10
Other ^(a)	22	20	18	16	16	11	12	6	9	10	5	2	12
Total	100	100	100	100	100	100	100	100	100	100	100	100	100

Table A4.6: Intercountry placement adoptions, by country of origin, 1992-93 to 2003-04

(a) Other includes Argentina, Bangladesh, Bolivia, Brazil, Cambodia, Canada, Chile, Costa Rica, Croatia, England, Germany, Ghana, Greece, Guatemala, Haiti, Honduras, Hong Kong, Italy, Japan, Lebanon, Macedonia, Malaysia, Malta, Mauritius, Morocco, Nepal, New Zealand, Pakistan, Papua New Guinea, Peru, Poland, Portugal, Samoa, Serbia, South Africa, Taiwan, Tonga, Turkey, Uganda, Uruguay, United States of America, Vanuatu and Yugoslavia.

Note: Before 1998–99, 'intercountry placement adoption' was referred to as 'adoptions of overseas-born children by non-relatives'.

Source: AIHW 2003.

Country of origin	State/territory Adoptions	Parent 12 months overseas	Total
Azerbaijian	2	_	2
Bangladesh	_	1	1
Bosnia Herzegovina	_	1	1
China, Peoples Republic of	111	1	112
Colombia	8	_	8
Croatia	_	1	1
Ethiopia	78	_	78
Fiji	1	1	2
Guatemala	1	_	1
Hong Kong SAR of the Peoples Republic of China	2	_	2
India	32	1	33
Israel	_	2	2
Kenya	2	_	2
Korea, Republic of	117	_	117
Malaysia	_	1	1
Papua New Guinea	_	3	3
Philippines	48	5	53
Romania	_	5	5
Singapore	_	3	3
Sri Lanka	2	_	2
Taiwan	11	_	11
Thailand	22	4	26
Tonga	_	3	3
Vanuatu	_	1	1
Zambia	_	1	1
Total	437	34	471

Notes

1. This table relates to visa subclass 102 that were issued during the financial year 2003–04. Not all children who are issued visas entered Australia during 2003–04.

2. Only the persons recorded by the Department of Immigration, Multicultural and Indigenous Affairs are included in this table.

Source: DIMIA, pers. comm., 27 July 2004.

	Age (years)									
Type of adoption	Under 25	25–29	30–34	35–39	40–44	45+	Unknown	Total		
Age of mother										
Local adoptions	_	4	17	30	17	4	1	73		
Intercountry										
Hague adoption	_	_	9	13	17	9	—	48		
Non-Hague adoption	_	7	44	95	105	71	_	322		
Total placement adoptions	_	11	70	138	139	84	1	443		
Age of father										
Local adoptions	_	1	11	32	23	5	1	73		
Intercountry										
Hague adoption	_	_	5	12	19	12	_	48		
Non-Hague adoption	_	4	34	84	106	84	_	312		
Total placement adoptions	_	5	50	128	148	101	1	433		

Table A4.8: Placement adoptions, by age of the adoptive parent(s), 2003-04

Note: Totals for the father do not add to total number adoptions (443) as 10 women were single.

Table A4.9: Placement adoptions, by number of sibling groups placed together, 2003–04

Type of adoption	Number of sibling adoptions
Local adoptions	1
Intercountry	
Hague adoption	3
Non-Hague adoption	9
Total sibling adoptions	13

Note: A total of 28 children were adopted as part of a sibling group.

Appendix 5: Countries party to the Hague Convention

Country	Date Convention came into effect	Country	Date Convention came into effect
Albania	1 January 2001	Latvia	1 December 2002
Andorra ^(a)	1 May 1997	Lithuania ^(a)	1 August 1998
Australia	1 December 1998	Luxembourg	1 November 2002
Austria	1 September 1999	Madagascar	1 September 2004
Azerbaijan ^(a)	1 October 2004	Mauritius ^(a)	1 January 1999
Belarus	1 November 2003	Mexico	1 May 1995
Bolivia	1 July 2002	Moldova, Republic of ^(a)	1 August 1998
Brazil	1 July 1999	Monaco ^(a)	1 October 1999
Bulgaria	1 September 2002	Mongolia ^(a)	1 August 2000
Burkina Faso	1 May 1996	Netherlands	1 October 1998
Burundi ^(a)	1 February 1999	New Zealand ^(a)	1 January 1999
Canada	1 April 1997	Norway	1 January 1998
Chile	1 November 1999	Panama	1 January 2000
Colombia	1 November 1998	Paraguay ^(a)	1 September 1998
Costa Rica	1 February 1996	Peru	1 January 1996
Cyprus	1 June 1995	Philippines	1 November 1996
Czech Republic	1 June 2000	Poland	1 October 1995
Denmark	1 November 1997	Portugal	1 July 2004
Ecuador	1 January 1996	Romania	1 May 1995
El Salvador	1 March 1999	Slovak Republic	1 October 2001
Estonia ^(a)	1 June 2002	Slovenia	1 May 2002
Finland	1 July 1997	South Africa ^(a)	1 December 2003
France	1 October 1998	Spain	1 November 1995
Georgia ^(a)	1 August 1999	Sri Lanka	1 May 1995
Germany	1 March 2002	Sweden	1 September 1997
Guatemala ^(a)	1 March 2003	Switzerland	1 January 2003
Guinea ^(a)	1 February 2004	Thailand	1 August 2004
celand ^(a)	1 May 2000	Turkey	1 September 2004
ndia	1 October 2003	United Kingdom	1 June 2003
Israel	1 June 1999	Uruguay	1 April 2004
Italy	1 May 2000	Venezuela	1 May 1997
		Total countries	62

(a) These countries have acceded to the Convention.

Notes

1. This information is correct as at 11 October 2004.

2. The following countries have signed, but are yet to ratify, the Convention: Belgium, China, Ireland, Russian Federation, United States of America and Hungary.

Source: Hague Conference on Private International Law website URL <www.hcch.net/e/status/adoshte.html>.

Appendix 6: Access to information and veto systems

New South Wales

Access to information

In New South Wales, the *Adoption Act 2000* enables an adopted person 18 years or older to have access to his or her original birth certificate and to information that will give knowledge of his or her origins. It also enables birth parents to have access to details of their child's adopted identity when that child reaches 18 years of age, and to information that will give birth parent(s) knowledge of the child's life after adoption, such as their health and welfare while the child is under the age of 18 years. With the permission of the adoptive parents identifying information may be released.

Adoptive parents receive non-identifying information about their child's family of origin when the child is under 18 years of age. With the permission of the birth parent, identifying information may be released.

Adult adopted persons, birth parents and adoptive parents are able to lodge a request for advanced notice of an application for identifying information about themselves. This will delay the release of the information for a period of 2 months to allow everyone time to prepare for its release.

Veto system

Contact veto provisions do not apply to adoptions made after 26 October 1990. Where an order of adoption was made prior to that date, birth parents and adult adopted persons are able to lodge a contact veto. On the lodgment of a contact veto it becomes an offence for the information recipient to try to make contact with the person who imposed the contact veto. Information about that person can be released if the applicant for the information gives a written undertaking not to use the information to seek contact.

Victoria

Access to information

In Victoria, an adopted person aged 18 years or older may apply for a copy of his or her original birth certificate and adoption records. An adopted person under the age of 18 years requires his or her adoptive parents' written agreement before information can be given, and the written consent of the birth parent(s) is required before identifying information can be given.

Birth parents and birth relatives may obtain non-identifying information from records about the adopted person. Identifying information can be given with the written consent of the adopted person if he or she is 18 years of age or over, or of the adoptive parents if the adopted person is under 18 years of age. Adult children of adopted persons have the same rights to information as the adopted person, providing the adopted person is first informed in writing or, where the adopted person is deceased, a copy of the death certificate is provided.

Adoptive parents may apply for information about the birth family's background. The written permission of the birth parent is required before identifying information may be released. Also, where the adopted person is 18 years of age or older, the adopted person must be notified in writing of the intention to release identifying information about the birth family.

Veto system

There is no veto system in Victoria. Instead, a register operates on which people can record their wishes in relation to giving or receiving information and making contact. Although adopted persons can make contact with birth relatives themselves, an authorised agency makes contact with adopted persons on behalf of birth parents and relatives or with birth parents on behalf of adoptive parents. The agency will ask the parties what their wishes are and mediate between them.

Queensland

Access to information

The *Adoption of Children Act* 1964 makes different provisions for the release of information depending on whether an adoption order was made before or after June 1991.

Under the provisions of the Act, birth parents who sign an adoption consent after June 1991 and persons who were adopted after June 1991 have an unqualified entitlement to receive identifying information about each other, once the adopted person reaches 18 years of age. Once an adopted person reaches 18 years of age, identifying information will be provided on request to the person who was adopted or to the birth parent or parents who signed an adoption consent in relation to the person who was adopted.

Under the provisions of the Act, identifying information can be provided to birth parents who signed an adoption consent before June 1991 and persons who were adopted before June 1991 if an objection to the disclosure of identifying information has not been lodged by one of the parties to the adoption.

In certain circumstances, eligible relatives of an adult who was adopted or of a birth parent who signed an adoption consent can obtain identifying information.

The adopted person and the birth parent who signed the adoption consent can lodge an objection to contact only or an objection to contact and the disclosure of identifying information for adoptions before June 1991.

Veto (objection) system

In Queensland, vetoes are referred to as objections. The *Adoption of Children Act* 1964 makes provision for birth parents who signed an adoption consent before June 1991 and persons who were adopted before June 1991 to lodge an objection to contact only or to lodge an objection to the release of identifying information and contact.

An objection to contact or an objection to contact and the disclosure of identifying information remains in force unless it is revoked by the person who lodged the objection.

The Act makes no provision for birth parents who sign or have signed an adoption consent after June 1991 and persons who were adopted after June 1991 to lodge an objection to contact or an objection to contact and the disclosure of identifying information.

Western Australia

Access to information

At the time of placement of a child, an adoption plan must be negotiated between the birth parents and adoptive parents to facilitate the sharing of information about the child. In Western Australia, birth parents, adoptive parents and adopted persons over 18 years of age may obtain non-identifying information about the adoption from departmental records. All parties to an adoption can have access to birth and court records if there is no information veto. Amendments to the *Adoption Act 1994* gazetted in 2003 prohibit the placement of any new information vetoes on adoptions since that date.

Veto system

In Western Australia, a 'message box system' operates which allows anonymous contact between the parties.

Under the *Adoption Act 1994*, where the adoption occurred before 1 January 1995 an adopted person aged 18 years or over, birth parents and adoptive parents can have access to birth records and adoption court records (i.e. identifying information) provided there is no information veto lodged by an adoption party (i.e. birth parents, adoptive parents or adopted persons over 18 years). Since the 2003 changes to the legislation, no new information vetoes are permitted to be lodged. From June 2005 parties affected by an existing information veto will gain access to identifying information.

Less restrictive access to identifying information applies for adopted people, adoptive parents and birth parents where the adoption occurred after 1 January 1995. The 2003 amendments to the *Adoption Act* 1994 have ensured that adoption is open and all parties will have access to identifying information.

As a result of the 2003 Amendments to the *Adoption Act* 1994 contact vetoes can no longer be lodged. The Adoption Plan, agreed to by parties to the adoption, can however include provisions for no contact between parties. Adoption plans are registered with the Family Court of Western Australia and can be changed by agreement.

South Australia

Access to information

In South Australia, adopted people aged 18 years or over can have access to information contained in their original birth certificate, as well as details (if known) such as occupation, date of birth, physical attributes and the personal interests of their natural parents. Adopted people are also entitled to know the names of any biological siblings who were adopted. Once the adopted person reaches 18 years of age, the birth parents can have access to the adoptive name of their relinquished child and the names of the adoptive parents. Adoptive parents can now apply for certain information under certain circumstances.

Veto system

Both adopted persons and birth parents can veto the release of identifying information, thus making contact more difficult, although a specific contact veto is not available. The veto provision is effective only for adoptions that occurred before the State's *Adoption Act 1988* came into force.

Adoptive parents are able to lodge a veto to restrict identifying information about themselves being released to the birth parents with a provision that this does not prevent the adopted person and the birth parent from making contact with each other. Certain information is also available to adoptive parents.

Tasmania

Access to information

In Tasmania, an adopted person aged 18 years or over may apply for access to his or her preadoption birth record and information from the adoption record. An adopted person aged less than 18 years may apply for this information with the written consent of his or her adoptive parents. Birth parents, birth relatives and lineal descendants of an adopted person may apply for non-identifying information at any time or for identifying information when the adopted person is aged 18 years or over. Adoptive parents may apply for non-identifying information at any time but may receive information which includes the name of a birth parent only with the written permission of the birth parent concerned.

All applicants who are resident in Tasmania must attend an interview with an approved counsellor before receiving information.

Veto system

The right to information is unqualified, but a contact veto may be registered. Any adopted person, birth parent, birth relative, lineal descendant of an adopted person or adoptive parent may register a contact veto. Where a veto has been registered, identifying information is released only after an undertaking not to attempt any form of contact has been signed. An attempt to make contact where a veto is in force is an offence. A contact veto may be lifted at any time by the person who lodged it.

Australian Capital Territory

Access to information

Under the Australian Capital Territory's *Adoption Act 1993*, an adopted person aged 18 years or more, birth parents, adoptive parents and birth relatives may apply for identifying information in relation to the adoption. Identifying information consists of a copy of, or extract from, an entry in a register of births relating to the adopted child, or information from which a birth parent, birth relative or adopted child may be identified (excluding the address of a place of residence).

Before the *Adoption Act 1993*, no provision for adoption information existed. However, as the Act is retrospective, information is now available for adoptions that occurred under the old Act.

Veto system

Under the Australian Capital Territory's *Adoption Act 1993*, only contact vetoes may be registered. The veto has to refer to a specified person or a specified class of persons.

The Act provides for an unqualified right to information, but also gives the adopted person aged over 17 years 6 months, an adoptive parent, birth parent, adult birth relatives, adoptive relatives and adult children or other descendants of the adopted person the right to lodge a contact veto. On the lodgment of such a veto, it becomes an offence for the information recipient to try to make contact with the person who imposed the contact veto.

Where information is requested and a contact veto is in force, no information is given unless the person requesting information has attended a counselling service and has signed a declaration that he or she will not attempt contact in any form.

The Act also makes provision for greater accountability in obtaining consents to adoptions, augments the rights of the birth parents and promotes a more open system of adoption.

Northern Territory

Access to information

In the Northern Territory, legislation before the *Adoption of Children Act* 1994 did not provide for the release of information to any parties to an adoption. Since the introduction of the new Act there is provision for a more open process, with identifying information being available unless a veto has been lodged. Indigenous child care agencies are authorised to counsel for the purpose of supplying identifying information.

Veto system

A 3-year, renewable veto may be lodged by the adopted person or birth parents with respect to adoptions finalised before 1994. There is no veto provision with respect to adoptions finalised under the new Act.

References

ABS (Australian Bureau of Statistics) various years. Australian demographic statistics. ABS cat. no. 3101.0. Canberra: ABS.

AIHW (Australian Institute of Health and Welfare) 2003. Adoptions Australia 2002–03. Child Welfare Series no. 33. AIHW cat. no. CWS 21. Canberra: Australian Institute of Health and Welfare.

AIHW: Bentley R & Broadbent A 1997. Adoptions Australia 1995–96. Child Welfare Series no. 19. AIHW cat. no. CWS 3. Canberra: Australian Institute of Health and Welfare.

Boss P 1992. Adoption Australia: a comparative study of Australian adoption legislation and policy. Notting Hill: National Children's Bureau of Australia.

Lock JA 1997. The Aboriginal child placement principle: research project no. 7. Sydney: New South Wales Law Reform Commission.

Stonehouse B 1992. Adoption law in Australia. Australian Family Briefings no. 1. Melbourne: Australian Institute of Family Studies.

Tasmania DCHS (Department of Community and Health Services) 1994. Changing a child's surname: choices for step-parents. Hobart: Tasmania DCHS.

Williams D 1998. New era in intercountry adoption. News release, Attorney-General, 30 November 1998.