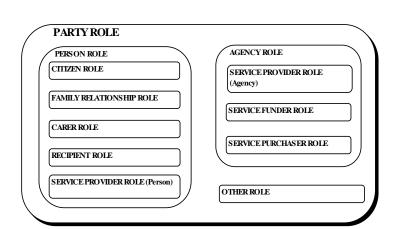



## Party characteristics PERSON CHARACTERISTIC PARTY GROUP CHARACTERISTIC DEMOGRAPHIC CHARACTERISTIC FAMILY CHARACTERISTIC SOCIO-CULTURAL CHARACTERISTIC FAMILY INCOME CHARACTERISTIC OTHER FAMILY CHARACTERISTIC EDUCATIONAL CHARACTERISTIC LABOUR CHARACTERISTIC HOUSEHOLD CHARACTERISTIC HOUSEHOLD INCOME ACCOMMODATION / LIVING CHARACTERISTIC CHARACTERISTIC OTHER HOUSEHOLD CHARACTERISTIC INCOME CHARACTERISTIC LEGAL CHARACTERISTIC AGENCY CHARACTERISTIC IMPAIRMENT CHARACTERISTIC DISABILITY CHARACTERISTIC STATE OF WELLBEING FUNCTIONAL CHARACTERISTIC PERSON VIEW OTHER PERSON CHARACTERISTIC



## National Community Services Information Model Version 1.0

Prepared by the National Information Development Unit Australian Institute of Health and Welfare GPO Box 570, Canberra ACT Australia 2601

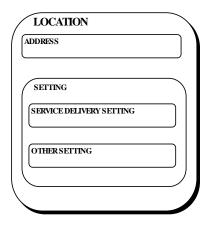
Phone: (02) 6244 1000 Fax: (02) 6244 1255



HEALTH AND WELFARE

PROGRAM

OUTCOME



E	NVIRONMENT
то	OLS AND EQUIPMENT
PE	RSONAL SUPPORT
so	CIAL AND CULTURAL ENVIRONMENT
	ONOMIC AND POLITICAL VIRONMENT
	MAN-MADE PHYSICAL VIRONMENT
NA	TURAL ENVIRONMENT

/ Enabling factors	
- Limoung juntois	
P1 R	
RESOURCE	
# KESUUKCE	
·	1
KNOWLEDGE FACTOR	
HIMOWEEDGE FACTOR	
	J
112	
(	1
AVAILABILITY FACTOR	
AVAILABILITITACION	
ACCESSIBILITY FACTOR	
HACCESSIBILITY FACTOR	
ACCESSIBILITITACION	

SERVICE

FEESTRUCTURE

ACTIVITY