

Better information and statistics for better health and wellbeing

## AIHW CHILD WELFARE SERIES Number 50

# Adoptions Australia 2009–10

December 2010

Australian Institute of Health and Welfare Canberra

Cat. no. CWS 38

## The Australian Institute of Health and Welfare is Australia's national health and welfare statistics and information agency. The Institute's mission is better information and statistics for better health and wellbeing.

#### © Australian Institute of Health and Welfare 2010

This work is copyright. Apart from any use as permitted under the *Copyright Act 1968*, no part may be reproduced without prior written permission from the Australian Institute of Health and Welfare. Requests and enquiries concerning reproduction and rights should be directed to the Head of the Communications, Media and Marketing Unit, Australian Institute of Health and Welfare, GPO Box 570, Canberra ACT 2601.

This publication is part of the Australian Institute of Health and Welfare's Child welfare series. A complete list of the Institute's publications is available from the Institute's website <www.aihw.gov.au>.

ISSN 1320-081X ISBN 978-1-74249-093-9

#### Suggested citation

Australian Institute of Health and Welfare 2010. Adoptions Australia 2009–10. Child welfare series no. 50. Cat. no. CWS 38. CWS. Canberra: AIHW.

#### Australian Institute of Health and Welfare

**Board Chair** 

Hon. Peter Collins, AM, QC

Director

David Kalisch

Any enquiries about or comments on this publication should be directed to:

Tim Beard

Australian Institute of Health and Welfare

GPO Box 570

Canberra ACT 2601

Phone: (02) 6244 1270

Email: tim.beard@aihw.gov.au

Published by the Australian Institute of Health and Welfare Printed by Union Offset Printers

Please note that there is the potential for minor revisions of data in this report. Please check the online version at <www.aihw.gov.au> for any amendments.

## **Contents**

Ac	knowledgments	iv
Ab	obreviations	v
Sy	mbols	v
Su	mmary	vi
1	Introduction	1
	1.1 Categories of adoption	1
	1.2 Adoption legislation and processes	2
	1.3 Post adoption adjustment and support	8
	1.4 Special needs children	10
	1.5 Report structure	11
2	Adoptions in Australia	12
	2.1 Adoptions in 2009–10	12
	2.2 Trends	14
3	Detailed information	19
	3.1 Intercountry adoptions	19
	3.2 Local adoptions	25
	3.3 'Known' child adoptions	29
	3.4 Adoption of Aboriginal and Torres Strait Islander children	31
	3.5 Permanent care orders (Victoria only)	32
	3.6 Access to information	33
4	Discussion of key findings	39
Αp	ppendix A Statistical tables	43
Αp	ppendix B Legislation	59
	B.1 Summary of legislation	59
	B.2 Provisions for 'open' adoptions	68
	B.3 Access to information and veto systems	70
Αp	ppendix C Countries party to the Hague Convention	76
Gl	ossary	78
	ferences	
	st of tables	
	st of figures	

## **Acknowledgments**

Many people have contributed to this and previous issues of the Australian Institute of Health and Welfare's Adoptions Australia series. This edition was prepared by Liz Berryman and Sam Chambers.

Thanks are extended to the following state and territory departments for providing the data and input for this report, and to the Australian Government Attorney-General's Department for comments on previous drafts.

#### **New South Wales**

Adoption and Permanent Care Services Community Services

NSW Department of Human Services

Locked Bag 4028 Ashfield NSW 2131 Phone: (02) 9716 3000

#### Victoria

Child Protection, Placement and Family

Department of Human Services

**GPO Box 4057** Melbourne Vic 3001 Phone: (03) 9096 7366

#### Queensland

Adoption Services Queensland Department of Communities

GPO Box 806 Brisbane Qld 4001 Phone: (07) 3224 7415

#### Western Australia

Family Information and Adoption Services

Department for Child Protection

PO Box 641 Belmont WA 6984 Phone: 1800 182 178

#### **Australian Central Authority**

Australian Government Attorney-General's Department

Marriage and Intercountry Adoption Branch

3-5 National Circuit Barton ACT 2600 Phone: (02) 6141 3217

#### South Australia

Adoption, Family Information and Post Care

Service

Department for Families and Communities

GPO Box 292 Adelaide SA 5001 Phone: (08) 8207 0060

#### Tasmania

Adoptions and Out of Home Care Standards Department of Health and Human Services

GPO Box 538 Hobart Tas 7001 Phone: (03) 6222 7373

#### **Australian Capital Territory**

Office for Children, Youth and Family Support

GPO Box 158

Canberra City ACT 2601 Phone: (02) 6207 1335

#### **Northern Territory**

Adoption and Family Information Unit Northern Territory Families and Children

PO Box 40596 Casuarina NT 0811 Phone: (08) 8922 7077

This publication was produced with financial assistance from the community services departments in each state and territory.

## **Abbreviations**

AIHW Australian Institute of Health and Welfare

ABS Australian Bureau of Statistics
ACA Australian Central Authority

AGD Australian Government Attorney-General's Department

DOC Queensland Department of Communities

DCHS Tasmanian Department of Community and Health Services
DFC South Australian Department for Families and Communities

DHS Victorian Department of Human Services

DHHS Tasmanian Department of Health and Human Services

DIAC Department of Immigration and Citizenship

FAO Australian Government Family Assistance Office

OCYFS ACT Office for Children, Youth and Family Support

ACT Australian Capital Territory

NSW New South Wales
NT Northern Territory

Qld Queensland

SA South Australia

Tas Tasmania Vic Victoria

WA Western Australia

## **Symbols**

nil or rounded to zero

.. not applicable

n.a. not available

n.p. not publishable

## **Summary**

#### **Background**

This report presents the latest data on adoptions by Australian families of Australian children and children from overseas. Adoption is one of a range of options used to provide care for children who cannot live with their birth families. The report also highlights important national trends in adoptions over the last few decades.

Data for this report were obtained from the Australian Institute of Health and Welfare (AIHW) Adoptions Australia data collection. This data collection is a record of all finalised adoptions in Australia since 1990–91, collected from each state and territory department responsible for adoption.

#### **Main findings**

Since the early 1970s, there has been a 21-fold decrease in the number of adoptions in Australia – from 8,542 in 1972–73 to 412 adoptions in 2009–10. However, the total number of adoptions has remained relatively stable since the late-1990s, at around 400 to 600 children per year.

The overall decline in adoptions can be attributed to a fall in the number of Australian children adopted (including local and 'known' child adoptions). In contrast, intercountry adoptions have increased overall in the last 25 years, and have emerged as the dominant category of adoptions — representing 54% of all adoptions in 2009–10, compared with 10% in 1984–85.

#### In 2009-10:

- There were 412 adoptions in Australia (1.9 per 100,000 population) the lowest number of adoptions recorded since reporting commenced, and a 7% decline from the previous year. Of these, 54% were intercountry, 15% were local and 31% were 'known' child adoptions (see Glossary for definitions).
- The majority of intercountry adoptees came from the Asian region (82%). The three most common countries of origin in Asia were the Philippines (22%), China (14%) and South Korea (14%). Ethiopia was the most common country of origin outside the Asian region (15%).
- Overall, 65% of adopted children were aged under 5 years. In local and intercountry adoptions, nearly all children were under 5 years (100% and 86%, respectively).
- Of the children in local and intercountry adoptions, 39% and 63% respectively had adoptive parents aged 40 years and over. The majority of local and intercountry adoptees were adopted into families with no other children (75% and 58%, respectively).
- Nine in ten (92%) local adoptions could be considered 'open' that is, all parties were open to freely discussing the adoption within their families, and were happy to allow contact to occur between families. The remaining 8% were adoptions where birth parents had requested no contact or information between them and the adopting family.
- Three Aboriginal and Torres Strait Islander children were adopted in 2009–10, with a total of 63 Indigenous children being adopted over the last 15 years.
- Two-thirds (67%) of 'known' child adoptions were of children were aged 10 years and over.
- For 'known' child adoptions, 57% of adoptions were by step-parents and a further 41% were by carers.

## 1 Introduction

Adoption is one of a range of options used to provide care for children who cannot live with their birth families. Adoption is the legal process where legal rights and responsibilities are transferred from birth parents to adoptive parents. When an adoption order is granted, the legal relationship between the child and the biological parents is severed. The legal rights of the adopted child are the same as they would be if the child had been born to the adoptive parents. The legal rights that exist from birth with regard to the birth parents (inheritance and name, for instance) are removed. A new birth certificate is issued to the child bearing the name(s) of the adoptive parent(s) as the legal parent(s), and the new name of the child, if a change has occurred.

Access by the birth parents or other relatives to the adopted child (referred to in this report as an 'open' adoption) is facilitated in most states and territories. The degree to which this process occurs varies across the jurisdictions (see Appendix B.2).

The data included in this report were collected from the state and territory departments responsible for adoption, and collated and analysed by the Child and Youth Welfare Unit of the AIHW. The data were extracted from the administrative systems of the state and territory departments according to definitions and counting rules agreed to by those departments and the AIHW. Definitions of terms used in the data collection are provided in the Glossary. Small amounts of additional data were also provided by the Australian Government Department of Immigration and Citizenship (DIAC).

## 1.1 Categories of adoption

The categories of adoption used in this publication are:

- **Intercountry adoptions** adoptions of children from countries other than Australia who are legally able to be placed for adoption, but who generally have had no previous contact or relationship with the adoptive parents.
- Local adoptions adoptions of children who were born in Australia or who were
  permanent residents of Australia before the adoption, who are legally able to be placed
  for adoption, but who generally have had no previous contact or relationship with the
  adoptive parents.
- **'Known' child adoptions** adoptions of children who are Australian residents, who have a pre-existing relationship with the adoptive parent(s) and who are generally not able to be adopted by anyone other than the adoptive parent(s). 'Known' child adoptions include adoptions by step-parents, other relatives and carers (see Glossary for definitions). Intercountry 'known' child adoptions are not included in this publication.

From the 1998–99 report, the categories of adoption used in the *Adoptions Australia* publications differ from those used in previous publications. The categories were changed to better reflect the types of adoptions that occur, and to bring the terminology more in line with that used by state and territory departments responsible for adoption. Refer to the *Adoptions Australia* 2008–09 report for further details (AIHW 2010).

## 1.2 Adoption legislation and processes

A child is legally available for adoption if all the necessary consents to the child's adoption have been obtained or dispensed with. Dispensation refers to the legal process whereby a court declares that the consent of a parent is not required for an adoption order to be granted. People wishing to adopt a child must satisfy the government department or agency concerned that they will be suitable parents. Factors that may be considered in the assessment of the suitability of potential parents include their parenting capacity, age, health, reasons for wanting to adopt, marital status and the stability of their relationship. There are some variations between jurisdictions regarding eligibility requirements to adopt a child—these are outlined in Appendix B.1.

#### Intercountry adoptions

#### Legislation and responsibilities

The adoption process for intercountry children is strictly controlled:

- by each state and territory under the relevant state-level adoption legislation
- by the Australian Government under the
  - Australian Citizenship Act 2007
  - Immigration (Guardianship of Children) Act 1946
  - Family Law Act 1975
  - Family Law (Hague Convention on Intercountry Adoption) Regulations 1998
  - Family Law (Bilateral Arrangements Intercountry Adoption) Regulations 1998
  - Migration Act 1958
  - Migration Regulations 1994
- in accordance with the principles of the Hague Convention on Protection of Children and Co-operation in respect of Intercountry Adoption and the United Nations Convention on the Rights of the Child.

In December 1998, the Hague Convention came into force in Australia. The Convention establishes uniform standards and procedures between countries, including legally binding standards and safeguards, a system of supervision to ensure that these are observed, and channels of communication between authorities in countries of origin and countries of destination for children being adopted (AGD 2010a).

The Hague Convention protects children and their families against the risks of illegal, irregular, premature or ill-prepared adoptions overseas. It does this by establishing principles for countries to follow that focus on the need for intercountry adoptions to occur only where it is in the best interests of the child. The Hague Convention also focuses on the need for countries to work to prevent the abduction, sale or trafficking of children. A list of countries currently party to the Hague Convention can be found in Appendix C.

The Australian Government Attorney-General's Department (AGD)—the Australian Central Authority (ACA) for the Hague Convention in Australia—is responsible for ensuring that Australia fulfils its obligations under the Convention. In accordance with its responsibilities for intercountry adoption, each state and territory has established a Central Authority under the Convention.

The AGD has primary responsibility for the management and establishment of Australia's intercountry adoption arrangements. The AGD works closely with state and territory governments to ensure that existing programs are effectively and efficiently maintained, and that opportunities for new programs are identified and explored in a timely and efficient manner. The state and territory governments are responsible for processing adoption applications and assessing and approving prospective adoptive parents. Although each state and territory has its own legislation relating to intercountry adoption, the general process is similar across the jurisdictions (Figure 1.1). The AGD and the states and territories work cooperatively to ensure that all adoption programs within Australia meet the standards of the Hague Convention regardless of whether country partners are signatories to the Convention.

#### Australia's intercountry adoption programs

Australia currently has intercountry adoption programs with 14 countries. These include: Bolivia, Chile, China, Colombia, Ethiopia, Fiji, Hong Kong, India, Lithuania, the Philippines, South Korea, Sri Lanka, Taiwan and Thailand. The AGD has recently investigated the possibility of establishing intercountry adoption programs in an additional 36 countries. Preliminary assessments of these countries have indicated that 22 countries have existing conditions that are barriers to establishing a program (AGD 2010b).

Australia has bilateral agreements with countries that are not party to the Hague Convention. With the exception of China, these bilateral arrangements existed before Australia's ratifications of the Convention. Australia signed a bilateral agreement with China in December 1999. These existing bilateral arrangements remain in place with the understanding that they will be reviewed on a regular basis, to ensure that they comply with the principles of the Convention.

The most recent review, in 2004, recommended that the bilateral arrangements with China, Fiji, Hong Kong, South Korea and Taiwan continue. This decision was endorsed by the Community and Disability Services Ministers' Conference in July 2005. Subsequent to this review, China ratified the Hague Convention in January 2006. The Community and Disability Services Ministers' Advisory Council has since agreed for further program reviews to be undertaken in accordance with the Intercountry Adoption Strategic Plan 2009.

Individuals may request to adopt children from countries with which Australia does not have an existing intercountry adoption program. These adoptions, referred to as 'ad hoc requests', are considered on a case-by-case basis. The relevant state or territory must have accepted an ad hoc request before prospective adoptive parents are entitled to make a formal application for adoption and be assessed to determine their suitability to adopt. To protect the interests of adoptive children and prospective adoptive parents, ad hoc requests will not be accepted unless particular criteria are met and exceptional circumstances are demonstrated (AGD 2009a). If the ad hoc request is accepted, applicants will be subject to the normal intercountry adoption process (and waiting times) applicable in their relevant state or territory.

Private adoption arrangements are illegal in most states and territories and are not supported by state and territory authorities. Adoptions to Australia must either be approved by a state or territory authority or meet requirements for expatriate adoption (AGD 2009b). Refer to the 'Other intercountry adoptions' section in Chapter 3 for additional information.

#### **Process**

The process for intercountry adoptions is outlined in Figure 1.1.

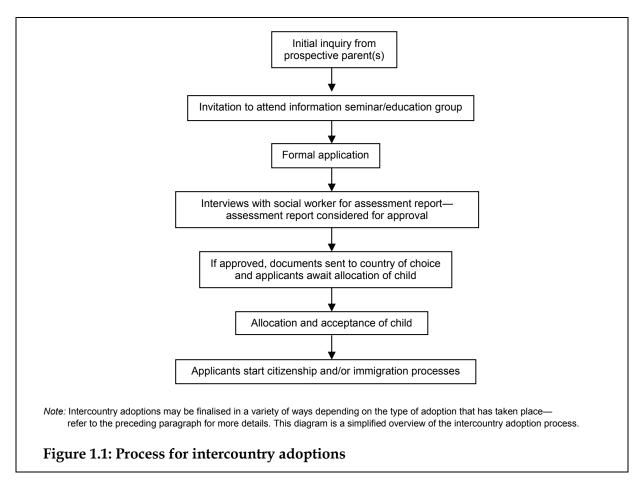
Countries of origin set eligibility requirements for adoptive parents. These include, but are not limited to: age of parents, marital status, family restrictions, fees and family origin. Details on the 'open' programs—that is, programs that are currently accepting applications—for each country are available from the AGD website (AGD 2010b).

Waiting periods for applications between approval and allocation are influenced by a number of factors, including the number and characteristics of children in need of a family overseas, the number of applications received and the resources of the overseas authority — factors that are outside the control of Australian authorities (AGD 2010b). Further, a number of overseas countries, in accordance with the Hague Convention, are trying to enable their children to remain within their country and this has reduced the need for intercountry adoption placements.

In addition, the decision to suspend an intercountry adoption program by a country of origin or a receiving country is likely to affect waiting periods. A program may be suspended for a number of reasons, including concerns about how the program is being operated, suspicions of child trafficking, and possible non-compliance with the Hague Convention. The suspension of a program can be either temporary or indefinite (AGD 2009a).

The length of waiting times for intercountry adoption varies from country to country and is generally increasing (AGD 2010c). For a number of countries, families can now wait up to 3 to 5 years from the time their application is accepted by the overseas country to when they receive an allocation of a child.

An intercountry adoption may be finalised in a variety of ways. A full adoption order can be made in the child's country of origin – this adoption order is automatically recognised in Australia if the country has issued an adoption compliance certificate and is either a Hague signatory or has a bilateral agreement with Australia and is a prescribed overseas jurisdiction (see Glossary for definitions) (Figure 1.1). Alternatively, some children enter Australia under the care of a prospective adoptive parent intending to adopt once the period of post-placement supervision has passed. In this case, the federal Minister for Immigration and Citizenship acquires guardianship of the child when the child arrives in Australia. This guardianship is delegated to the relevant state or territory minister or departmental officers. The Minister's delegated guardianship remains valid until the child turns 18 years of age or becomes a citizen.



#### Inquiry into overseas adoptions

In November 2005, a report was released on the inquiry into the adoption of children from overseas by the House of Representatives Standing Committee on Family and Human Services (HRSCFHS 2005). The report included 27 recommendations designed to improve the system of intercountry adoption in Australia. The Australian Government has already implemented many of these recommendations, including:

- the creation of the Intercountry Adoption Branch of the Attorney-General's Department to manage Australia's overseas adoption programs
- the establishment of the National Intercountry Adoption Advisory Group (formerly National Peak Overseas Adoption Support Group)
- the passing of the *Australian Citizenship Act* 2007, which provides another option for children whose adoption has been finalised under full and permanent Hague Convention arrangements to obtain Australian citizenship
- the establishment of cross-jurisdictional working groups to investigate important intercountry adoption issues including, but not limited to, the harmonisation of laws, fees and assessment practices and the investigation of alternative models of service delivery.

The Australian Government is working to implement all of the remaining accepted recommendations, most of which are ongoing, to ensure the best outcomes for children in need of intercountry adoption and for Australian families (AGD 2009c).

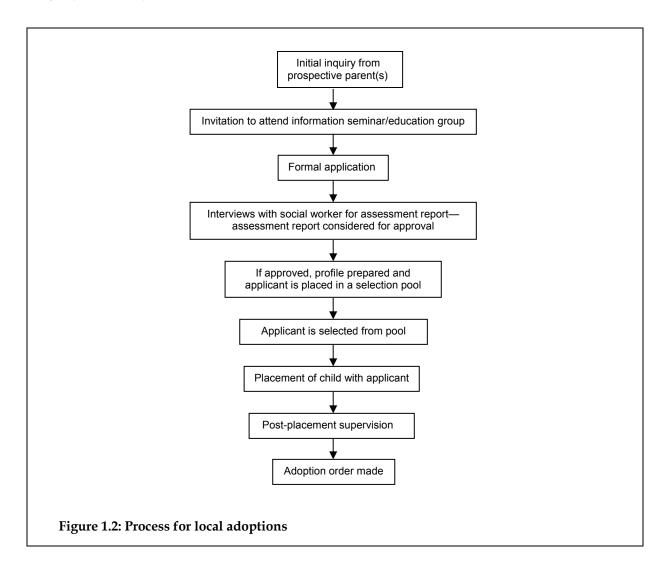
#### **Local adoptions**

#### Legislation and responsibilities

For local adoptions, the guardianship of a child for whom a general consent for adoption has been signed generally resides with the state or territory department responsible for adoption. For some approved non-government adoption agencies, the guardianship resides with the principal officer of the agency. The guardianship of a child remains in force until the adoption order is made, the consent for adoption is revoked or some other specified event occurs, such as when a suitable and willing relative is able to care for the child.

#### **Process**

Figure 1.2 provides an overview of the process involved in the placement of local children with prospective adoptive parent(s), although the precise order of the steps may vary slightly between jurisdictions.



#### 'Known' child adoptions

#### Legislation and responsibilities

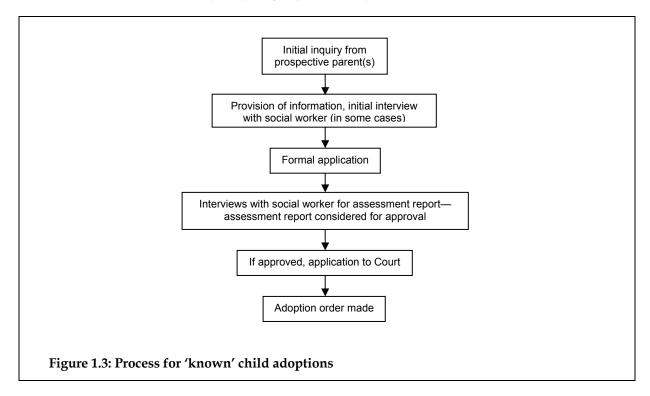
'Known' child adoptions are administered by the department responsible for adoption in each state and territory.

The majority of 'known' child adoptions are by step-parents wishing to incorporate children into the new family (see Table 3.10). The aim of step-parent adoption is to provide the child with a clear legal position and status within the new family arrangement (DCHS 1994). Adoption by relatives other than step-parents is less common. This is because most states and territories have policies that promote the use of parental responsibility orders rather than adoption (for example, the use of permanent care and guardianship/custody orders). Adoptions by relatives are generally discouraged owing to the confusion and distortion that may occur to biological relationships. For example, if a child were adopted by their grandmother, then the birth parent would legally become the child's sibling (DoCS 2007).

In Western Australia, adoptions by relatives other than step-parents are no longer permitted under the 2003 amendments made to the *Adoption Act 1994*, and adoptions by carers can occur only when the child has been in their care for at least 3 years. In all other states and territories, legislative provisions allow for adoptions by carers, or relatives other than step-parents, only in exceptional circumstances—that is, when a guardianship or custody order would not adequately provide for the welfare of the child (Appendix B.1).

#### **Process**

Each state and territory has its own process for the adoption of 'known' children by prospective parent(s). Figure 1.3 provides a broad outline of this process, although the precise order of the steps may vary slightly between jurisdictions.



## 1.3 Post adoption adjustment and support

#### Adjustment following adoption

A child's adjustment to adoption can be affected by a number of factors including characteristics of the child, experiences before the adoption and characteristics of the adoptive family. Although most adoptees adjust well to their new environment, a significant minority do not (Greene et al. 2007; Haaguard 1998; Juffer & van IJzendoorn 2005; Palacios & Brodzinsky 2010). Children with special needs, including older children and those who have experienced deprivation or trauma prior to adoption, are thought to be particularly vulnerable to experiencing adjustment problems (Spark et al. 2008). For many intercountry adoptees, there are additional factors that pose potential barriers to permanent placement and that might affect the child's ability to adjust post-adoption. For example, most intercountry adoptees will face language and cultural differences and be older than local adoptees (Spark et al. 2008).

Adopted children, especially those from overseas, are likely to have been institutionalised for a portion of their lives (Sparks et al. 2008). For both local and intercountry adoptions, the quality of institutional care and the length of time spent in this kind of care can affect a child's adjustment after adoption and the likelihood that they will experience developmental delays (van IJzendoorn & Juffer 2006; Spark et al. 2008). Children who are adopted from overseas are likely to have received only a basic level of care during their stay in an institution (HRSCFHS 2005; Roberson 2006; Spark et al. 2008). As a result, these children are at increased risk of health problems such as infectious diseases, toxic exposures, nutritional deficiencies, growth and developmental delays, and emotional disorders. These children may also show delays in nonverbal social communication, developmental behaviours and adaptive behaviours (Meese 2005; Finn 2006).

As a child's age at adoption is often directly related to the length of time spent in institutional care, older children are more likely to experience developmental delays than younger children (Palacios & Brodzinsky 2010; Spark et al. 2008). Children adopted after 12 months of age, particularly intercountry adoptees, have been found to experience delays in some areas of development but not in others (van IJzendoorn & Juffer 2006). Regardless of age at adoption, adopted children are likely to quickly catch-up with their non-adopted peers in areas of weight, height, intelligence quotient (IQ) and self-esteem (van IJzendoorn & Juffer 2006). However, academic achievement and the formation of a secure attachment with the adopting family are likely to be poorer in older adoptees. The prevalence of behavioural problems is also likely to be moderately higher for children adopted after 12 months of age (van IJzendoorn & Juffer 2006).

In both local and intercountry adoptions, the quality of relationships in the adoptive family can have an impact on an adopted child's ability to adjust. As with all families, personal, marital or family instability have been found to correlate with disturbance among adopted children. Findings are mixed regarding the effect of the composition of the sibling environment (number, age and relationship of child to parent) on the adjustment of the adoptive child (Howe 1998). Brodzinsky (2006) found that the openness of adopters to help the adopted child explore questions they may have about their life before adoption can be beneficial for the child's adjustment.

Adoptive parents may experience a range of emotions in the post-adoptive period including joy, depression, anxiety and negative or ambivalent feelings. Parents may also suffer from

stress or emotional problems if their adopted child displays difficult or challenging behaviours or has unexpected medical problems (Miller 2005). In contrast, parents who adopt children with developmental or physical disabilities or chronic medical conditions and are fully informed about their child's condition are able to more realistically anticipate problems and have been found to have more positive adjustment outcomes (Bornstein 2002).

#### **Placement disruptions**

Although most domestic and intercountry adoptions are successful, a minority of adoptions end in disruption or dissolution. The term disruption is used to describe an adoption process that ends after the child is placed in an adoptive home and before the adoption is legally finalised, resulting in the child's return to (or entry into) foster care or placement with new adoptive parents. Dissolution is used to describe an adoption that ends after it is legally finalised, resulting in the child's return to (or entry into) foster care or placement with new adoptive parents. Incidences of adoption dissolution are difficult to measure because adoptees are considered part of the general populace after the adoption is legally finalised and their outcomes are no longer separately tracked by adoption agencies.

There is a paucity of current information on the rate of adoption disruption in Australia. International studies have reported a wide range of disruption rates, from 0.74 to 53%, (Rosenwald 2003). However, findings of high rates of disruption are based on studies that look at particular populations of adoptees, such as children over the age of 12 years at the time of adoption, and are not representative of overall disruption rates. Research from the United States suggests that incidence of disruption can reach 10-16% for children adopted over the age of 3 years (Barth & Millar 2000). Research into intercountry adoption disruptions in Western Australia estimates that there were 12 disruptions (4 boys and 8 girls) between 1973 and 2003 — an overall disruption rate of 1.9% or 1 in 50 (Rosenwald 2003). These studies of disruption indicate that the likelihood of disruption increases with the child's age at the time of adoption.

Disruptions are more common in adoptions involving special needs children (Spark et al. 2008). Research shows the children most at risk of unsuccessful outcomes include: children adopted at an older age; children with a history of physical abuse, deprivation and neglect; children with a history of sexual abuse; and children with emotional and behavioural problems (DFC 2010; Roberson 2006). In addition, adoptions of boys are also more likely to end in disruption than adoptions of girls (Roberson 2006). In both domestic and intercountry adoptions, attachment issues are considered a key contributor to the disruption of an adoption. If a sense of attachment and/or an improvement in the child's behaviour is not detected by parents within 12 to 15 months, there is an increased risk of the adoption process ending (Clark et al. 2006).

Where placement difficulties are experienced, the agency with primary responsibility for adoptions within a jurisdiction may refer the family to appropriate support services. These post-adoption services are considered essential to avoiding the disruption of an adoption (Barth & Miller 2000).

#### Post-adoption support

Evidence suggests that good outcomes in adoptions, especially intercountry and special needs adoptions, are associated with access to services and support for both the adopted child and the adoptive family. Pre-adoption preparation and ongoing support programs

have been identified as important factors that contribute to successful outcomes. Emotional support provided to adoptive parents by family and friends is also important for the success of an adoption (Spark et al. 2008).

There are a range of post-adoption services available to adoptive families, including those provided by state and territory authorities and non-government agencies. The services offered may either be region specific (for example, Asia or Africa) or be more general (for example, aimed at all families who have adopted children from overseas).

## 1.4 Special needs children

Beyond mental or physical disabilities, behavioural problems, and/or emotional disorders, in the context of adoption, the term special needs is frequently applied to a broad range of conditions that are deemed to pose potential barriers to permanent placement and/or affect the outcome of an adoption (Tan et al. 2007). These may include children who:

- have experienced abuse or neglect
- have one or more diagnosed severe medical conditions
- are a part of a sibling group that is to be placed with the same adoptive family
- are of an older age (DFC 2010; HCCH 2010a; Tan et al. 2007).

Due to the additional barriers to adjustment faced by intercountry adoptees, such as complications arising from time in institutional care, there are strong grounds for considering all intercountry adoptions as special needs adoptions (DFC 2010; Spark et al. 2008).

Children with medical conditions and older children who have experienced prolonged episodes of institutional care are highly likely to have trouble forming secure attachments and suffer from significant developmental delays (DFC 2010; Roberson 2006). Adoptees aged 4 years and over are generally considered to be 'older children'; however, the Hague Conference on Private International Law (HCCH) classifies children 7 years and over as special needs while in the Philippines older children are those aged 9 years and over (AGD 2010b; DFC 2010; HCCH 2010a). In addition to the likelihood of prolonged experiences of institutionalisation, older intercountry adoptees are considered special needs because they are likely to have had a history of deprivation and trauma (DFC 2010; Spark et al. 2008).

Countries of origin classify cases of special needs differently and the types of medical conditions are diverse. Currently the China Online Special Needs Program includes children who have a range of complex health, background and medical conditions, such as albinism, club foot and hepatitis B, with many children having multiple conditions. In the Philippines the special needs program includes: children 9 years and over; sibling groups of three or more children 8 years and over; children with multiple medical needs, including neurological problems, severe hearing or speech impairments, congenital heart problems, global development delays or seizure disorders and mental retardation; and, complex social backgrounds including exposure to physical and sexual abuse (AGD 2010b).

Due to the difficulty of finding suitable carers for children with special needs, countries of origin are increasingly looking overseas to try to find families for these children. Consequently, special needs children represent a growing proportion of the children available for intercountry adoption (AGD 2010c; Selman 2006). Information on the number of children with special needs who have been adopted in Australia is limited (statistics have not been received from seven of the 14 countries providing children to Australia). Available data

show that in 2009 Australians adopted a total of six special needs children from mainland China and the Hong Kong Special Administrative Region and one child from Lithuania (HCCH 2010a). In addition, annual data on adoptions of older children and children adopted as part of a sibling group are available in this report (see tables A3, A11 and A12).

There is a need for appropriate preparation and comprehensive assessment of prospective adoptive parents considering adopting a child with special needs. Education workshops for prospective adoptive parents considering adopting an overseas born child with special needs have been held recently in Victoria and South Australia. These workshops aimed to provide prospective parents with information on the range of special needs, the core issues involved in special needs adoption for all parties, the assessment process and opportunities available to adopt a child with special needs (DFC 2010).

To ensure a successful adoption where a child has special needs, adoptive families need to have particular skills and qualities. These include: an understanding of the child's medical, developmental and attachment issues; a commitment to therapeutic parenting and empathy for the child; flexibility and patience; access to support systems and resources; and, time for the child (DFC 2010).

In Australia, adoption of special needs children may be open to single people where the single applicant has special skills needed to parent the child (such as expertise in working with children with a disability, or nursing).

## 1.5 Report structure

This report has four chapters:

- Chapter 2 provides an overview of all adoptions in 2009–10, including current patterns and trends.
- Chapter 3 presents detailed data on categories of adoption in 2009–10, including the
  characteristics of adopted children and their adoptive families. Data on the number of
  requests made for information about an adoption and the number of contact and
  information vetoes lodged for the same period are also presented.
- Chapter 4 discusses the key findings of the report.
- More detailed statistical tables are included in Appendix A, state and territory adoptions legislation is summarised in Appendix B and the countries party to the Hague Convention are listed in Appendix C.

## 2 Adoptions in Australia

This chapter provides an overview of adoptions in Australia in 2009–10 and discusses the trends in Australian adoptions over the past 25 years.

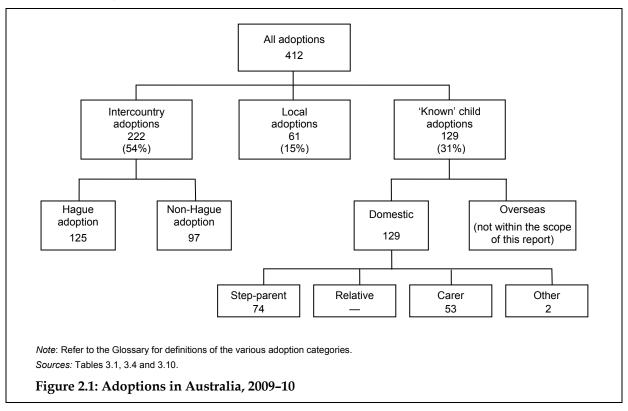
## 2.1 Adoptions in 2009–10

In 2009–10, there were 412 adoptions of children in Australia, a decrease of 29 adoptions from the previous year (Figure 2.1; Table A1). Of all adoptions in 2009–10, 54% were intercountry adoptions, 31% were 'known' child adoptions and 15% were local adoptions.

In 2009–10, almost two-thirds (267 or 65%) of all adopted children were aged under 5 years. Just over one-quarter of all adoptions were of infants under 1 year old (26%) and slightly more males than females were adopted (52% compared with 48%). Similar proportions of males and females were adopted across all age groups (Figure 2.2).

The national adoption rate in 2009–10 was 1.9 per 100,000 population (Table 2.1). The number and rate of adoptions varied across the states and territories. Rates of adoptions were highest in the Australian Capital Territory (ACT) (4.5 per 100,000) and lowest in Victoria and Queensland (both 1.5 per 100,000 population) (Table 2.1).

For local and intercountry adoptions, children are placed with their adoptive families before their adoption order is finalised (Figures 1.1 and 1.2). There were 245 such children placed with their adoptive families during 2009–10 (Table A2). Some children placed for adoption during this period may not have their adoption finalised until the following year. In addition, some adoption orders finalised in 2009–10 may relate to children who were placed in the previous year.



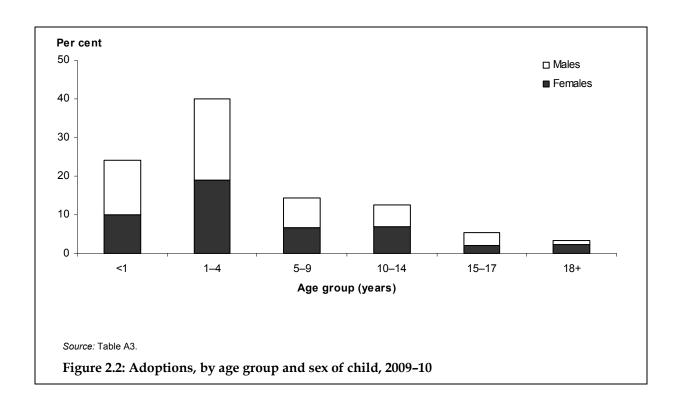


Table 2.1: Number and rate of adoptions, by state and territory, 2009-10

State/territory	Number of adoptions	Adoptions per 100,000 population <sup>(a)</sup>
New South Wales	157	2.2
Victoria	81	1.5
Queensland	68	1.5
Western Australia	50	2.2
South Australia	26	1.6
Tasmania	9	1.8
Australian Capital Territory	16	4.5
Northern Territory	5	2.2
Australia	412	1.9

<sup>(</sup>a) Rate for ABS estimated resident population in each state/territory at 31 December 2009 (all ages).

#### 2.2 Trends

The number of adoptions in Australia has declined considerably since the 1970s – from just over 8,500 in 1972–73 to 412 in 2009–10 (Figure 2.3). This coincides with declining fertility rates and an increasing acceptance of children born outside registered marriage (ABS 2009a) – factors that have decreased the number of children in need of adoption. The availability of more effective birth control and the emergence of family planning centres, combined with increased levels of support available to lone parents, have also contributed to this trend (ABS 1998). Since the late 1990s, the number of adoptions has fluctuated from year to year, but has remained relatively stable at around 400 to 600 children per year. Between 2005–06 and 2009–10, national adoption rates have fallen from 2.8 to 1.9 per 100,000 of the population (Table 2.2).

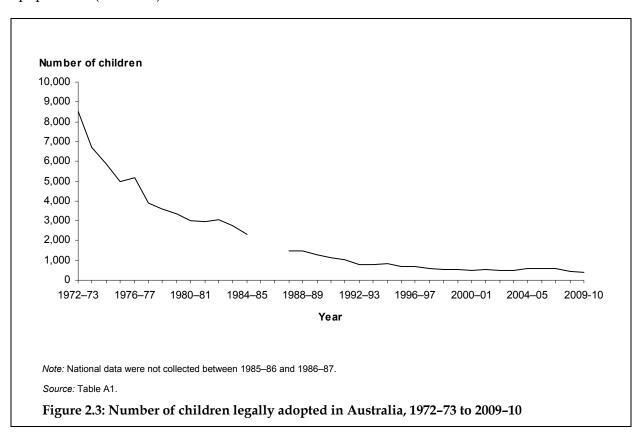


Table 2.2: Number and rate of adoptions, 2005-06 to 2009-10

Year	Number of adoptions	Adoptions per 100,000 population <sup>(a)</sup>
2005–06	576	2.8
2006–07	568	2.7
2007–08	440	2.1
2008–09	441	2.0
2009–10	412	1.9

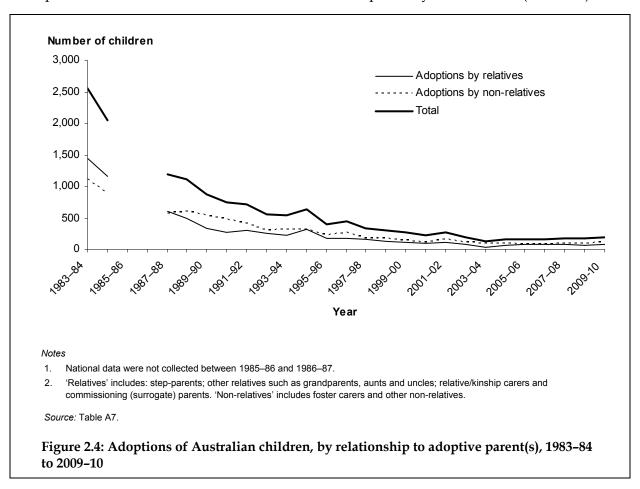
<sup>(</sup>a) Rate for ABS estimated resident population is at 31 December (all ages).

#### Trends in categories of adoptions

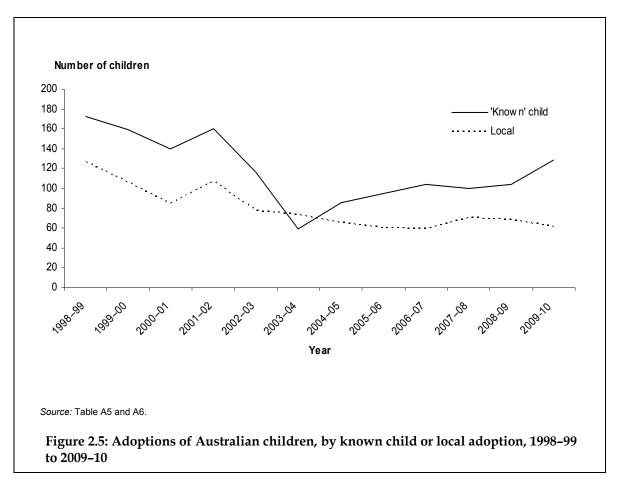
#### **Adoption of Australian children**

The overall decline in adoptions in the last 25 years can be attributed to the fall in the number of Australian children adopted – an 11-fold decline, from 2,045 in 1984–85 to 190 in 2009–10 (Table A4).

Although changes to the adoption categories in 1998–99 limit the amount of trend data available for local and 'known' child adoptions of Australian children, it is possible to explore trends for adoptions by both relatives and non-relatives over a longer time period. The number of Australian children adopted by relatives and non-relatives has fluctuated in the past 25 years, but has decreased overall (Figure 2.4). Between 1983–84 and 2009–10, this decline was greater in adoptions by relatives — a 19-fold decline from 1,452 to 76 adoptions, compared with a 10-fold decline from 1,108 to 114 adoptions by non-relatives (Table A7).



Both local and 'known' child adoptions have fluctuated over time, but decreased overall since 1998–99 – from 127 to 61 adoptions, and from 172 to 129 adoptions, respectively (Tables A5 and A6). However, since 2002-03 there has been a slight upward trend in the total number of adoptions of Australian children. This has mainly been driven by increases in the number of 'known' adoptions. The 2009-10 period saw the highest number of 'known' child adoptions since 2002–03 (Figure 2.5).



#### Intercountry adoptions

The number of children adopted from overseas has fluctuated over time, but decreased by 6% over the 25 years between 1984–85 and 2009–10 – from 235 to 222 adoptions. Since 1999–2000, intercountry adoption has been the dominant category of adoptions. In 2009–10, intercountry adoptions represented 54% of all adoptions, compared with 10% of adoptions in 1984–85. Between 2008–09 and 2009–10, the proportion of intercountry adoptions decreased (Figure 2.6). This decrease can mostly be attributed to the reduced number of adoptions from China and South Korea.

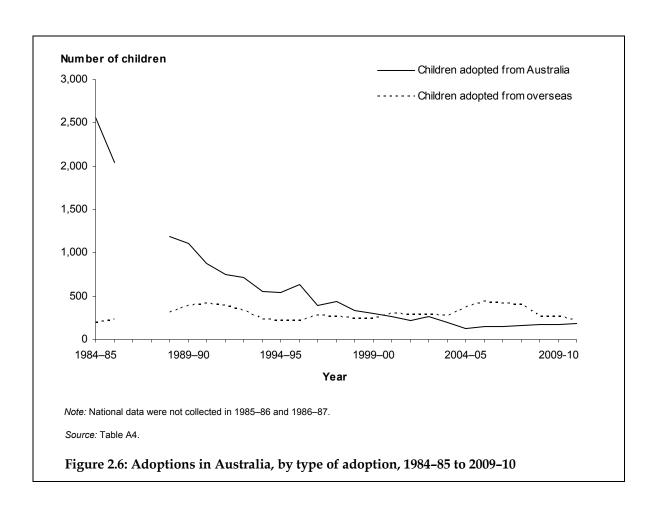
In accordance with these trends, the key countries of origin have also varied. Although from the early 1990s the majority of intercountry adoptions have consistently been from Asian countries, there have been considerable changes in the proportion of children adopted from Africa and South/Central America (Figure 2.7).

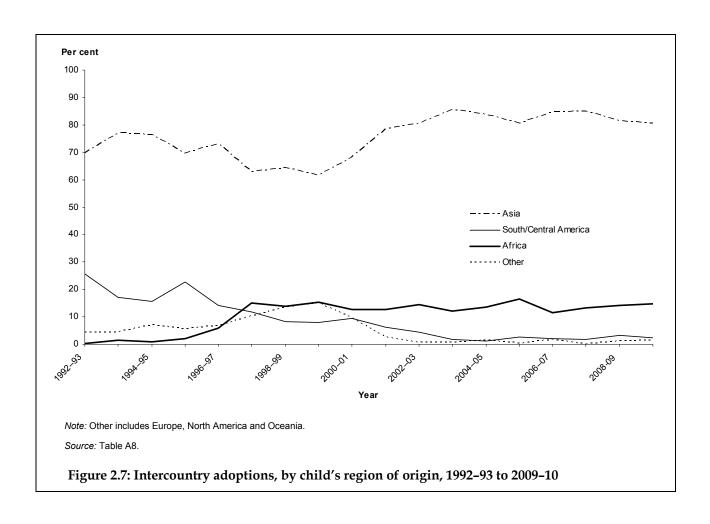
Children from African countries made up 15% of all intercountry adoptions in 2009–10, up from less than 1% in 1991–92. This increase can be directly attributed to a sevenfold increase in adoptions from Ethiopia between 1995–96 and 2009–10 (AIHW 2006). However, adoptions from Ethiopia in 2009-10 were down on previous years. This was most likely a consequence of the 6-month suspension of the Ethiopia–Australia program from November 2009.

The proportion of children adopted from South/Central American countries has been steadily declining since the early 1990s—from 26% of all intercountry adoptions in 1992–93 to 2% in 2009–10. This is largely due to a fivefold decrease in the number of children adopted from Colombia between 1992–93 and 2009–10—reflecting efforts by this country in recent years to give local adoption a higher priority (AIHW 2004). The number of adoptions from

these countries represents a relatively small proportion of all intercountry adoptions in Australia.

There have also been some notable changes among the Asian countries of origin since the early 1990s. South Korea was the leading country of origin between 1991–92 and 2002–03. After Australia signed a bilateral agreement with China in 1999, the number of children adopted from China increased (a fourfold increase between 2000–01 and 2008–09). Between 2003-04 and 2008-09, China was the leading country of origin (AIHW 2010). However, as China and South Korea bring in more stringent regulations on foreign adoptions, and put greater emphasis on local adoption solutions in an effort to find permanent homes for children in their own country, the number of children adopted from these countries will decline, as has been seen in recent years (see Table A10). In 2009–10, the Philippines became the leading country of origin, accounting for 22% of adoptions.





## 3 Detailed information

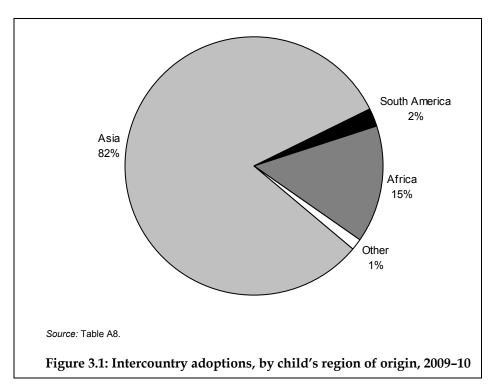
This chapter provides data on intercountry, local and 'known' adoptions in Australia in 2009–10 and includes information on the country of origin of intercountry adoptees, characteristics of adopted children, their birth mothers and adoptive families and the adoption of Indigenous children. The chapter also presents data on the number of requests made for information about an adoption and the number of contact and information vetoes lodged.

## 3.1 Intercountry adoptions

There were 222 intercountry adoptions in 2009–10, representing 54% of all adoptions (Figure 2.1; Table 3.1). The number of intercountry adoptions was fewer than in the previous year, decreasing by 47 adoptions from 2008–09 (Tables A9 and A10).

#### **Country of origin**

- In 2009–10, 82% of intercountry adoptions were of children from Asia, 15% were from Africa, 2% were from South America and 1% from Europe (Figure 3.1).
- The most common countries of origin were the Philippines (49 adoptions or 22%), Ethiopia (33 or 15%), China (32 or 14%) and South Korea (30 or 14%) (Figure 3.2).
- Of the total number of intercountry children adopted in the past decade, 24% have come from South Korea, 23% from China and 14% from Ethiopia (Table A10).
- In 2009–10, 56% of intercountry adoptions were Hague adoptions, an increase from 51% in 2008–09 (Table 3.1; AIHW 2010).
- Decreases in adoptions since 2008-09 were primarily in China (32, down from 63) and South Korea (30, down from 45). Refer to Section 2.2 'Intercountry adoptions' for a discussion of this decline.



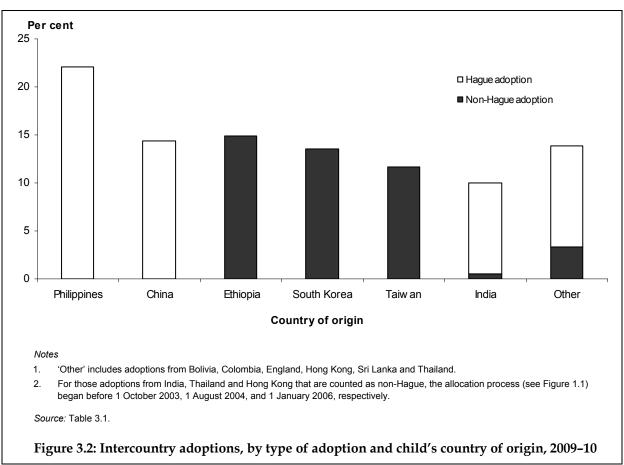


Table 3.1: Number of intercountry adoptions, by type of adoption and child's country of origin, 2009-10

Country of origin	NSW	Vic	Qld	WA	SA	Tas	ACT	NT	Australia
				Hag	ue adoptio	ns			
Bolivia	1	_	_	_	_	_	_	_	1
China <sup>(a)</sup>	11	15	_	3	_	2	1	_	32
Colombia	5	_	_	_	_	_	_	_	5
England	2	_	_	_	_	_	_	_	2
Hong Kong <sup>(b)</sup>	_	_	1	_	_	_	_	_	1
India	3	13	1	1	2	_	1	_	21
Philippines	24	8	10	_	4	1	2	_	49
Sri Lanka	1	1	1	_	_	_	_	_	3
Thailand	2	_	3	3	3	_	_	_	11
Total Hague adoptions	49	37	16	7	9	3	4	_	125
				Non-H	ague adop	tions			
Ethiopia	10	5	7	4	5	1	1	_	33
Hong Kong <sup>(b)</sup>	_	1	_	_	1	_	_	_	2
India	_	_	_	_	1	_	_	_	1
South Korea	12	3	7	5	1	1	1	_	30
Taiwan	7	3	8	2	4	1	_	1	26
Thailand	_	5	_	_	_	_	_	_	5
Total non-Hague adoptions	29	17	22	11	12	3	2	1	97
Total intercountry adoptions	78	54	38	18	21	6	6	1	222
Proportion of intercountry adoptions (per cent)	35.1	24.3	17.1	8.1	9.4	2.7	2.7	0.4	100.0

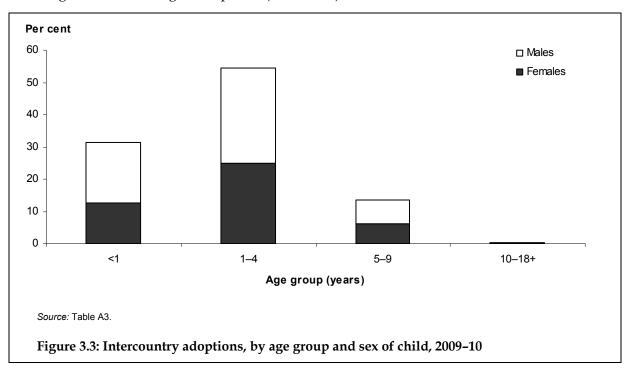
<sup>(</sup>a) Excludes Special Administrative Regions and Taiwan Province.

Note: For those adoptions from India, Thailand and Hong Kong that are counted as non-Hague, the allocation process (see Figure 1.1) began before 1 October 2003, 1 August 2004, and 1 January 2006, respectively.

<sup>(</sup>b) Special Administrative Region of China.

#### Characteristics of adopted children

- The majority of children in intercountry adoptions were aged under 5 years old (86%). Around one-third of all intercountry adoptions were of infants under 1 year old (32%) (Figure 3.3).
- Children who were the subject of non-Hague adoptions were more likely to be infants—53% of non-Hague adoptions were children aged under 1 year old, compared with 15% of Hague adoptions (Table A11).
- A higher proportion of males than females were adopted (56% compared with 44%) (Table A3).
- The majority of intercountry adoptions were of single children, but 12% of children were adopted as part of a sibling group. Twice as many sibling groups were adopted through Hague than non-Hague adoptions (Table A12).



#### **Administration of Hague adoptions**

- In 2009–10, 68% of children who were the subject of Hague adoptions entered Australia under guardianship orders, and then had their adoption orders finalised in Australia. The remaining 32% of children entered Australia under full adoption orders made in their country of origin (Table A13).
- Of those children entering Australia under guardianship orders, 58% were from the Philippines, and almost one-fifth (19%) were from either Thailand or India (Table A13).

#### Characteristics of adoptive families

- Almost two-thirds of adoptive parents (63%) were aged 40 years and over (Figure 3.4).
- Nearly all intercountry adoptions were made by couples in a registered marriage (92%) (Table 3.2).
- More children were adopted into families with no other children compared with those with children (58% compared with 42%). Before the adoption, almost three in ten of the adoptive families had adopted children only (27%), and a further 11% had biological children only (Table 3.3).
- A higher proportion of adoptions from Hague countries than non-Hague countries were by families with biological children only (16% compared with 6%), although a higher proportion of adoptions from non-Hague countries than Hague countries were by families with adopted children only (32% compared with 23%) (Table 3.3).

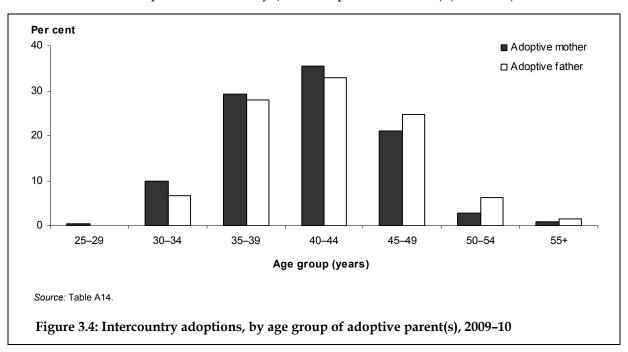


Table 3.2: Intercountry adoptions, by type of adoption and marital status of the adoptive parent(s), 2009–10

Marital status of the	Hague a	doption	Non-Hague adoption		All intercountry adoption	
adoptive parent(s)	Number	Per cent	Number	Per cent	Number	Per cent
Registered married couple	117	93.6	87	89.7	204	91.9
De facto married couple	1	0.8	2	2.1	3	1.4
Single person <sup>(a)</sup>	7	5.6	8	_	15	6.8
Total	125	100.0	97	100.0	222	100.0

<sup>(</sup>a) May include widowed parents.

Table 3.3: Intercountry adoptions, by type of adoption and composition of the adoptive family, 2009–10

Composition of the	Hague ad	loption	Non-Hague	adoption	option All intercountry adopti	
adoptive family	Number	Per cent	Number	Per cent	Number	Per cent
No other children in the family	44	58.7	39	56.5	83	57.6
Biological children only	12	16.0	4	5.8	16	11.1
Adopted children only	17	22.7	22	31.9	39	27.1
Both biological and adopted children	2	2.7	4	5.8	6	4.2
Total <sup>(a)</sup>	75	100.0	69	100.0	144	100.0

<sup>(</sup>a) Excludes adoptions from New South Wales (NSW), which was unable to report on the composition of the family.

Note: Percentages may not add to 100 due to rounding.

Source: AIHW Adoptions Australia data collection.

#### Other intercountry adoptions

One type of intercountry adoption is excluded from this collection because it falls outside the jurisdiction of the Australian state and territory departments responsible for adoption. These are adoptions by Australian citizens or permanent residents who have lived overseas for 12 months or more and have adopted a child through an overseas agency or government authority. In such cases, the prospective adoptive parents are required to prove that they were not living overseas for the purpose of bypassing the legal requirements for the entry of adopted children into Australia, and that they have lawfully acquired full parental rights in adopting the child. The child is then required to have an adoption-specific visa in order to enter Australia.

In 2009–10, there were 122 such visas issued for children who were adopted through an overseas agency or authority, and whose adoptive parents lived overseas for 12 months or more (Table A15). This was an 8% increase from 2008–09, when 112 visas were issued (AIHW 2010:19). In 2009–10, visas for this type of adoption were issued from 36 countries, compared with 33 countries in 2008–09 (AIHW 2010).

A further 206 visas were issued for standard intercountry adoptions that were arranged by an Australian state or territory authority (Table A15). However, not all children who were issued with visas in 2009–10 would have necessarily entered Australia during that period.

## 3.2 Local adoptions

In 2009–10, there were 61 local adoptions, representing 15% of all adoptions (Table 3.4; Figure 2.1). The number of local adoptions has fluctuated over time, but has remained at a similar level since 2002–03 (between 59 and 78; see Table A5 and Figure 2.5).

Table 3.4: Local adoptions, by state and territory, 2009–10

State/territory	Number	Per cent
New South Wales	13	20.6
Victoria	18	28.6
Queensland	10	15.9
Western Australia	12	19.0
South Australia	2	3.2
Tasmania	2	3.2
Australian Capital Territory	2	3.2
Northern Territory	2	3.2
Australia	61	100.0

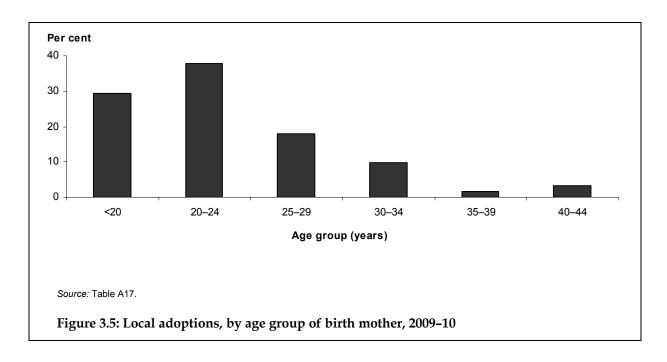
Source: AIHW Adoptions Australia data collection.

#### **Characteristics of adopted children**

- All 61 local adoptions were of children aged under 5 years old. Of these, 37 (61%) were aged under 1 year old and 24 (39%) were aged 1 to 4 years old.
- Almost two-thirds (64%) of local adoptions were females (Table A3).
- No children were adopted as part of a sibling group (Table A12).

#### **Characteristics of birth mothers**

- Almost one in three children adopted locally (30%) had birth mothers who were under 20 years of age. Just under two in five (38%) had birth mothers aged 20–24 years, while a further 15% had birth mothers aged 30 years or over (Figure 3.5).
- In 2009–10, birth mothers were a similar age to those in previous years a median age of 21.5 years compared with 22.0 years in 2008–09 (Table A16).
- The majority of children adopted were born to mothers who were not in a registered marriage (92%) a slight reduction from 94% in 2008-09 (Table A18).



### Administration of local adoptions

- In around half of local adoptions (49%), consent to the adoption was given by the birth mother only this may reflect the high proportion of mothers who were not in a registered marriage at the time of birth. Two in five (41%) local adoptions had consent from both birth parents (Table 3.5).
- Agreements made at the time of adoption indicate that 9 in 10 (92%) local adoptions are 'open' (Table A19). Only 1 in 12 (8%) birth parents requested 'no contact or information exchange' (Table 3.6). 'Open' adoption agreements have been the most common arrangement in the past 10 years for local adoptions. However, until 2009–10, the number of 'open' adoption agreements had been steadily declining since 2006–07 reaching its lowest level for the decade in 2008–09 (66%) (Table A19).
- Two-thirds (67%) of local adoptions were arranged by the state and territory government departments, and the rest (33%) were arranged by non-government agencies (Table A20).

Table 3.5: Local adoptions, by type of consent, 2009–10

Type of consent given	Number	Per cent
From birth mother only <sup>(a)</sup>	30	49.2
From birth father only <sup>(b)</sup>	0	0.0
From both birth parents	25	41.0
Both birth parents' consent dispensed/not required	2	3.3
Unknown	4	6.6
Total	61	100.0

<sup>(</sup>a) Birth father's consent dispensed/not required.

Note: Consent for local adoptions is usually required from both birth parents. Therefore, dispensation of consent is usually only provided by the relevant court in each state/territory when the birth parent(s) are unable to give consent themselves.

<sup>(</sup>b) With dispensation of birth mother's consent.

Table 3.6: Local adoptions, by type of agreement, 2009-10

Type of agreement	Number	Per cent <sup>(a)</sup>
Contact and information exchange	43	71.7
Contact only	1	1.7
Information exchange only	11	18.3
No contact or information exchange	5	8.3
Unknown	1	_
Total <sup>(a)</sup>	61	100.0

<sup>(</sup>a) Percentages exclude unknowns.

Source: AIHW Adoptions Australia data collection.

#### **Characteristics of adoptive families**

- Just under two in five (39%) of the adoptive parents were aged 40 years and over, while just under one-third (30%) were aged 35–39 years. There were no adoptive parents aged 55 years or over (Figure 3.6).
- The majority of local adoptions were by couples who were in a registered marriage (95%) (Table 3.7).
- More children were adopted into families with no other children than into families with children (75% compared with 25%). Around one in five (19%) of the adoptive families had adopted children only, and a further 6% had biological children only (Table 3.8).

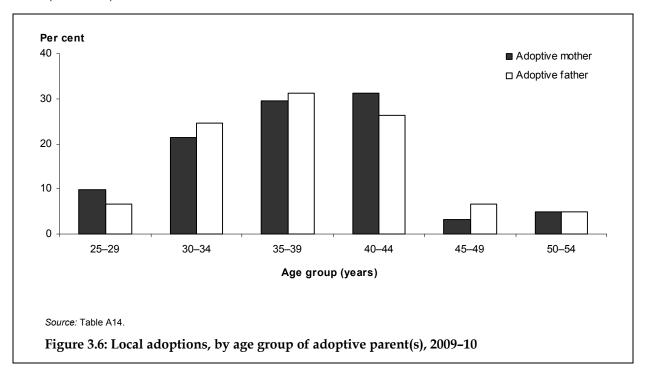


Table 3.7: Local adoptions, by marital status of the adoptive parent(s), 2009-10

Marital status of the adoptive parent(s)	Number	Per cent
Registered married couple	58	95.1
De facto married couple	3	4.9
Single person <sup>(a)</sup>	_	_
Total	61	100.0

<sup>(</sup>a) May include widowed parents.

Source: AIHW Adoptions Australia data collection.

Table 3.8: Local adoptions, by composition of the adoptive family, 2009-10

Composition of the adoptive family	Number	Per cent
No other children in the family	36	75.0
Biological children only	3	6.3
Adopted children only	9	18.8
Both biological and adopted children	_	_
Total <sup>(a)</sup>	48	100.0

<sup>(</sup>a) Excludes adoptions from New South Wales (NSW), which was unable to report on the composition of the family *Note:* Percentages may not add to 100 due to rounding.

## 3.3 'Known' child adoptions

There were 129 'known' child adoptions in 2009–10, representing almost one-third (31%) of all adoptions (Figure 2.1; Table 3.9) and just over two-thirds of adoptions of Australian children (68%). The number of 'known' child adoptions has increased by 24% from 104 adoptions in 2008–09 (Table A6). In 2009–10, over half of adoptions were by step-parents (57%), with a further two in five (41%) by carers such as foster parents (Table 3.10; Table A21).

Table 3.9: 'Known' child adoptions, by state and territory, 2009-10

State/territory	Number <sup>(a)</sup>	Per cent
New South Wales	66	51.2
Victoria	9	7.0
Queensland	20	15.5
Western Australia	20	15.5
South Australia	3	2.3
Tasmania	1	0.8
Australian Capital Territory	8	6.2
Northern Territory	2	1.6
Australia	129	100.0

<sup>(</sup>a) Number of adoptions includes children aged 18 years and over (see Table A22).

Source: AIHW Adoptions Australia data collection.

Table 3.10: 'Known' child adoptions, by relationship of adoptive parent(s), 2009–10

Relationship of the adoptive parent(s)	Number <sup>(a)</sup>	Per cent
Step-parent	74	57.4
Relative <sup>(b)</sup>	_	_
Carer	53	41.1
Other	2	1.6
Total	129	100.0

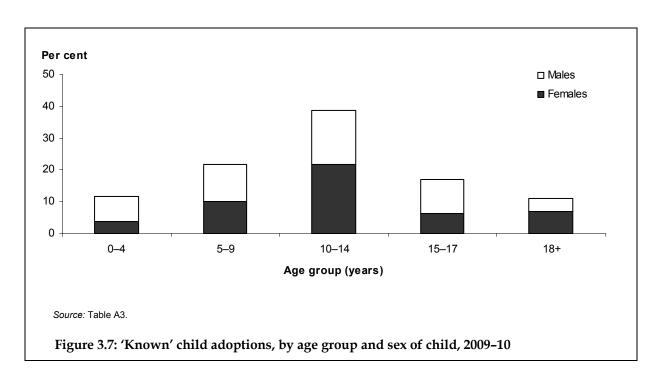
<sup>(</sup>a) Number of adoptions includes children aged 18 years and over (see Table A22).

Note: Refer to the Glossary for definitions of the 'known' child adoption categories.

<sup>(</sup>b) Includes relatives other than step-parents.

#### Characteristics of adopted children

- Similar proportions of males and females were adopted across all age groups (Figure 3.7). Overall, 51% of 'known' child adoptees were male and 49% were female.
- Two-thirds of 'known' child adoptions were of children aged 10 years and over (67%). Only 12% were of children under 5 years of age (Figure 3.7).
- Children adopted by step-parents tended to be older than those adopted by other adults —81% of children in step-parent adoptions were aged 10 years and over, compared with 47% of children in non-step-parent adoptions (Table A22).



# 3.4 Adoption of Aboriginal and Torres Strait Islander children

The Aboriginal Child Placement Principle outlines a preference for the placement of Aboriginal and Torres Strait Islander children with Indigenous people when the children are placed outside their family (Lock 1997: 50). This preference is applied in adoption cases where such a placement is in the best interest of the child. The Principle has the following order of preference for the placement of Aboriginal or Torres Strait Islander children: with the child's extended family; within the child's Indigenous community; and with other Indigenous people.

Where these options are not available or appropriate, Indigenous children may be adopted by other families. All states and territories have adopted the Aboriginal Child Placement Principle in policy and practice. In Western Australia and Victoria, legislation permits the birth parents to specify the type of adoptive family they would like for their child.

The number of Aboriginal and Torres Strait Islander children who are adopted is small. In 2009–10, there were three adoptions of Aboriginal and Torres Strait Islander children in Australia. Two of these adoptions were by Indigenous parents. Of the three adoptions, two were 'known' child adoptions where the adoptive parents had an existing relationship with the child (for example, relatives/kin or carers) and one was a 'local' adoption where there was no existing relationship between the adoptive parents and the child. It is difficult to identify trends in the number of adoptions of Aboriginal and Torres Strait Islander children because there are only a small number of these adoptions each year (Table 3.11).

Table 3.11: Number of Indigenous children adopted, by Indigenous status of adoptive parent(s), 1995–96 to 2009–10

	Indigenous status of a	doptive parent(s)	
Year	Indigenous Australian	Other Australian	Total
1995–96	2	5	7
1996–97	5	2	7
1997–98	3	1	4
1998–99	_	3	3
1999–00	2	_	2
2000–01	3	1	4
2001–02	1	5	6
2002–03	_	2	2
2003–04	_	1	1
2004–05	2	2	4
2005–06	3	2	5
2006–07	4	2	6
2007–08	4	_	4
2008–09	5	_	5
2009–10	2	1	3

Note: Adoptive parents are included in the 'Indigenous Australian' category when at least one of the parents identified as Aboriginal or Torres Strait Islander. Where the Indigenous status of both parents was not known, the adoption was included in the 'Other Australian' category.

# 3.5 Permanent care orders (Victoria only)

Permanent care orders provide an alternative to adoption in Victoria. They were introduced in 1992 to overcome the uncertainty often associated with placing children on guardianship or custody orders. Permanent care orders grant permanent guardianship and custody of a child to a third party. Unlike adoption orders, permanent care orders do not change the legal status of the child and they expire when the child turns 18 or marries. There is also provision for an application to be made to revoke or amend a permanent care order.

The granting of a permanent care order is usually the final step in the process of permanent family placement for children who have been abused or neglected, or who are in need of care and protection for other reasons, and are unable to remain safely within the birth family. The aim of placing a child on a permanent care order is to provide an opportunity for the child to develop a stable caring relationship with nurturing caregivers, without severing the tie with the biological family.

Since 1992–93, the number of permanent care orders granted in Victoria has fluctuated, but generally increased. In 2009–10, there were 199 permanent care orders granted: a 1% increase from the 196 orders granted in 2008–09 (Table 3.12). A total of 2,685 permanent care orders have been granted by the Department of Human Services in Victoria since their inception in 1992.

Table 3.12: Number of permanent care orders granted in Victoria, 1992–93 to 2009–10

Year	Males	Females	Total
1992–93	7	4	11
1993–94	36	38	74
1994–95	65	70	135
1995–96	56	54	110
1996–97	54	41	95
1997–98	63	61	124
1998–99	67	75	142
1999–00	68	90	158
2000–01	83	78	161
2001–02	99	92	191
2002–03	48	66	114
2003–04	86	75	161
2004–05	115	90	205
2005–06	75	88	163
2006–07	99	102	201
2007–08	130	115	245
2008–09	93	103	196
2009–10	104	95	199

Note: Data for 2000-01 and 2005-06 have been updated and may differ from that previously published.

Source: Victorian Government Department of Human Services

### 3.6 Access to information

Adoption law in Australia has undergone significant change since the 1980s in relation to access to information, starting with Victoria's *Adoption Act 1984*. Currently, all states and territories have legislation that grants certain information rights to adopted people who are aged 18 years and over, and to their adoptive and birth families. However, the extent of these rights and of the protection of the privacy of parties to the adoption varies among the jurisdictions (Appendix B.2 and B.3).

#### Information applications

All states and territories have established adoption information services or information and contact registers (or other similar systems). The requirements for accessing information about a past adoption differ for each jurisdiction (Appendix B.3). For example, in Victoria, Tasmania and the Northern Territory, people requesting information must attend an interview with an approved counsellor before the information can be released.

In NSW and Queensland, adopted persons and birth parents have the right to information without mandatory counselling, except when the information to be released is deemed to be potentially distressing (such as the death of the other party). An interview is required, however, when one of the parties wishes to lodge a contact veto. When a contact veto is in place in Western Australia, a person who wishes to gain access to identifying information is interviewed and required to sign an undertaking not to contact the vetoer. There are penalties of up to \$10,000 and 12 months imprisonment for a conviction following a breach of the signed undertaking.

The purpose of the interview is to ensure that the rights of all involved parties are fully understood and that people are made aware of some of the issues that may arise in the search and reunion process.

Parties to an adoption may apply for access to identifying or non-identifying information. 'Identifying information' is information, such as the original birth certificate (adopted persons) or the amended birth certificate (birth parents), which identifies the actual person about whom the information is being sought. 'Non-identifying information' does not identify the person about whom the information is sought; this can include age of birth parent(s) and place of birth.

#### In 2009-10:

- There were 2,903 information applications made 85% for identifying information and 15% for non-identifying information (Table 3.13).
- The majority of the information applications (both identifying and non-identifying) were made by the adopted person (72% in total); 14% were made by the birth parents and 9% by other birth relatives (Table 3.13).
- Approximately four in five (82%) adopted persons seeking identifying information were aged 35 years and over (Table 3.14).
- A higher proportion of female than male adopted persons sought identifying information (53% compared with 47%) (Table 3.14).

Table 3.13: Number of information applications lodged, by person lodging application, 2009-10

Person lodging the application	NSW <sup>(a)</sup>	Vic	Qld	WA <sup>(b)</sup>	SA	Tas	ACT	NT <sup>(b)</sup>	Australia	Total (%)
				ldei	ntifying in	formation	ı			
Adopted person	525	354	530	161	203	66	21	20	1,880	76.0
Adoptive mother	_	_	2	3	1	_	_	_	6	0.2
Adoptive father	_	_	2	3	_	_	1	_	6	0.2
Birth mother	98	_	99	31	33	6	7	2	276	11.2
Birth father	13	_	13	8	3	_	1	3	38	1.5
Other birth relative(s)	25	_	65	26	27	3	_	1	147	5.9
Other adoptive relative(s)	5	n.a.	_	4	_	1	3	_	9	0.4
Child of adopted person	29	27	_	23	19	2	2	_	102	4.1
Total	695	381	711	259	286	78	35	26	2,471	100.0
				Non-id	dentifying	informati	on			
Adopted person	_	_	46	137	4	2	_	21	210	49.8
Adoptive mother	_	1	1	2	_	_	_	_	4	0.9
Adoptive father	_	_	_	3	1	_	_	_	4	0.9
Birth mother	_	25	6	28	1	_	_	3	63	14.2
Birth father	_	7	_	6	_	1	2	3	19	3.8
Other birth relative(s)	_	69	1	30	1	4	_	1	106	24.9
Other adoptive relative(s)	_	n.a.	_	3	_	1	_	_	4	0.2
Child of adopted person	_	_	_	19	_	3	_	_	22	5.2
Total	_	102	54	228	7	11	2	28	432	100.0

<sup>(</sup>a) Following an amendment of the Adoption Act 2000, for adoption orders made after 1 January 2010, adoptive parents are able to apply for identifying birth information about their adopted child.

#### Notes

<sup>(</sup>b) In Western Australia and the Northern Territory, clients can apply for both identifying and non-identifying information in the same application. In these cases, the application is counted twice—once under 'identifying information' and once under 'non-identifying information'.

<sup>1.</sup> Data predominantly relate to applicants who are party to a local adoption. Very few applicants are party to an intercountry adoption.

<sup>2. &#</sup>x27;Identifying information' is information, such as the original birth certificate (adopted persons) or the amended birth certificate (birth parents), which identifies the actual person about whom the information is being sought. 'Non-identifying information' does not identify the person about whom the information is sought; this can include age of birth parent(s) and place of birth.

Table 3.14: Adult adopted persons who lodged information applications, by Indigenous status, age group and sex of applicant, 2009–10

Age group	Indigenous Australians			Oti	Other Australians <sup>(a)</sup>			Total <sup>(a)</sup>			
(years)	Males	Females	Persons	Males	Females	Persons	Males	Females	Persons		
18–19	_	_	_	11	10	21	11	10	21	1.5	
20–24	_	_	_	19	32	51	19	32	51	3.6	
25–34	_	1	1	82	100	182	82	101	183	13.0	
35–44	5	6	11	239	233	472	244	239	483	34.3	
45+	7	6	13	305	350	655	312	356	668	47.5	
Total	12	13	25	656	731	1,387	668	744	1,412		
Total (%)	48.0	52.0	100.0	47.3	52.7	100.0	47.3	52.7	100.0	100.0	

- (a) Totals for Females and Persons include six females whose age was unknown.
- (b) Percentages exclude six females whose age was unknown.

#### Notes

- 1. NSW was unable to provide data for this table.
- 2. If Indigenous status was unknown, the person was included in the 'Other Australians' category.
- 3. Percentages may not add to 100 due to rounding

Source: AIHW Adoptions Australia data collection.

#### Contact and identifying information vetoes

In some cases, a party to an adoption may wish to block contact or access to information by another party to the adoption. In the case of an identifying information veto, a party to an adoption may, in some states and territories, make an application requesting that identifying information not be released to any other party to the adoption (see Appendix B.3).

A contact veto can also be lodged when a person does not wish to be contacted by another party to the adoption. These vetoes are legally binding and if a person receives identifying information and goes on to contact the other party when a contact veto is in place, legal action can be taken. Contact and information vetoes can, however, be lifted by the person who lodged them. In some states and territories, vetoes are only valid for a particular time period and need to be renewed by the expiration date in order to continue. Contact vetoes may be lodged in relation to adoptions for which information is never requested.

There is no provision for vetoes in Victoria. In NSW, a contact veto cannot be lodged in respect of adoption orders made after 26 October 1990; in South Australia, information vetoes cannot be lodged on adoption orders made after 17 August 1989, and in the ACT, vetoes cannot be lodged in respect of adoption orders made after 22 April 2010. In Western Australia, as a result of amendments made in 2003, no new contact or information vetoes are permitted to be lodged. In Queensland, as of 1 February 2010, all contact and information objections that were in force under the repealed *Adoption of Children Act 1964* transferred to have the effect of a contact statement specifying a request for no contact (which has the effect of a contact veto).

#### In 2009-10:

- There were 74 contact and identifying information vetoes lodged (Table 3.15).
- There were 8,737 contact and identifying information vetoes in place at 30 June 2010 (Table 3.16).
- For both vetoes lodged in 2009–10 and vetoes in place at 30 June 2010, the majority of vetoes were lodged by either the adopted person (66% and 55%, respectively) or the birth parents (28% and 40%, respectively) (Tables 3.15 and 3.16).
- The number of vetoes lodged each year has fluctuated, but generally declined over time from a peak of 584 in 1994–95 (Table A23).
- As in previous years, in 2009–10 the number of applications for information far exceeded the number of vetoes lodged against contact or the release of identifying information—2,893 compared with 74 (Table A23).

Table 3.15: Number of vetoes lodged in 2009–10, by person lodging veto, for selected states and territories<sup>(a)</sup>

Person lodging the veto	NSW <sup>(b,c)</sup>	Qld <sup>(b)</sup>	SA <sup>(c,f)</sup>	Tas <sup>(c)</sup>	ACT (d)	NT <sup>(b,e)</sup>	Total	Total (%)
				Contact ve	etoes			
Adopted person	6	12		8	_		26	66.7
Adoptive mother				_	_		_	_
Adoptive father				_	_		_	_
Birth mother	_	9		1	_		10	25.6
Birth father	_	2		_	_		2	5.1
Other birth relative(s)				1	_		1	2.6
Other adoptive relative(s)				_	_		_	_
Total	6	23		10	_		39	100.0
			Identi	fying inform	ation vetoes	S		
Adopted person			23			_	23	65.7
Adoptive mother			_				_	_
Adoptive father			_				_	_
Birth mother			8			_	8	22.8
Birth father			1			_	1	2.9
Other birth relative(s)			2				2	5.7
Other adoptive relative(s)			1				1	2.9
Total			35			_	35	100.0

<sup>..</sup> not applicable

nil or rounded to zero

<sup>(</sup>a) Victoria is not included in the total. In Victoria, no veto system operates. In Western Australia, amendments to the *Adoption Act 1994* gazetted in 2003 prohibit the placement after 1 June 2003 of any new information or contact vetoes on any adoptions. However, adopted persons turning 18, where adoptive parent(s) have existing contact vetoes, have 12 months in which to request the continuation of the current veto. All existing information vetoes became ineffective on 1 June 2005.

<sup>(</sup>b) In some jurisdictions, only certain people may lodge a veto. In NSW, contact vetoes can only be lodged where the adoption occurred before 26 October 1990; and only adopted persons and birth parents may lodge a contact veto. In Queensland, a contact statement requesting no contact can be lodged by birth parents and adopted people and it is an offence to contact a person who has lodged a contact statement if the adoption order was made before June 1991. In the Northern Territory, only the adopted person and birth parent(s) are able to lodge vetoes with respect to adoptions finalised before 1994.

<sup>(</sup>c) The release of identifying information cannot be vetoed in NSW or Tasmania. In Tasmania, contact veto applications were not implemented until 18 June 1999. In South Australia, people who were involved in an adoption from 17 August 1989 cannot veto access to contact or identifying information.

<sup>(</sup>d) In the ACT, vetoes cannot be lodged in respect of adoption orders made after 22 April 2010. Before this date, the release of identifying information could not be vetoed in the ACT.

<sup>(</sup>e) Both contact and identifying information are vetoed in the same veto lodgement in the Northern Territory.

<sup>(</sup>f) A veto in South Australia is valid for only 5 years—a veto must be renewed if the applicant wants it to continue for a further 5 years.

Table 3.16: Number of vetoes in place at 30 June 2010, by person lodging veto, for selected states and territories<sup>(a)</sup>

Person lodging the veto <sup>(a)</sup>	NSW <sup>(b,c)</sup>	Qld <sup>(b)</sup>	WA <sup>(e)</sup>	SA <sup>(c)</sup>	Tas <sup>(c)</sup>	ACT <sup>(d)</sup>	NT <sup>(b,f)</sup>	Total	Total (%)
				Con	tact vetoes	\$			
Adopted person	2,365	1,716	272		97	48		4,498	54.4
Adoptive mother			220		1	15		236	2.9
Adoptive father			171		3	14		188	2.3
Birth mother	1,803	1,248	159		22	21		3,253	39.3
Birth father	53	7	15		1	4		80	1.0
Other birth relative(s)			3		4	3		10	0.1
Other adoptive relative(s)			1		_	_		1	0.0
Unknown	_	1	_		_	_		1	0.0
Total	4,221	2,972	841		128	105		8,267	100.0
			lo	dentifying i	nformatio	n vetoes			
Adopted person				259			2	261	55.5
Adoptive mother				19			1	20	4.3
Adoptive father				10				10	2.1
Birth mother				169			_	169	36.0
Birth father				10			_	10	2.1
Other birth relative(s)				_				_	_
Other adoptive relative(s)				_				_	_
Unknown				_			_	_	_
Total				467			3	470	100.0

<sup>. .</sup> not applicable

nil or rounded to zero

<sup>(</sup>a) Victoria is not included in the total because no veto system operates in that state.

<sup>(</sup>b) In some jurisdictions, only certain people may lodge a veto. In NSW, only adopted persons and birth parents may lodge a contact veto. In Queensland, a contact statement requesting no contact can be lodged by birth parents and adopted people and it is an offence to contact a person who has lodged a contact statement if the adoption order was made before June 1991. In the Northern Territory, only the adopted person and birth parent(s) are able to lodge vetoes with respect to adoptions finalised before 1994.

<sup>(</sup>c) The release of identifying information cannot be vetoed in NSW or Tasmania. In Tasmania, contact veto applications were not implemented until 18 June 1999. In South Australia, people who were involved in an adoption from 17 August 1989 cannot veto access to contact or identifying information.

<sup>(</sup>d) In the ACT, vetoes cannot be lodged in respect of adoption orders made after 22 April 2010. Before this date, the release of identifying information could not be vetoed in the ACT.

<sup>(</sup>e) In Western Australia, amendments to the *Adoption Act 1994* gazetted in 2003 prohibit the placement after 1 June 2003 of any new information or contact vetoes on any adoptions. However, adopted persons turning 18, where adoptive parent(s) have existing contact vetoes, have 12 months in which to request the continuation of the current veto. All existing information vetoes became ineffective on 1 June 2005.

<sup>(</sup>f) Both contact and identifying information are vetoed in the same veto lodgement in the Northern Territory.

# 4 Discussion of key findings

This report presents the latest available data on adoptions of Australian children and those from overseas, while also highlighting important changes in adoption trends over the last few decades. The main findings are discussed below.

# National patterns and trends

In 2009–10, there were 412 adoptions in Australia — a decrease of 29 adoptions (7%) from the previous year. The total number of adoptions has remained relatively stable since the late 1990s; however, there has been a 24-fold decrease in adoptions since the peak in the early 1970s (from 9,798 adoptions in 1971–72 to 412 in 2009–10) (AIHW 2010). Almost all of this decline in numbers (96%) occurred between 1972–73 and 1992–93.

As intercountry adoptions constituted only a very small proportion of all adoptions until the mid-1980s, the overall decline in the last 25 years can be attributed to the fall in the number of adoptions of Australian children (comprising local and 'known' child adoptions) — an 11-fold decline since 1984–85. This change reflects the decline in the number of Australian children who require an adoption and are legally able to be adopted.

Various medical, social and legislative factors have contributed to this trend. The availability of more effective birth control, together with the emergence of family planning centres and sex education classes, has had a substantial impact in reducing the number of unplanned and unwanted pregnancies (ABS 1998).

The increasing social acceptance of raising children outside registered marriage and increased levels of support available to lone parents have also reduced the pressure on unmarried women to give up their children for adoption. This coincides with an increasing number of women in the workforce and more affordable and accessible child care facilities, further improving a women's ability to support a family on her own (ABS 1998).

Legislative changes introduced by state and territory departments over the last two decades have also facilitated a greater use of alternative legal orders, often replacing the need for adoption orders (see Appendix B.1). These orders, such as permanent care orders in Victoria, transfer permanent guardianship and custody of a child to a person other than the parent (in most cases, to relatives or carers with whom the child is currently living).

Declining fertility rates may reflect a general change in individual preferences and social trends with regards to having children and family size. Furthermore, for some people unable to conceive a child naturally, the recent development of assisted reproduction technologies, such as in-vitro fertilisation (IVF), may have negated the need for adoption (ABS 1998).

The relatively stable number of total adoptions over the past 5 years is a reflection of the slight increase in the number of local adoptions in conjunction with a gradual decline in the number of intercountry adoptions.

# Characteristics of adopted children

Children in local adoptions tend to be younger than children adopted from other countries — in 2009–10, 61% of the local adoptions were of infants (aged under 1 year), compared with around 32% of children adopted from other countries. A number of factors contribute to this tendency. For example, the number of infants available for intercountry adoption can be affected by overseas domestic adoption practices and the degree of acceptance of single motherhood in countries of origin. In some countries (for example, China) domestic adoption and support for single motherhood is increasing, leading to fewer infants being placed for intercountry adoption. In South Korea, however, a strong stigma against single motherhood remains, resulting in a higher proportion of infants being placed for intercountry adoption from this country.

Children in non-Hague intercountry adoptions tended to be younger than those in Hague intercountry adoptions — this may reflect the different processes used in countries with which Australia has agreements and differences in the kinds of children needing adoption. For instance, in Hague intercountry adoptions, processes must occur to ensure the child cannot be cared for by family or extended family and that there is no option for an adoptive placement in that country before intercountry adoption options are considered for the child.

Australian children from 'known' child adoptions tend to be much older than other adopted children—only 12% of 'known' child adoptions were of children under the age of 5 years. This reflects jurisdictions legislation, departmental policies and practices regarding the 'known' child's age and the length of time the prospective parent(s) need to have had a relationship with the child (see Appendix B.1). The older age of children in 'known' child adoptions is also driven by the high proportion of adoptions by step-parents (57% of all 'known' adoptions). Children adopted by step-parents tend to be older than those adopted by other adults owing to the additional time involved in the formation of step families.

The number of children identified as being in need of intercountry adoption has declined. This is particularly true of the number young infant children with uncomplicated medical backgrounds. As a result, the proportion of the children still in need of intercountry adoption that are older and have special needs is increasing (AGD 2009c).

In 2009–10, all of the children in both local and intercountry adoptions were under 16 years of age when they were placed with their adoptive parent(s) (Table A3). Based on the age of the adopted child alone, all adopting parents in 2009-10 would have been eligible for the Baby Bonus (formerly named the Maternity Payment). The Baby Bonus is an Australian Government payment made to families following the birth of a baby or adoption of a child under 16 years of age, on or after 1 January 2009, in recognition of the costs incurred for a new child.

In 2009–10, 85% of children in local adoptions had birth mothers who were aged under 30 years. The median age of adopted children's birth mothers in 2009–10 was 21.5 years, which is 9 years younger than that of all mothers giving birth in 2008 (30.7 years) and around 6 years younger than that of all unmarried mothers giving birth in 2009 (27.0 years). This reflects the fact that the majority of children in local adoptions are born to women who are not in a registered marriage (92% in 2009–10) (Table A16; ABS 2009a) and coincides with patterns of decreasing registered marriages and increasing de facto relationships in the general population (ABS 2009b).

# Characteristics of adoptive families

Among local and intercountry adoptions, nearly all adoptive parents were couples in registered marriages – this reflects the criteria used to assess the eligibility of prospective adoptive parents by local authorities and overseas partners. Each overseas partner has their own eligibility criteria that apply, in addition to state and territory criteria. Increasingly fewer programs permit applications from single applicants. For local and intercountry adoptions, only registered married couples are allowed to adopt in Tasmania and the Northern Territory, whereas registered and de facto married couples are eligible in all other jurisdictions. Same-sex couples can also adopt in Western Australia and the ACT. In Tasmania 'known' child adoptions are available for same-sex couples, and the Tasmanian government will be consulting on same-sex adoption arrangements in the coming year. The circumstances under which single people can apply to adopt vary for each state and territory, with most accepting applications only under special circumstances. Special circumstances may include a prior longstanding relationship with the child with adoption deemed to be in the child's best interests, or adoption of a child with special needs where the single applicant has special skills needed to parent the child (such as expertise in working with children with a disability, or nursing).

Among local and intercountry adoptions, almost three in five adoptive parents were aged 40 years and over. Adoptive parents of children from overseas tended to be older than those for local adoptions, with 63% of parents aged 40 years and over (compared with 39%) (Table A14).

Before adoption, local adoptive families were more likely than intercountry adoptive families to have no other children (75% and 58%, respectively). Intercountry adoptive families were more likely than local adoptive families to have adopted children only (27% and 19%, respectively) and biological children only (11% and 6%, respectively). However, these differences may be the result of the large proportion of family compositions that were unknown for both types of adoption (32%) (Tables 3.3 and 3.8).

## **Access to information**

Changes in Australian adoption procedures since World War II have 'paralleled a shift in social attitudes from one in which adoptions were regarded as providing a service for adults (childless couples and young lone mothers) to one in which the wellbeing of children has become paramount' (ABS 1998:33). Changes allowing relevant parties access to information about their biological relatives reflect this trend.

Overall, local adoptions have changed from a guarded practice, where files were sealed and parties to the adoption had no contact with each other, to a more open practice, which can involve access to information or contact between the parties. Over the last decade, the proportion of local adoptions where the birth and adoptive families have some type of contact has fluctuated between 66% and 95% (Table A19).

## International comparisons

The overall patterns and trends in adoptions in Australia show some similarities to, but also some differences from, those in other developed countries for which data are readily

available. However, please note that adoption legislation and practice may differ across countries (and even within countries).

As in Australia, the total number of adoptions has also been falling over the last two decades in New Zealand, the United Kingdom and Ireland (HCCH 2010a; Stats NZ 1987, 1998, 2006: National Statistics 2009; Scottish Executive 2004; Adoption Authority of Ireland 2009). In the USA, the number of intercountry adoptions has fallen substantially (by 44%) since 2004 (USDoS 2009). In contrast, intercountry adoptions in Canada increased by 11% between 2007 and 2008, marking a return to 2004 numbers (Hilborn 2009). In Norway, the number of adoptions has fluctuated since 2005 (Stats Norway 2010a).

The proportion of intercountry adoptions in Australia (54% in 2009–10) is similar to that in Norway (59% in 2009), but lower than in Ireland (66% in 2008) and Switzerland (67% in 2008) and much higher than in New Zealand (9% in 2009). Australia is also similar to Norway in that most intercountry adoptions are of children from Asian countries, though this is more predominant in Australia – 82% in Australia in 2009–10 compared with 53% in Norway in 2009 (Adoption Authority of Ireland 2009, HCCH 2010a; Stats Norway 2010b, Swiss Federal Statistics Office 2009).

In a longitudinal study of 23 'receiving' countries, Selman (2009) estimated that the global number of intercountry adoptions grew by around 18% between 1998 and 2007 — with the largest increases in Spain and Italy. Over this period, the number of children adopted from some key 'sending' countries declined (such as China, South Korea and Russia), while children adopted from other countries have increased (particularly Guatemala, Ethiopia and Vietnam) (Selman 2009).

# Appendix A Statistical tables

Table A1: Number of children legally adopted, by state and territory, 1972-73 to 2009-10

Year	NSW <sup>(a)</sup>	Vic	Qld <sup>(b)</sup>	WA	SA	Tas	ACT <sup>(b)</sup>	NT	Australia
1972–73	3,315	1,765	1,678	717	649	268	121	29	8,542
1973–74	1,936	1,557	1,458	783	558	268	120	25	6,705
1974–75	1,799	1,168	1,394	528	551	243	123	33	5,839
1975–76	1,449	1,032	1,112	531	549	211	87	19	4,990
1976–77	1,770	908	1,014	497	658	185	82	74	5,188
1977–78	1,068	951	660	417	506	164	55	46	3,867
1978–79	1,020	956	563	380	415	173	56	40	3,603
1979–80	853	914	450	387	475	148	85	25	3,337
1980–81	794	711	454	305	505	140	74	35	3,018
1981–82	855	753	467	261	396	119	81	39	2,971
1982–83	926	692	555	270	424	117	59	29	3,072
1983–84	698	686	517	250	438	87	51	43	2,770
1984–85	623	631	331	293	222	97	74	23	2,294
1985–86 <sup>(c)</sup>	n.a.	n.a.	359	n.a.	n.a.	n.a.	n.a.	n.a.	n.a.
1986-87 <sup>(c)</sup>	n.a.	n.a.	334	n.a.	n.a.	n.a.	n.a.	n.a.	n.a.
1987–88	280	114	309	191	416	120	36	28	1,494
1988–89	335	288	353	147	221	85	47	25	1,501
1989–90	360	212	278	128	174	71	50	21	1,294
1990–91	329	258	210	136	103	61	25	20	1,142
1991–92	310	185	232	120	112	58	23	12	1,052
1992–93	209	101	222	87	111	23	20	10	783
1993–94	188	112	206	85	106	37	21	9	764
1994–95	260	145	179	127	108	12	18	6	855
1995–96	204	131	170	75	48	17	19	4	668
1996–97	263	123	129	56	79	30	26	3	709
1997–98	200	114	111	69	48	19	15	1	577
1998–99	185	102	94	64	53	25	16	6	543
1999–00	154	122	105	79	59	19	24	4	566
2000–01	166	98	62	74	53	24	27	10	514
2001–02	207	110	49	79	62	20	23	11	561
2002–03	122	82	67	76	72	21	25	7	472
2003–04	115	120	65	59	79	26	33	5	502
2004–05	154	161	84	49	77	23	20	17	585
2005–06	149	131	82	62	72	35	30	15	576
2006–07	164	127	91	65	62	26	22	11	568
2007–08	125	98	86	41	36	31	14	9	440
2008–09	155	71	92	43	35	23	13	9	441
2009–10	157	81	68	50	26	9	16	5	412

<sup>(</sup>a) NSW was unable to provide data on adoptions by step-parents from 1987–88 to 1993–94.

<sup>(</sup>b) Data for Queensland and the ACT for 1986–87, 1987–88 and 1998–99 may differ from previous reports because of updated figures.

<sup>(</sup>c) National data were not collected in 1985–86 and 1986–87.

Table A2: Placement adoptions – number of children who were placed for adoption, regardless of whether the adoption order was finalised, 2009–10

Type of adoption	NSW	Vic	Qld	WA	SA	Tas	ACT	NT	Australia
Local placement	14	25	9	4	2	_	1	_	55
Intercountry placement									
Hague adoption	36	39	8	4	7	4	2	2	102
Non-Hague adoption	27	18	16	7	11	7	_	2	88
Total	77	82	33	15	20	11	3	4	245

Note: This table includes children placed with their adoptive families before their adoption order was finalised. Some children placed for adoption during this period may not have their adoption finalised until the following year. In addition, some adoption orders finalised in 2009–10 may relate to children who were placed in the previous year. Therefore, numbers do not add to the total adoptions recorded during 2009–10 (412).

Source: AIHW Adoptions Australia data collection.

Table A3: Adoptions, by type of adoption, by age group and sex of child, 2009-10

Age group		Intercountry adoptions			l adopti	ons		'Known' child adoptions			Total		
(years)	М	F	Р	М	F	Р	М	F	Р	М	F	Р	
						Nun	nber						
Under 1	42	28	70	15	22	37	_	_	_	57	50	107	
1–4	66	55	121	7	17	24	10	5	15	83	77	160	
5–9	16	14	30	_	_	_	15	13	28	31	27	58	
10–14	1	_	1	_	_	_	22	28	50	23	28	51	
15	_	_	_	_	_	_	2	2	4	2	2	4	
16–17	_	_	_	_	_	_	12	6	18	12	6	18	
18+	_	_	_	_	_	_	5	9	14	5	9	14	
Total	125	97	222	22	39	61	66	63	129	213	199	412	
						Per	cent						
Under 1	33.6	28.9	31.5	68.2	56.4	60.7	_	_	_	26.8	25.1	26.0	
1–4	52.8	56.7	54.5	31.8	43.6	39.3	15.2	7.9	11.6	39.0	38.7	38.8	
5–9	12.8	14.4	13.5	_	_	_	22.7	20.6	21.7	14.6	13.6	14.1	
10–14	0.8	_	0.5	_	_	_	33.3	44.4	38.8	10.8	14.1	12.4	
15	_	_	_	_	_	_	3.0	3.2	3.1	0.9	1.0	1.0	
16–17	_	_	_	_	_	_	18.2	9.5	14.0	5.6	3.0	4.4	
18+	_	_	_	_	_	_	7.6	14.3	10.9	2.3	4.5	3.4	
Total	100.0	100.0	100.0	100.0	100.0	100.0	100.0	100.0	100.0	100.0	100.0	100.0	

M = males, F = females, P = persons

#### Notes

<sup>1.</sup> The age groups in this table have been selected to correspond with the eligibility requirements of the Baby Bonus—families are entitled to this payment following the adoption of a child under 16 years of age. Refer to 'Characteristics of adopted children' in Chapter 4 for more information.

<sup>2.</sup> Percentages may not add to 100 because of rounding.

<sup>3.</sup> For local and intercountry adoptions, 'age of child' refers to the age of the adopted child at the date of placement with the adoptive parent(s); for 'known' child adoptions, 'age of child' refers to the age of the adopted child at the date the adoption order was granted.

Refer to the Glossary for definitions of the various adoption categories.

Table A4: Adoptions in Australia, by type of adoption, 1984-85 to 2009-10

	Children adop Austral		Children adopt oversea		Total <sup>(a)</sup>		
Year	Number	Per cent	Number	Per cent	Number	Per cent	
1984–85	2,045	89.1	235	10.2	2,294	100.0	
1985–86	n.a.	n.a.	n.a.	n.a.	n.a.	n.a.	
1986–87	n.a.	n.a.	n.a.	n.a.	n.a.	n.a.	
1987–88	1,183	79.2	308 <sup>(b)</sup>	20.6	1,494	100.0	
1988–89	1,106	73.7	394	26.2	1,501	100.0	
1989–90	874	67.5	420	32.5	1,294	100.0	
1990–91	749	65.6	393	34.4	1,142	100.0	
1991–92	713	67.8	338	32.1	1,052	100.0	
1992–93	556	71.0	227	29.0	783	100.0	
1993–94	542	70.9	222	29.1	764	100.0	
1994–95	631	73.8	224	26.2	855	100.0	
1995–96	394	59.0	274	41.0	668	100.0	
1996–97	440	62.1	269	37.9	709	100.0	
1997–98	332	57.5	245	42.5	577	100.0	
1998–99	299	55.1	244	44.9	543	100.0	
1999–00	265	46.8	301	53.2	566	100.0	
2000–01	225	43.8	289	56.2	514	100.0	
2001–02	267	47.6	294	52.4	561	100.0	
2002–03	194	41.1	278	58.9	472	100.0	
2003–04	132	26.3	370	73.7	502	100.0	
2004–05	151	25.8	434	74.2	585	100.0	
2005–06	155	26.9	421	73.1	576	100.0	
2006–07	163	28.7	405	71.3	568	100.0	
2007–08	170	38.6	270	61.4	440	100.0	
2008–09	172	39.0	269	61.0	441	100.0	
2009–10	190	46.0	222	54.0	412	100.0	

<sup>(</sup>a) Includes children of unknown country of origin. Therefore numbers and percentages for subcategories may not add to those for total.

#### Notes

<sup>(</sup>b) Excludes Victoria for which data were not available.

<sup>1.</sup> National data were not collected in 1985–86 and 1986–87.

<sup>2.</sup> NSW was unable to provide data on adoptions by step-parents from 1987–88 to 1993–94.

Table A5: Number of local adoptions, by state and territory, 1998-99 to 2009-10

Year	NSW	Vic	Qld	WA	SA	Tas	ACT	NT	Australia
1998–99	50	30	22	6	6	11	1	1	127
1999–00	31	34	24	10	3	2	2	_	106
2000–01	28	28	9	6	5	5	2	2	85
2001–02	54	22	10	13	3	2	3	_	107
2002–03	22	20	23	6	3	3	1	_	78
2003–04	24	23	14	3	6	1	2	_	73
2004–05	24	16	13	4	2	2	3	1	65
2005–06	23	17	8	9	_	2	1	_	60
2006–07	12	18	12	8	5	3	1	_	59
2007–08	15	27	17	3	1	3	3	1	70
2008–09	20	18	20	7	1	1	1	_	68
2009–10	13	18	10	12	2	2	2	2	61

Note: Changes to the categories of adoption introduced in 1998–99 limit the amount of trend data available for 'local' adoptions (see Section 1.1).

Source: AlHW Adoptions Australia data collection.

Table A6: Number of 'known' child adoptions, 1998-99 to 2009-10

Year	NSW	Vic	Qld	WA	SA	Tas	ACT	NT	Australia
1998–99	78	13	36	38	2	2	2	1	172
1999–00	68	12	21	43	_	4	11	_	159
2000–01	53	10	13	48	4	5	7	_	140
2001–02	82	14	6	37	5	2	11	3	160
2002–03	39	3	15	46	1	3	9	_	116
2003–04	25	11	2	12	1	3	5	_	59
2004–05	42	13	6	16	1	3	5	_	86
2005–06	33	10	13	17	3	7	9	3	95
2006–07	40	14	16	17	1	12	3	1	104
2007–08	37	5	22	21	3	5	6	1	100
2008–09	42	5	23	22	_	5	6	1	104
2009–10	66	9	20	20	3	1	8	2	129

Note: Changes to the categories of adoption introduced in 1998–99 limit the amount of trend data available for 'known' child adoptions (see Section 1.1).

Table A7: Adoptions of Australian children, by relationship to adoptive parent(s), 1983-84 to 2009-10

	Adopted by r	elatives	Adopted by non	-relatives	Total <sup>(a)</sup>		
Year	Number	Per cent	Number	Per cent	Number	Per cent	
1983–84	1,452	56.7	1,108	43.3	2,560	100.0	
1984–85	1,157	56.6	888	43.4	2,045	100.0	
1985–86	n.a.	n.a.	n.a.	n.a.	n.a.	n.a.	
1986–87	n.a.	n.a.	n.a.	n.a.	n.a.	n.a.	
1987–88	605	51.1	578	48.9	1,183	100.0	
1988–89	500	45.2	606	54.8	1,106	100.0	
1989–90	327	37.4	547	62.6	874	100.0	
1990–91	277	37.0	472	63.0	749	100.0	
1991–92	295	41.4	418	58.6	713	100.0	
1992–93	250	45.0	306	55.0	556	100.0	
1993–94	228	42.1	314	57.9	542	100.0	
1994–95	320	50.7	311	49.3	631	100.0	
1995–96	177	44.9	217	55.1	394	100.0	
1996–97	177	40.2	263	59.8	440	100.0	
1997–98	154	46.4	178	53.6	332	100.0	
1998–99	124	41.5	175	58.5	299	100.0	
1999–00	116	43.8	149	56.2	265	100.0	
2000–01	102	45.3	114	50.7	225	100.0	
2001–02	108	40.4	159	59.6	267	100.0	
2002–03	74	38.1	107	55.2	194	100.0	
2003–04	34	25.8	98	74.2	132	100.0	
2004–05	57	37.7	94	62.3	151	100.0	
2005–06	74	47.7	81	52.3	155	100.0	
2006–07	82	50.3	81	49.7	163	100.0	
2007–08	74	43.5	96	56.5	170	100.0	
2008–09	69	40.1	103	59.9	172	100.0	
2009–10	76	40.0	114	60.0	190	100.0	

<sup>(</sup>a) For 2000–01 and 2002–03, the total includes adoptions involving children with an unknown relationship to the adoptive parent(s). Therefore numbers and percentages for subcategories may not add to those for the total.

#### Notes

<sup>1.</sup> The total number of adoptions in 2009–10 (190) includes the sum of local adoptions (61) and known adoptions (129).

<sup>2. &#</sup>x27;Relatives' includes step-parents, other relatives such as grandparents, aunts and uncles and commissioning (surrogate) parents. 'Non-relatives' includes foster carers and other non-relatives.

<sup>3.</sup> National data were not collected in 1985–86 and 1986–87.

<sup>4.</sup> NSW was unable to provide data on adoptions by step-parents from 1987–88 to 1993–94.

Table A8: Intercountry adoptions, by child's region of origin, 1990–91 to 2009–10

	As	sia		Central erica	Afr	ica	Ot	her	То	tal
	Number	Per cent	Number	Per cent	Number	Per cent	Number	Per cent	Number	Per cent
1990–91	344	87.5	32	8.1	2	0.5	15	3.8	393	100.0
1991–92	269	79.6	41	12.1	3	0.9	25	7.4	338	100.0
1992–93	158	69.6	58	25.6	1	0.4	10	4.4	227	100.0
1993–94	171	77.0	38	17.1	3	1.4	10	4.5	222	100.0
1994–95	171	76.3	35	15.6	2	0.9	16	7.1	224	100.0
1995–96	191	69.7	62	22.6	6	2.2	15	5.5	274	100.0
1996–97	197	73.2	38	14.1	16	5.9	18	6.7	269	100.0
1997–98	154	62.9	29	11.8	37	15.1	25	10.2	245	100.0
1998–99	157	64.3	20	8.2	34	13.9	33	13.5	244	100.0
1999–00	186	61.8	24	8.0	46	15.3	45	15.0	301	100.0
2000–01	197	68.2	27	9.3	37	12.8	28	9.7	289	100.0
2001–02	231	78.6	18	6.1	37	12.6	8	2.7	294	100.0
2002–03	224	80.6	12	4.3	40	14.4	2	0.7	278	100.0
2003–04	316	85.4	7	1.9	45	12.2	2	0.5	370	100.0
2004–05	363	83.6	5	1.2	59	13.6	7	1.6	434	100.0
2005–06	339	80.5	11	2.6	70	16.6	1	0.2	421	100.0
2006–07	343	84.7	8	2.0	47	11.6	7	1.7	405	100.0
2007–08	229	84.8	5	1.9	36	13.3	_	_	270	100.0
2008–09	219	81.4	9	3.3	38	14.1	3	1.1	269	100.0
2009–10	181	81.5	5	2.3	33	14.9	3	1.3	222	100.0

Note: 'Other' includes Europe, North America and Oceania.

Table A9: Number of intercountry adoptions, by state and territory, 1990-91 to 2009-10

Year	NSW	Vic	Qld	WA	SA	Tas	ACT	NT	Australia
1990–91	162	105	25	22	43	16	16	4	393
1991–92	145	67	27	24	50	13	10	2	338
1992–93	95	37	19	14	40	9	9	4	227
1993–94	89	30	26	16	34	14	10	3	222
1994–95	85	59	21	9	35	2	9	4	224
1995–96	105	57	37	29	29	9	4	4	274
1996–97	81	56	41	13	49	15	12	2	269
1997–98	69	64	43	14	37	8	10	_	245
1998–99	57	59	36	20	45	12	11	4	244
1999–00	55	76	60	26	56	13	11	4	301
2000–01	85	60	40	20	44	14	18	8	289
2001–02	71	74	33	29	54	16	9	8	294
2002–03	61	59	29	24	68	15	15	7	278
2003–04	66	86	49	44	72	22	26	5	370
2004–05	88	132	65	29	74	18	12	16	434
2005–06	93	104	61	36	69	26	20	12	421
2006–07	112	95	63	40	56	11	18	10	405
2007–08	73	66	47	17	32	23	5	7	270
2008–09	93	48	49	14	34	17	6	8	269
2009–10	78	54	38	18	21	6	6	1	222

#### Notes

<sup>1.</sup> Data for years before 1990–91 are included in previous editions of this publication.

<sup>2.</sup> Before 1998–99, 'intercountry adoptions' were referred to as 'adoptions of overseas-born children by non-relatives'.

Table A10: Intercountry adoptions, by country of origin, 2000-01 to 2009-10

Country of birth	2000- 01	2001– 02	2002 <del>-</del> 03	2003– 04	2004– 05	2005– 06	2006– 07	2007- 08	2008– 09	2009– 10	Total
						Number					
China <sup>(a)</sup>	15	39	46	112	140	116	125	63	63	32	751
Colombia	15	9	7	7	3	9	5	3	8	5	71
Ethiopia	37	36	39	45	59	70	47	35	38	33	439
Fiji	3	5	_	1	1	1	_	_	_	_	11
Guatemala	3	6	4	_	1	1	2	_	_	_	17
Hong Kong <sup>(b)</sup>	3	10	4	4	3	4	9	4	2	3	46
India	40	40	33	29	31	34	25	27	12	22	293
Lithuania	_	_	_	_	5	_	2	_	2	_	9
Philippines	18	12	18	29	48	42	45	41	45	49	347
Romania	22	2	1	_	_	_	_	_	_	_	25
South Korea	75	93	101	98	96	103	80	47	45	30	768
Sri Lanka	4	3	2	2	2	3	5	6	1	3	31
Taiwan	6	6	3	3	10	10	26	22	32	26	144
Thailand	35	28	17	39	31	27	28	19	19	16	259
Other <sup>(c)</sup>	13	5	3	1	4	1	6	3	2	3	41
Total	289	294	278	370	434	421	405	270	269	222	3,252
						Per cent					
China <sup>(a)</sup>	5.2	13.3	16.5	30.3	32.3	27.6	30.9	23.3	23.4	14.4	23.1
Colombia	5.2	3.1	2.5	1.9	0.7	2.1	1.2	1.1	3.0	2.3	2.2
Ethiopia	12.8	12.2	14.0	12.2	13.6	16.6	11.6	13.0	14.1	14.9	13.5
Fiji	1.0	1.7	_	0.3	0.2	0.2	_	_	_	_	0.3
Guatemala	1.0	2.0	1.4	_	0.2	0.2	0.5	_	_	_	0.5
Hong Kong <sup>(b)</sup>	1.0	3.4	1.4	1.1	0.7	1.0	2.2	1.5	0.7	1.4	1.4
India	13.8	13.6	11.9	7.8	7.1	8.1	6.2	10.0	4.5	9.9	9.0
Lithuania	_	_	_	_	1.2	_	0.5	_	0.7	_	0.3
Philippines	6.2	4.1	6.5	7.8	11.1	10.0	11.1	15.2	16.7	22.1	10.7
Romania	7.6	0.7	0.4	_	_	_	_	_	_	_	0.8
South Korea	26.0	31.6	36.3	26.5	22.1	24.5	19.8	17.4	16.7	13.5	23.6
Sri Lanka	1.4	1.0	0.7	0.5	0.5	0.7	1.2	2.2	0.4	1.4	1.0
Taiwan	2.1	2.0	1.1	8.0	2.3	2.4	6.4	8.1	11.9	11.7	4.4
Thailand	12.1	9.5	6.1	10.5	7.1	6.4	6.9	7.0	7.1	7.2	8.0
Other <sup>(c)</sup>	4.5	1.7	1.1	0.3	0.9	0.2	1,5	1.1	0.7	1.4	1.3
Total	100.0	100.0	100.0	100.0	100.0	100.0	100.0	100.0	100.0	100.0	100.0

<sup>(</sup>a) Excludes Special Administrative Regions and Taiwan Province.

Note: Percentages may not add to 100 because of rounding.

<sup>(</sup>b) Special Administrative Region of China.

<sup>(</sup>c) 'Other' includes: Azerbaijan, Bolivia, Bulgaria, Burkina Faso, Burundi, Chile, Croatia, Italy, Lebanon, Malta, Nicaragua, Peru, Poland, Tonga, Uganda, United Kingdom and United States of America.

Table A11: Intercountry adoptions, by type of adoption, age group and sex of child, 2009-10

Age group —	На	ague adoption		Non-	-Hague adoption	1	
(years)	Males	Females	Persons	Males	Females	Persons	Total
				Number			
Under 1	9	10	19	33	18	51	70
1–4	54	35	89	12	20	32	121
5–9	10	6	16	6	8	14	30
10–14	1	_	1	_	_	_	1
15	_	_	_	_	_	_	_
16–17	_	_	_	_	_	_	_
18+	_	_	_	_	_	_	_
Total	74	51	125	51	46	97	222
				Per cent			
Under 1	12.2	19.6	15.2	64.7	39.1	52.6	31.5
1–4	73.0	68.6	71.2	23.5	43.5	33.0	54.5
5–9	13.5	11.8	12.8	11.8	17.4	14.4	13.5
1014	1.4	_	0.8	_	_	_	0.5
15	_	_	_	_	_	_	_
16–17	_	_	_	_	_	_	_
18+	_	_	_	_	_	_	_
Total	100.0	100.0	100.0	100.0	100.0	100.0	100.0

Note: Percentages may not add to 100 because of rounding.

Source: AIHW Adoptions Australia data collection.

Table A12: Local and intercountry adoptions, by sibling groups, 2009-10

		Children adopted in sibling groups				
Type of adoption	Number of sibling groups	Number	Proportion of adoption type (%)			
Local adoption						
Intercountry adoptions						
Hague adoption	9	19	15.2			
Non-Hague adoption	4	8	8.2			
Total intercountry adoptions	13	27	12.2			
Total local and intercountry adoptions	13	27	9.5			

Table A13: Number of intercountry adoptions from Hague countries, by type of order under which the child entered Australia, 2009–10

Country of origin	Full adoption order in country of origin	Guardianship order	Total
Bolivia	1	_	1
China <sup>(a)</sup>	32	_	32
Colombia	5	_	5
England	_	2	2
Hong Kong	_	1	1
India	1	16	17
Lithuania	_	_	0
Philippines	_	49	49
Sri Lanka	1	1	2
Thailand	_	16	16
Total Hague intercountry adoptions	40	85	125
Proportion of total (%)	32.0	68.0	100.0

<sup>(</sup>a) Excludes Special Administrative Regions and Taiwan Province.

Source: AIHW Adoptions Australia data collection.

Table A14: Number of local and intercountry adoptions, by age of the adoptive parent(s), 2009-10

		Age group (years)							
	Under 25	25–29	30–34	35–39	40–44	45–49	50-54	55+	Total
				Adopti	ve mother				
Local adoptions	_	6	13	18	19	2	3	_	61
Intercountry adoptions									
Hague adoption	_	_	6	33	48	30	6	2	125
Non-Hague adoption	_	1	16	32	31	17	_	_	97
Total intercountry	_	1	22	65	79	47	6	2	222
Total local and intercountry adoptions	_	7	35	83	98	49	9	2	283
				Adopt	ive father				
Local adoptions	_	4	15	19	16	4	3	_	61
Intercountry adoptions									
Hague adoption	_	_	3	29	33	38	12	3	118
Non-Hague adoption	_	_	11	29	35	13	1	_	89
Total intercountry	_	_	14	58	68	51	13	3	207
Total local and intercountry adoptions	_	4	29	77	84	55	16	3	268

Note: In 2009–10, there were a total of 283 local and intercountry adoptions (222 intercountry and 61 local). The total for fathers does not add to the total number of local and intercountry adoptions (283) because 15 mothers were single.

Table A15: Number of adoption visas (subclass 102) issued during 2009-10

Country of birth	Adoptions arranged by Australian state/ territory authority	Adoptions arranged by overseas agency/authority	Total
Afghanistan		1	1
Algeria	_	2	2
Bolivia	2	2	4
Botswana	_	1	1
Brazil	<u> </u>	2	2
Bulgaria	1	<u> </u>	1
Cambodia	4	12	16
Canada	_	5	5
China <sup>(a)</sup>	38	4	42
Colombia	5	<u> </u>	5
Ethiopia	26	11	37
Fiji	<u> </u>	11	11
Ghana	1	<del>-</del>	1
Haiti	<u> </u>	2	2
Hong Kong <sup>(b)</sup>	3	9	12
Hungary	<u> </u>	1	1
India	18	2	20
Indonesia		4	4
Irish Republic	_	1	1
Israel	_	1	1
Kazakhstan	_	1	1
Kenya	_	1	1
Lesotho	_	2	2
Malawi	_	2	2
Malaysia	<u> </u>	2	2
Pakistan	_	1	1
Papua New Guinea	_	3	3
Philippines	32	5	37
Samoa	<u>-</u>	3	3
Singapore	<u> </u>	2	2
South Africa	1	2	3
South Korea	27	1	28
Sri Lanka	4	<u> </u>	4
Taiwan	33	1	34
Thailand	11	3	14
Timor-Leste	_	1	1
United Kingdom <sup>(c)</sup>	_	9	9
United States of America	_	8	8
Vanuatu	<u> </u>	2	2
Vietnam		2	2
Total	206	122	328

<sup>(</sup>a) Excludes Special Administrative Regions and Taiwan Province.

Note: This table relates to visas (subclass 102) that were issued during the financial year 2009–10. Not all children who enter Australia will have their adoption finalised in the same year that their visa was issued, hence the total number of adoption visas issued will not match the number of finalised adoptions (222). Only the persons recorded by the DIAC are included in this table.

Source: Australian Government Department of Immigration and Citizenship, unpublished data.

<sup>(</sup>b) Special Administrative Region of China.

<sup>(</sup>c) Includes England, Northern Ireland, Isle of Man, Scotland and Wales.

Table A16: Local adoptions, by median age of birth mother, 1998–99 to 2009–10

Year	Median age of birth mother
1998–99	24.0
1999–00	23.0
2000–01	24.0
2001–02	24.0
2002–03	21.0
2003–04	23.0
2004–05	23.0
2005–06	26.5
2006–07	24.0
2007–08	24.0
2008–09	22.0
2009–10	21.5

Source: AIHW Adoptions Australia data collection.

Table A17: Local adoptions, by marital status and age group of birth mother, 2009-10

	Married		Unmarri	ed <sup>(a)</sup>	Total	
Age group (years)	Number	Per cent	Number	Per cent	Number	Per cent
Under 20	_	_	18	32.1	18	29.5
20–24	_	_	23	41.1	23	37.7
25–29	4	80.0	7	12.5	11	18.0
30–34	_	_	6	10.7	6	9.8
35–39	_	_	1	1.8	1	1.6
40–44	1	20.0	1	1.8	2	3.3
45+	_	_	_	_	_	_
Unknown	_	_	_	_	_	_
Total	5	100.0	56	100.0	61	100.0

(a) Includes de facto marriage relationships. Refer to the Glossary for category descriptions.

Note: Percentages may not add to 100 because of rounding.

Table A18: Local adoptions, by marital status of birth mother, 1998-99 to 2009-10

	Married	(a)	Unmarri	ed <sup>(a)</sup>	Unknown	
Year	Number	Per cent	Number	Per cent	Number	Total
1998–99	14	12.0	103	88.0	10	127
1999–00	10	12.5	70	87.5	26	106
2000–01	14	19.4	58	80.6	16	88
2001–02	7	7.4	87	92.6	13	107
2002–03	5	6.7	70	93.3	3	78
2003–04	6	8.5	65	91.5	2	73
2004–05	6	9.2	59	90.8	_	65
2005–06	7	11.9	52	88.1	1	60
2006–07	8	13.8	50	86.2	1	59
2007–08	22 <sup>(b)</sup>	31.4	48	68.6	_	70
2008–09	4	6.0	63	94.0	1	68
2009–10	5 <sup>(c)</sup>	8.9	56	91.8	_	61

<sup>(</sup>a) 'Married' includes couples in a registered marriage. 'Unmarried' includes couples in a de facto marriage and lone mothers. Refer to the Glossary for category descriptions.

#### Notes

Source: AIHW Adoptions Australia data collection.

Table A19: Proportion of local adoptions, by type of agreement, 1998–99 to 2009–10 (per cent)

Year	No contact or information exchange	Some contact and/or information exchange
1998–99	9.7	90.3
1999–00	8.1	91.9
2000–01	6.9	93.1
2001–02	6.3	93.7
2002–03	16.2	83.8
2003–04	6.8	93.2
2004–05	8.1	91.9
2005–06	5.0	95.0
2006–07	11.9	88.1
2007–08	22.9	77.1
2008–09	33.9	66.1
2009–10	8.3	91.7

<sup>(</sup>b) Includes two adoptions where the birth mother was married to someone other than the child's birth father, at the time of birth.

<sup>(</sup>c) Includes one adoption where the birth mother was married to someone other than the child's birth father, at the time of birth.

<sup>1.</sup> Percentages exclude 'unknown'.

Changes to the categories of adoption introduced in 1998–99 limit the amount of trend data available for 'local' adoptions (see Section 1.1).

Table A20: Local adoptions, by type of arranging body, 2009-10

Arranging body	Number	Per cent
Government department	41	67.2
Non-government agency	20	32.8
Total	61	100.0

Source: AIHW Adoptions Australia data collection.

Table A21: 'Known' child adoptions, by relationship to adoptive parent(s), 1998-99 to 2009-10

Year	Step-parent	Relative <sup>(a)</sup>	Carer	Other	Total
		N	lumber		
1998–99	116	8	48		172
1999–00	114	2	43		159
2000–01	98	1	29		140 <sup>(b)</sup>
2001–02	103	5	52		160
2002–03	72	2	29		103 <sup>(c)</sup>
2003–04	31	3	25		59
2004–05	52	5	29		86
2005–06	69	5	21		95
2006–07	79	3	22		104
2007–08	67	4	26	3	100
2008–09	66	_	35	3	104
2009–10	74	_	53	2	129
		Pe	er cent <sup>(d)</sup>		
1998–99	67.4	4.7	27.9		100.0
1999–00	71.7	1.3	27.0		100.0
2000–01	76.6	8.0	22.7		100.0
2001–02	64.4	3.1	32.5		100.0
2002–03	69.9	1.9	28.2		100.0
2003–04	52.5	5.1	42.4		100.0
2004–05	60.5	5.8	33.7		100.0
2005–06	72.6	5.3	22.1		100.0
2006–07	76.0	2.9	21.2		100.0
2007–08	67.0	4.0	26.0	3.0	100.0
2008–09	63.5	_	33.7	2.9	100.0
2009–10	57.4	_	41.1	1.6	100.0

<sup>(</sup>a) Includes relatives other than step-parents.

#### Notes

 $<sup>\</sup>begin{tabular}{ll} \begin{tabular}{ll} \beg$ 

<sup>(</sup>c) Total includes 13 children where relationship with adoptive parent(s) was unknown.

<sup>(</sup>d) Percentages exclude children where relationship with adoptive parent(s) was unknown.

Changes to the categories of adoption introduced in 1998–99 limit the amount of trend data available for 'known' child adoptions (see Section 1.1).

The 'Other' category was added in 2007–08. Before this, children adopted by commissioning (surrogate) parents were included in the 'Relative' category.

<sup>3.</sup> Refer to the Glossary for definitions of the adoption categories.

<sup>4.</sup> Percentages may not add to 100 due to rounding.

Table A22: 'Known' child adoptions, by relationship to adoptive parents age group and sex of child, 2009-10

Age Step-parent		Relative <sup>(a)</sup>			Carer			Other			Total				
(years)	М	F	Р	М	F	Р	М	F	Р	М	F	Р	М	F	Р
								Nui	nber						
Under 1	_	_	_	_	_	_	_	_	_	_	_	_	_	_	_
1–4	_	1	1	_	_	_	10	3	13	_	1	1	10	5	15
5–9	5	8	13	_	_	_	10	5	15	_	_	_	15	13	28
10–14	16	15	31	_	_	_	6	12	18	_	1	1	22	28	50
15–17	12	5	17	_	_	_	2	3	5	_	_	_	14	8	22
18+	4	8	12	_	_	_	1	1	2	_	_	_	5	9	14
Total	37	37	74	_	_	_	29	24	53	_	2	2	66	63	129
								Per	cent						
Under 1	_	_	_	_	_	_	_	_	_	_	_	_	_	_	_
1–4	0.0	2.7	1.4	_	_	_	34.5	12.5	24.5	_	50.0	50.0	15.2	7.9	11.6
5–9	13.5	21.6	17.6	_	_	_	34.5	20.8	28.3	_	_	_	22.7	20.6	21.7
10–14	43.2	40.5	41.9	_	_	_	20.7	50.0	34.0	_	50.0	50.0	33.3	44.4	38.8
15–17	32.4	13.5	23.0	_	_	_	6.9	12.5	9.4	_	_	_	21.2	12.7	17.1
18+	10.8	21.6	16.2	_	_	_	3.4	4.2	3.8	_	_	_	7.6	14.3	10.9
Total	100.0	100.0	100.0	_	_	_	100.0	100.0	100.0	100.0	100.0	100.0	100.0	100.0	100.0

M = males, F = females, P = persons

(a) Includes relatives other than step-parents.

#### Notes

- 1. Percentages may not add to 100 because of rounding.
- 2. Refer to the Glossary for definitions of the adoption categories.

Table A23: Number of information applications and vetoes lodged, 1992–93 to 2009–10

Year	Applications for access to information lodged	Contact and information vetoes lodged
1992–93	6,167	286
1993–94	6,135	359
1994–95	6,252	584
1995–96	5,567	426
1996–97	4,455	259
1997–98	4,324	174
1998–99	5,430	174
1999–00	5,008	146
2000–01	4,304	113
2001–02	4,159	88
2002–03	3,744	137
2003–04	3,407	63
2004–05	3,414	56
2005–06	3,038	58
2006–07	2,851	80
2007–08	2,832	140
2008–09	3,607	52
2009–10	2,893	74

Note: Contact vetoes lodged do not necessarily relate directly to the information applications lodged—contact vetoes may have been lodged in relation to adoptions for which information may never be requested.

# Appendix B Legislation

# **B.1 Summary of legislation**

#### Commonwealth

Intercountry adoption in Australia at the Commonwealth level is governed by the following legislation:

Family Law Act 1975

Family Law (Hague Convention on Intercountry Adoption) Regulations 1998

Family Law (Bilateral Arrangements - Intercountry Adoption) Regulations 1998

The following legislation relating to immigration matters also governs aspects of intercountry adoption matters:

Australian Citizenship Act 2007

Immigration (Guardianship of Children) Act 1946

Migration Act 1958

Migration Regulations 1994

#### **New South Wales**

Adoption Act 2000

Adoption Regulation 2003

Adoption Amendment Regulation 2009

Adoption Amendment (Access to Information) Regulation 2009

#### Level of court

Supreme Court of NSW

#### Step-parent adoptions

Step-parents may apply directly to the NSW Supreme Court to adopt a step-child in their care. The child must be 5 years old and have had a relationship with the step-parent for at least 2 years. The step-parent must provide an assessment in their application to the court to assist the court in its decision making. This report must be done by an adoption assessor approved by Community Services, NSW Department of Human Services.

#### Relative adoptions

There is provision for adoptions by relatives. The child must have an established relationship for at least 2 years with the applicant/s. These adoptions are made only in exceptional

circumstances — that is, where a parental responsibility order or other order made through the Family Court would not adequately provide for the interests and welfare of the child.

#### Carer adoptions

Children may be adopted by their carers if the parents consent, if the Supreme Court dispenses with their consent or if the child consents (aged over 12 years and has been with the carers for 2 years), and if adoption is seen to be in the child's best interests and, all alternatives having been considered, adoption is preferable to any other order.

#### Post adoptive information

For adoption orders that occur after 1 January 2010, adopted persons, adoptive parents and birth parents are able to apply for identifying information about one another where an adopted person is under the age of 18 years of age. When a birth parent applies for identifying information where the adopted child is under the age of 18 years, the birth parent must produce a supply authority that has been issued after a risk assessment.

Non-adopted siblings may apply for the same types of information as adopted siblings. Non-adopted siblings under the age of 18 years of age require the consent of his or her parents or the Director General of the NSW Department of Human Services. Where the adopted child is under the age of 18 years of age, non-adopted siblings applying for identifying information must produce a supply authority that has been issued after a risk assessment. When a non-adopted sibling and an adoptee are over the age of 18 years of age, non-adopted siblings do not require a supply authority or consent to receive identifying information about an adoptee.

For persons without other entitlements to the Act, Section 140(3) of the *Adoption Act* 2000 has been amended. This Section, which applies to all adoptions, enables the Director-General of the NSW Department of Human Services to make adoption information available to persons without other entitlements of the Act, where it would be reasonable to do so. Previously, information could on only be obtained under this provision, where there were exceptional circumstances.

#### Local and intercountry adoptions

Eligibility requirements:

- Applicants for adoption must be resident in NSW, be over 21 years of age and may be a single person or a couple who have been living together continuously for 2 years. Gazetted selection criteria apply and are available on the Community Services, NSW Department of Human Services' website at <a href="https://www.community.nsw.gov.au/html/adoption/adoption.htm">www.community.nsw.gov.au/html/adoption/adoption.htm</a>.
- The main consideration for any adoption order being made is that it is in the best interests of the child concerned, in both childhood and later life.
- Arrangements must be made by Community Services, NSW Department of Human Services or an accredited adoption service provider such as Centacare Adoption Services (CatholicCare), Anglicare Adoption Services or Barnardos Australia.

#### Adoption of Indigenous children

Aboriginal and Torres Strait Islander children must be placed in accordance with the Aboriginal and Torres Strait Islander Child Placement Principles outlined in the Act.

#### **Victoria**

Adoption Act 1984
Adoption Regulations 2008

#### Level of court

Supreme Court and County Court

#### Step-parent and other-relative adoptions

In all cases of placement with relatives, attempts are made to place the child on an order made through the Family Court. An adoption order in favour of a relative or step-parent is made only if exceptional circumstances exist and if an order from the Family Court will not make adequate provision for the welfare and interests of the child.

A solicitor may prepare an application for formal adoption by a step-parent or other relative. The application must be notified to the Victorian Department of Human Services (DHS) or an approved non-government adoption agency for the preparation of an assessment report on the prospective adoptive parents. The report is submitted with the application to the County or Supreme Court.

Adoptions are arranged by the DHS or an approved non-government agency (listed in the section below).

#### Local and intercountry adoptions

Eligibility requirements:

- a married/de facto couple for more than 2 years
- a single person, if special circumstances exist in relation to the child.

Intercountry adoptions are arranged only via the DHS. However, local adoptions may be arranged by the DHS or approved non-government organisations, which are Connections, Anglicare Western, Anglicare Gippsland, Centacare Catholic Family Services, St Lukes Anglicare, and Child and Family Services Ballarat.

#### Adoption of Indigenous children

The Adoption Act recognises the principles of Aboriginal self-management and self-determination, and that adoption is not available in Aboriginal child-care arrangements. Restrictive eligibility criteria are in place for the selection of adoptive parents for Indigenous children. The birth parent(s) of an Indigenous child can place the condition on adoption that the child go to Indigenous adoptive parents, or that a right of access be granted to the natural parents, other relatives and members of the Aboriginal community.

#### Queensland

Adoption Act 2009

Adoption Regulation 2009

The Act and its regulations commenced on 1 February 2010.

#### Level of court

Childrens Court of Queensland

#### Step-parent adoptions

Adoption by step-parents can be arranged only through the Queensland Department of Communities (DOC).

#### Other-relative adoptions

If adoption by a relative is the best option for securing a child's long-term care, the DOC can ask a relative to consider being assessed as a prospective adoptive parent for the child. However, the relative cannot initiate the process.

#### Local and intercountry adoptions

Eligibility requirements:

Couples are eligible to express interest in local or intercountry adoption, if:

- they are a man and a woman who have been living together as spouses (either married or de facto) continuously for at least 2 years, and are currently living together
- they are both adults who are residing in Queensland
- at least one of them is an Australian citizen
- the female partner is not pregnant
- neither partner is undergoing fertility treatment and have not undergone fertility treatment within the previous 6 months
- they are not an intended parent under a surrogacy arrangement within the meaning of the *Surrogacy Act* 2010 (Queensland)
- if they have been an intended parent for a surrogacy arrangement within the meaning of the *Surrogacy Act* 2010 (Queensland) the surrogacy arrangement ended not less than 6 months earlier
- the couple does not have custody\* of a child under 1 year of age or a child who has been in their custody for less than 1 year (\*does not include children of whom the person is an approved carer).

The DOC is the only agency legally authorised to arrange adoptions in Queensland.

#### Adoption of Indigenous children

The *Adoption Act* 2009 respects Aboriginal tradition and Torres Strait Island custom by not promoting adoption as an appropriate option for the long-term care of an Aboriginal or a Torres Strait Islander child.

The Act includes safeguards to ensure, where parents and guardians of an Aboriginal or a Torres Strait Islander child do explore adoption for a child's care, the child's culture is respected and the adoption only proceeds if there is no better option available for the child's long-term stable care.

The DOC is required to provide parents of Aboriginal or Torres Strait Islander children with the option of receiving counselling, support and information from an appropriate Aboriginal or Torres Strait Islander person.

The Act includes the Aboriginal and Torres Strait Islander child placement principle, which requires the DOC to give proper consideration to placing the child (in order of priority) with:

- a member of the child's community or language group
- another Aboriginal person or Torres Strait Islander who is compatible with the child community or language group,
- another Aboriginal person or Torres Strait Islander.

The DOC must consult with an appropriate Aboriginal or Torres Strait Islander person in selecting a couple to be considered as the child's prospective adoptive parents.

An adoption plan between the parties to the adoption is mandatory if an Aboriginal or Torres Strait Islander child is to be adopted by a couple from outside of his or her community. The plan must include agreement on how the child might be assisted to develop a cultural identity, including establishing links with the child's cultural heritage generally and with members of the child's community or language group.

Before making any decisions about the adoption of an Aboriginal or Torres Strait Islander child, the Childrens Court is required to consider the views of an appropriate Aboriginal or Torres Strait Islander person about the child's interests, and any traditions or customs relating to the child.

#### Western Australia

Adoption Act 1994
Adoption Regulations 1995
Adoption Amendment Act 2003

#### Level of court

Family Court of Western Australia

#### **Step-parent adoptions**

Amendments effective from June 2003 require people considering step-parent adoption to obtain a determination from the Family Court of Western Australia that a step-parent order would be preferable to a consent (parenting) order.

The consent of the non-custodial birth parent, or an order from the Family Court of Western Australia to dispense with such consent, is required. An adoption plan needs to be negotiated between the non-custodial birth parent and the adoptive parent, or dispensed with by the Court, before the adoption can be finalised.

Step-parents wishing to adopt their step-child must give 60 days notice to the Department for Child Protection of their intention to apply for an order of adoption. For the purpose of

the adoption process it may be necessary to engage the services of a solicitor, as well as to make the application to the Family Court of Western Australia for an adoption order.

The Department is required to provide a complete assessment report to the court.

#### Other-relative adoptions

Adoption by relatives is not permitted under the *Adoption Amendment Act* 2003. Adoption extinguishes the legal link that the child has with his or her birth parents and distorts family relationships.

It is considered that parenting orders or consent orders made by the Family Court of Western Australia can better meet the needs of the child in situations where relatives wish to care for a related child. These orders can retain the legal link the child has with his or her birth family, while considering the day-to-day care needs of the child.

#### **Carer adoptions**

Carer adoptions can occur when it is considered that the best interests of the child are served by the child being adopted by eligible and approved carers. The carers must have had the full-time care of the child for at least 3 consecutive years. The Department for Child Protection must have arranged or approved the placement of the child with the carer and must be satisfied that the child will not return to live with the birth family or extended family. It is required that the birth parents give their consent to the adoption or that there is an order from the Family Court of Western Australia dispensing with consent. Unless dispensed with by the Family Court, an adoption plan is a legal requirement.

#### Local and intercountry adoptions

All adoptions are arranged through the Department for Child Protection.

Applicants must meet specific eligibility criteria before being considered for assessment.

The child's first given name is expected to be retained by the adoptive parents.

For local adoptions, all known birth parents must be asked to give consent. Birth parents are involved in the selection process of adoptive parents by choosing a family from non-identifying profiles.

An adoption plan is required to be made between birth parents and adopting parents, or an application to the Family Court made to dispense with the adoption plan, before the adoption order is granted in the Family Court of Western Australia

#### Adoption of Indigenous children

Amendments to the *Adoption Act* 1994 have included the Aboriginal and Torres Strait Islander children – placement for adoption principle, the appointment of an approved Aboriginal and Torres Strait Islander agency for consultation and the requirement to consult with relevant Aboriginal and Torres Strait Islander staff about the placement or the potential adoption of an Aboriginal or Torres Strait Islander child. Preference is given to the placement of Indigenous children with Indigenous adoptive parents unless the child's birth parents specifically request otherwise.

#### South Australia

Adoption Act 1988
Adoption Regulations 2004

#### Level of court

Youth Court of South Australia

#### **Step-parent adoptions**

In all cases, 'Leave to proceed' granted in the Family Court is required before step-parents can apply to adopt a step-child.

Adoption by step-parents is granted only in exceptional circumstances—that is, when there is no other order that will adequately provide for the interests and welfare of the child. These adoptions can be arranged only through the South Australian Department for Families and Communities (DFC).

#### Other-relative adoptions

There is provision for adoptions by relatives other than step-parents in exceptional circumstances—that is, when there is no other order that will adequately provide for the interests and welfare of the child. Adoption by relatives can be arranged only through the DFC.

#### Local and intercountry adoptions

Eligibility requirements:

- a married couple or a de facto couple for more than 5 years at the time of the making of the adoption order, or 3 years for allocation or placement of child
- a single person in particular circumstances.

Adoptions can be arranged only through the DFC.

#### Adoption of Indigenous children

Restrictive eligibility criteria apply for adoptive parents in accordance with the Aboriginal Child Placement Principle.

#### **Tasmania**

Adoption Act 1988
Adoption Amendment Act 2007
Adoption Regulations 2006

#### Level of court

Magistrate sitting alone

#### Step-parent adoptions

Adoption by step-parents is possible in some circumstances. If the child's father has not legally established his paternity, and does not do so within 30 days of the mother signing the consent to adoption, an application may be made through the Department of Health and Human Services (DHHS). If the child's paternity has been legally established, adoption is possible only in special circumstances that justify adoption and when other available orders will not provide adequately for the welfare and interest of the child. All applications for an adoption order in favour of a step-parent adoption must be made through the DHHS.

#### Other-relative adoptions

The court's power to make an adoption order in favour of a relative is limited to special circumstances that justify adoption and when other available orders will not provide adequately for the welfare and interests of the child. All applications for an adoption order in favour of a relative must be made through the DHHS.

#### **Carer adoptions**

A policy has been established regarding children in out-of-home care for whom adoption is considered to be in the child's best interests. The policy provides advice and clarifies the requirements regarding adoption by foster carers. All applications for an adoption order in favour of a foster carer adoption must be made through the DHHS.

#### Local and intercountry adoptions

Eligibility requirements:

- a couple who are married or in a registered relationship and have resided together in a stable, continuous relationship for not less than 3 years
- a single person in special circumstances that relate to the welfare and interests of the child.

Adoptions by non-relatives can be arranged by the DHHS or a non-government organisation approved by the Minister for Children.

#### Adoption of Indigenous children

Not included in legislation, although birth parents may express wishes about race of adoptive parents. The cultural differences of Indigenous people are recognised; placement within the Aboriginal or Torres Strait Islander community is the preferred option.

### **Australian Capital Territory**

Adoption Act 1993 Adoption Amendment Act 2009

#### Level of court

Supreme Court

#### Step-parent adoptions

Adoption by step-parents can be arranged only through the Office for Children, Youth and Family Support (OCYFS).

#### Other-relative adoptions

There is provision for adoptions by relatives other than step-parents in exceptional circumstances — that is, when a guardianship or custody order will not adequately provide for the interests and welfare of the child.

Adoption by relatives can be arranged only through the OCYFS.

#### Local and intercountry adoptions

Eligibility requirements:

- a married couple for more than 3 years
- a de facto couple for more than 3 years
- a single person in particular circumstances.

Adoptions by non-relatives must be arranged through the OCYFS.

#### Adoption of Indigenous children

Restrictive eligibility criteria apply for adoptive parents in accordance with the Aboriginal Child Placement Principle.

### **Northern Territory**

Adoption of Children Act 1994

Adoption of Children Amendment Act 2006

The *Adoption of Children Amendment Act* 2006, which came into effect on 3 July 2006, enables the issue of Australian birth certificates for overseas-born adopted children, whenever the necessary birth information is provided by the country of origin. This applies irrespective of whether the adoption is finalised in the Local Court or as a foreign adoption order, automatically recognised under Australian law.

#### Level of court

**Local Court** 

#### Step-parent adoptions

Other arrangements are sought before an adoption order is considered.

#### Other-relative adoptions

There is provision for adoptions by relatives other than step-parents in exceptional circumstances—that is, when a guardianship or custody order will not adequately provide for the interests and welfare of the child.

#### Local and intercountry adoptions

Eligibility requirements:

- a married couple for 2 years or more
- a single person in exceptional circumstances.

All adoptions must be arranged through the Department of Health and Families.

#### Adoption of Indigenous children

Adoptions of Indigenous children can occur only if alternative custody with the child's extended family cannot be arranged. If an order is made it must comply with the Aboriginal Child Placement Principle.

## **B.2** Provisions for 'open' adoptions

#### **New South Wales**

NSW practice recognises that a variety of relationships may exist between a child's adoptive and birth families, but strongly supports openness in adoption attitudes and actions between birth and adoptive families. An adoption plan, which may include the regular exchange of information and/or contact, is usually presented to the court at the time an adoption order is sought. Increasingly, birth parents are participating in the choice of the adoptive family for their child. Community Services, NSW Department of Human Services or the agency that arranged the adoption will help with mediating ongoing contact after the adoption order, if necessary.

#### **Victoria**

The *Adoption Act 1984* provides that an adoption order can include conditions regarding information exchange and/or access between the parties. After signing the consent, birth parents are given the opportunity to express their wishes concerning contact and information exchange, which are considered when placement decisions are made. At the time of signing the adoption consent, birth parents are asked whether they wish to be actively involved in selecting an adoptive family. Birth parents are encouraged to consider profile information on approved adoption applicants who have been assessed as suitable for the child, and to indicate the couple with whom they would prefer the child to be placed. After placement, there may be direct contact between the parties, or an exchange of information. When the arrangements form part of the adoption order, there is a legally binding way to resolve any disputes that may arise.

#### Queensland

Under the provisions of the *Adoption Act* 2009, all parties to an adoption have access to non-identifying information. Where an adopted person is under 18 years of age, parties to an adoption can access identifying information only if both the adoptive and birth families are in agreement and provide consent. The DOC must assist parties negotiate an adoption plan at the time a child's adoption is arranged or after an adoption order has been made, if assistance is requested.

The DOC may provide information, support or counselling to people seeking information, and people whose consent to the disclosure of information is needed, to help them decide whether to seek the information, or consent to the disclosure of the information.

An adoption plan is compulsory, and must be in place before a final adoption order is made, where:

- a child's prospective adoptive parents and birth parent/s wish to have in-person contact between the child and the child's birth family after the adoption
- the child to be adopted is, or has been, a child in care
- an Aboriginal or Torres Strait Islander child is to be adopted by a person or couple from outside of his or her community.

The Childrens Court must be satisfied that an adoption plan required under the Act has been agreed before making a final adoption order

An adopted child, his or her adoptive parents and birth parents, or other members of the birth family in some circumstances, can exchange correspondence via the Adoption Services Mailbox Service if parties agree to the arrangement.

#### Western Australia

Since the *Adoption Act* 1994, all adoptions are considered open. All parties to an adoption may apply for access to information, which is either 'identifying' or 'non-identifying'. The level of information depends on when the adoption took place, the information recorded at the time and whether the records still exist. The 2003 amendments to the Act meant that no new information vetoes can be placed after 1 June 2003 and existing information vetoes became ineffective after 1 June 2005.

Adoption plans, which are a requirement for an adoption, specify whether contact will occur between the parties to an adoption and what level this will take. The contact details can be varied at a later stage through agreement and by approval of the Family Court of Western Australia.

#### South Australia

Under the *Adoption Act 1988*, 'open' arrangements are possible between parties to the adoption. This can involve access to information or contact between the parties. The arrangements are not legally binding and are to be facilitated and mediated by the Department for Families and Communities.

#### **Tasmania**

Under the *Adoption Act 1988*, 'open' adoptions are possible between parties to the adoption. The Adoption forms (Adoption Regulations 2006) allow parties to express wishes regarding ongoing contact and information exchange at the time of the adoption. These exchanges are generally facilitated by the Department of Health and Human Services. Arrangements for contact and information exchange are not legally binding.

#### **Australian Capital Territory**

Legislation allows for conditional orders (that is, where contact frequency and other arrangements can be specified). Since the 1993 legislation, all adoptions are regarded as 'open—that is, some form of contact or information exchange is encouraged. Conditional orders are now routinely recommended to the court.

#### **Northern Territory**

'Open' adoptions have been available since the *Adoption of Children Act* 1994 was introduced. It is an option for relinquishing parents.

## **B.3** Access to information and veto systems

#### **New South Wales**

#### Access to information

A person's entitlement to identifying information is dependent upon the date the Adoption Order was made. Amendments to the *Adoption Act 2000* mean for adoptions made on or after 1 January 2010, adoptees, adoptive parents, birth parents and siblings of an adoptee can gain identifying information about each other and search from the day the Adoption Order is made. However, birth parents and non adopted siblings must first apply to the Director-General of Human Services for an authority to obtain identifying information about an adoptee and adoptive parents. Before an authority can be released, an assessment must be made to determine if the release of identifying information would pose any risk to the safety, welfare or well-being of the adoptee or adoptive parents. To date no applications for a Supply Authority have been received.

Before 1 January 2010, an adopted person aged 18 years or over is entitled to have access to his or her original birth certificate and to information about his or her origins. It also enables birth parents to have access to details of their child's adopted identity when that child reaches 18 years of age. Birth parents can access information about their child's life after adoption, such as their health and welfare, while the child is under the age of 18 years. With the permission of the adoptive parents, identifying information may be released.

Adoptive parents receive non-identifying information about their child's family of origin when the child is under 18 years old. With the permission of the birth parent, identifying information may be released.

Adult adopted persons, birth parents and adoptive parents are able to lodge a request for advanced notice of an application for identifying information about themselves. This will delay the release of the information for a period of 2 months to allow everyone time to prepare for its release.

#### Veto system

Contact veto provisions do not apply to adoptions made after 26 October 1990. Where an order of adoption was made before that date, birth parents and adult adopted persons are

able to lodge a contact veto. On the lodgement of a contact veto, it becomes an offence for the information recipient to try to make contact with the person who imposed the contact veto. Information about that person can be released if the applicant for the information gives a written undertaking not to use the information to seek contact.

#### **Victoria**

#### Access to information

In Victoria, an adopted person aged 18 years or older may apply for a copy of his or her original birth certificate and adoption records. An adopted person under the age of 18 years requires his or her adoptive parents' written agreement before information can be given, and the written consent of the birth parent(s) is required before identifying information can be given.

Birth parents and birth relatives may obtain non-identifying information from records about the adopted person. Identifying information can be given with the written consent of the adopted person if he or she is aged 18 years or older, or of the adoptive parents if the adopted person is under 18 years old.

Adult children of adopted persons have the same rights to information as the adopted person, providing the adopted person is first informed in writing and has not objected to the release of their adoption information or, where the adopted person is dead, a copy of the death certificate is provided.

Adoptive parents may apply for information about the birth family's background. The written permission of the birth parent is required before identifying information may be released. Also, where the adopted person is aged 18 years or over, the adopted person must be notified in writing of the intention to release identifying information about the birth family.

#### Veto system

There is no veto system in Victoria. Instead, a register operates on which people can record their wishes in relation to giving or receiving information and making contact. Although adopted persons can make contact with birth relatives themselves, an authorised agency makes contact with adopted persons on behalf of birth parents and relatives, or with birth parents on behalf of adoptive parents. The agency will ask the parties what their wishes are and mediate between them.

#### Queensland

#### Access to information

The *Adoption Act* 2009 makes different provisions for the release of information depending on whether an adopted person is under or over 18 years of age and depending on whether an adoption order was made before or after June 1991.

Adopted people and birth parents are entitled to receive identifying information once the adopted person has reached 18 years of age. Where the adopted child is under 18 years of

age, identifying information can be provided if consent is provided by both the adoptive and birth families.

In certain circumstances, eligible relatives of an adopted person or birth parent who signed an adoption consent can obtain identifying information. This includes siblings of the adopted person who were not adopted.

The adopted person and the birth parent/s who signed the adoption consent can lodge a contact statement to express their wishes regarding the manner in which they would prefer to be contacted or to express their wish not to have contact. Offence provisions apply if an adopted person or birth parent affected by an adoption order made before 1 June 1991 contacts another party who has requested no contact.

#### Veto (objection) system

In Queensland, the commencement of the *Adoption Act* 2009 has seen significant changes to vetoes. The now repealed *Adoption of Children Act* 1964 made provision for objections to contact and objections to contact and the disclosure of identifying information to be lodged by adopted people or birth parents affected by an adoption order made before 1 June 1991. As of 1 February 2010, all objections which were in force under the repealed *Adoption of Children Act* 1964 transferred to have the effect of a contact statement specifying a request for no contact (which has the effect of a contact veto).

A contact statement remains in place unless it is revoked by the person who lodged the contact statement or the person dies. Offence provisions apply if an adopted person or birth parent affected by an adoption order made before 1 June 1991 contacts another party who has requested no contact. If a request for no contact is in place, identifying information can be provided only if the person seeking information has signed an acknowledgement indicating that they are aware the contact statement requesting no contact is in place and that it would be an offence to contact the other person.

The release of identifying information can be restricted only if in the Childrens Court has made an order preventing the release of identifying information where the release would pose an unacceptable risk of harm.

#### Western Australia

#### Access to information

Before placing a child with prospective adoptive parents, an adoption plan must be negotiated between birth parents and prospective adoptive parents. This is done to facilitate contact and exchange of information between parties to the adoption. This requirement may be dispensed with by application to the Family Court of Western Australia. Under the *Adoption Act 1994*, birth parents, adoptive parents and adopted persons may apply for access to identifying and non-identifying information about the adoption from departmental records at the discretionary authority of the departmental Chief Executive Officer. For adoption orders made under the repealed Act, there are additional requirements where the adoptee is aged under 18 years. The *Adoption Amendment Act 2003* prohibits the placement of any new information vetoes or contact vetoes on adoptions since that date and existing information vetoes ceased to be effective from 1 June 2005.

#### Veto system

In Western Australia, a 'message box system' operates, which allows anonymous contact between the parties.

Under the *Adoption Act* 1994, where the adoption occurred before 1 January 1995 an adopted person aged 18 years or over, birth parents and adoptive parents can apply for access to birth records and adoption court records (that is, identifying information); an adopted person under 18 years of age can apply for access to birth records and adoption court records subject to consent from the adoption parties. Since changes to the legislation in 2003, no new information vetoes are permitted to be lodged. All existing information vetoes became ineffective in June 2005.

Less restrictive access to identifying information applies for adopted people, adoptive parents and birth parents where the adoption occurred after 1 January 1995. The 2003 legislative amendments provide for 'open' adoptions and all parties may apply for access to identifying information.

Furthermore, as a result of these amendments, contact vetoes can no longer be lodged. The adoption plan agreed to by parties to the adoption can, however, include provisions for no contact between parties. Adoption plans are registered with the Family Court of Western Australia and can be varied by the Family Court.

#### South Australia

#### Access to information

In South Australia, adopted people aged 18 years or over can have access to information contained in their original birth certificate, as well as details about their natural parents (if known) such as occupation, date of birth, physical attributes and personal interests. Adopted people are also entitled to know the names of any biological siblings who were adopted. Once the adopted person reaches 18 years of age, the birth parents can have access to the adoptive name of their relinquished child and the names of the adoptive parents. Adoptive parents can now apply for certain information under certain circumstances. Descendants of an adopted person and certain birth relatives of the adopted person can apply for information under certain circumstances.

#### Veto system

Both adopted persons and birth parents can veto the release of identifying information, thus making contact more difficult, although a specific contact veto is not available. The veto provision is available only for adoptions that occurred before the state's *Adoption Act 1988* came into force.

Adoptive parents are able to lodge a veto to restrict identifying information about themselves being released to the birth parents, with a provision that this does not prevent the adopted person and the birth parent from making contact with each other. Certain information is also available to adoptive parents.

#### **Tasmania**

#### Access to information

In Tasmania, an adopted person aged 18 years or over may apply for access to his or her pre-adoption birth record and information from the adoption record. An adopted person aged under 18 years may apply for this information with the written consent of his or her adoptive parents. Birth parents, birth relatives and lineal descendants of an adopted person may apply for non-identifying information at any time or for identifying information when the adopted person is aged 18 years or over. Adoptive parents may apply for non-identifying information at any time, but may receive information that includes the name of a birth parent only with the written permission of the birth parent concerned.

All applicants who are resident in Tasmania must attend an interview with an approved counsellor before receiving information.

#### Veto system

The right to information is unqualified, but a contact veto may be registered. Any adopted person, birth parent, birth relative, lineal descendant of an adopted person or adoptive parent may register a contact veto. Where a veto has been registered, identifying information is released only after an undertaking not to attempt any form of contact has been signed. An attempt to make contact where a veto is in force is an offence. A contact veto may be lifted at any time by the person who lodged it.

#### **Australian Capital Territory**

#### **Access to information**

Under the ACT's *Adoption Act 1993*, an adopted person aged 18 years or over, birth parents, adoptive parents and birth relatives may apply for identifying information in relation to the adoption. Identifying information consists of a copy of, or extract from, an entry in a register of births relating to the adopted child, or information from which a birth parent, birth relative or adopted child may be identified (excluding the address of a place of residence).

Before the *Adoption Act* 1993, no provision for adoption information existed. However, because the Act is retrospective, information is now available for adoptions that occurred under the old Act.

#### Veto system

Under the ACT's *Adoption Act 1993*, only contact vetoes may be registered. The veto has to refer to a specified person or a specified class of persons.

The Act provides for an unqualified right to information, but also gives the adopted person aged over 17 years 6 months, an adoptive parent, birth parent, adult birth relatives, adoptive relatives and adult children or other descendants of the adopted person the right to lodge a contact veto. On the lodgement of such a veto, it becomes an offence for the information recipient to try to make contact with the person who imposed the contact veto.

Where information is requested and a contact veto is in force, no information is given unless the person requesting information has attended a counselling service and has signed a declaration that he or she will not attempt contact in any form. Under the *Adoption Amendment Act* 2009 vetoes can no longer be lodged in respect of adoption orders made after 22 April 2010.

The Act also makes provision for greater accountability in obtaining consents to adoptions, augments the rights of the birth parents and promotes a more open system of adoption.

#### **Northern Territory**

#### Access to information

In the Northern Territory, legislation before the *Adoption of Children Act* 1994 did not provide for the release of information to any parties to an adoption. Since the introduction of the new Act, there is provision for a more open process, with identifying information being available unless a veto has been lodged. Indigenous child-care agencies are authorised to counsel for the purpose of supplying identifying information.

#### Veto system

A 3-year renewable veto may be lodged by the adopted person or birth parents with respect to adoptions finalised before 1994. There is no veto provision with respect to adoptions finalised under the new Act.

# **Appendix C Countries party to the Hague Convention**

Listed below are the countries party to the Hague Convention on Protection of Children and Co-operation in Respect of Intercountry Adoption. This information is correct as at 17 August 2010.

Country	Date Convention came into effect	Country	Date Convention came into effect
Albania	1 January 2001	Germany	1 March 2002
Andorra <sup>(a)</sup>	1 May 1997	Greece	1 January 2010
Armenia <sup>(a)</sup>	1 June 2007	Guatemala <sup>(a)</sup>	1 March 2003
Australia	1 December 1998	Guinea <sup>(a)</sup>	1 February 2004
Austria	1 September 1999	Hungary	1 August 2005
Azerbaijan <sup>(a)</sup>	1 October 2004	Iceland <sup>(a)</sup>	1 May 2000
Belarus	1 November 2003	India	1 October 2003
Belgium	1 September 2005	Ireland	1 November 2010
Belize <sup>(a)</sup>	1 April 2006	Israel	1 June 1999
Bolivia	1 July 2002	Italy	1 May 2000
Brazil	1 July 1999	Kazakhstan <sup>(a)</sup>	1 November 2010
Bulgaria	1 September 2002	Kenya <sup>(a)</sup>	1 June 2007
Burkina Faso	1 May 1996	Latvia	1 December 2002
Burundi <sup>(a)</sup>	1 February 1999	Liechtenstein <sup>(a)</sup>	1 May 2009
Cambodia <sup>(a)</sup>	1 August 2007	Lithuania <sup>(a)</sup>	1 August 1998
Canada	1 April 1997	Luxembourg	1 November 2002
Cape Verde <sup>(a)</sup>	1 January 2010	Madagascar	1 September 2004
Chile	1 November 1999	Mali <sup>(a)</sup>	1 September 2006
China <sup>(b)</sup>	1 January 2006	Malta <sup>(a)</sup>	1 February 2005
Colombia	1 November 1998	Mauritius <sup>(a)</sup>	1 January 1999
Costa Rica	1 February 1996	Mexico	1 May 1995
Cuba <sup>(a)</sup>	1 June 2007	Moldova <sup>(a)</sup>	1 August 1998
Cyprus	1 June 1995	Monaco <sup>(a)</sup>	1 October 1999
Czech Republic	1 June 2000	Mongolia <sup>(a)</sup>	1 August 2000
Denmark <sup>(c)</sup>	1 November 1997	Netherlands	1 October 1998
Dominican Republic <sup>(a)</sup>	1 March 2007	New Zealand <sup>(a)</sup>	1 January 1999
Ecuador	1 January 1996	Norway	1 January 1998
El Salvador	1 March 1999	Panama	1 January 2000
Estonia <sup>(a)</sup>	1 June 2002	Paraguay <sup>(a)</sup>	1 September 1998
Finland	1 July 1997	Peru	1 January 1996
France	1 October 1998	Philippines	1 November 1996
Georgia <sup>(a)</sup>	1 August 1999	Poland	1 October 1995

(continued)

Country	Date Convention came into effect	Country	Date Convention came into effect
Portugal	1 July 2004	Switzerland	1 January 2003
Romania	1 May 1995	Thailand	1 August 2004
San Marino <sup>(a)</sup>	1 February 2005	The former Yugoslav Republic of Macedonia <sup>(a)</sup>	1 April 2009
Seychelles <sup>(a)</sup>	1 October 2008	Togo <sup>(a)</sup>	1 February 2010
Slovakia	1 October 2001	Turkey	1 September 2004
Slovenia	1 May 2002	United Kingdom <sup>(d)</sup>	1 June 2003
South Africa <sup>(a)</sup>	1 December 2003	United States of America	1 April 2008
Spain	1 November 1995	Uruguay	1 April 2004
Sri Lanka	1 May 1995	Venezuela	1 May 1997
Sweden	1 September 1997	Total countries	83

- (a) These countries have acceded to the Convention.
- (b) Includes the Special Administrative Regions of Hong Kong and Macau.
- (c) Includes Faroe Islands—came into force 1 April 2007.
- (d) Includes England, Northern Ireland, Scotland and Wales. The Convention came into force in the Isle of Man on 1 November 2003.

#### Notes

- Countries that participated in the Seventeenth Session (a particular conference held by the Hague) are able to sign this Convention, with the
  option of also ratifying it. Alternatively, countries that did not participate in the Seventeenth Session are able to accede to this Convention.
  By signing the Hague Convention, a country expresses, in principle, its intention to become a party to the Convention. However, signature
  does not, in any way, oblige a country to take further action (towards ratification or not). A country is party to the Hague Convention if it has
  ratified or acceded to the Convention— this involves the legal obligation for the country to apply the Convention.
- 2. The following countries have signed, but are yet to ratify, the Convention: Ireland, Nepal and the Russian Federation.

Source: Hague Conference on Private International Law website, <www.hcch.net/index\_en.php?act=conventions.status&cid=69>.

# **Glossary**

#### Adoption

Adoption is the legal process by which a person legally becomes a child of the adoptive parent(s) and legally ceases to be a child of his/her existing parent(s).

#### **Adoption categories**

#### Intercountry adoptions

Intercountry adoptions are adoptions of children from countries other than Australia who are legally able to be placed for adoption, but who generally have had no previous contact with the adoptive parents. There are two categories of intercountry adoptions:

Hague adoption

A Hague adoption is where the adoptive child's country of origin has ratified or acceded to the Hague Convention, and the applicant(s) file was sent after the Convention entered into force in this country. (See Appendix C for a list of relevant countries).

Non-Hague adoption

A non-Hague adoption is where the Hague Convention had *not* entered into force in the adoptive child's country of origin before the applicant(s) file was sent.

#### 'Known' child adoptions

'Known' child adoptions are adoptions of children who are Australian residents, who have a pre-existing relationship with the adoptive parent(s) and who are generally not able to be adopted by anyone other than the adoptive parent(s). These types of adoptions are broken down into the following categories depending on the child's relationship to the adoptive parent(s):

Step-parent

A 'step-parent' is the spouse of the child's natural parent or adoptive parent. Foster parents are not included in this category.

Relative(s)

This category includes any relative of the child, other than step-parents. For Indigenous children, 'relative' includes those related through kinship arrangements.

Carer

Includes foster parents or other non-relatives who have been caring for the child and have had the responsibility for making decisions concerning the daily care and control of the child for the relevant period (as specified by the relevant state/territory department) before the adoption.

Other

Includes children adopted by commissioning (surrogate) parents, whether the commissioning parent is a relative or not.

#### Local adoptions

Local adoptions are adoptions of Australian children—that is, children who are born in Australia or who are permanent residents of Australia before the adoption takes place, who are legally able to be placed for adoption, but who generally have had no previous contact with the adoptive parent(s).

#### Adoption compliance certificate

An adoption compliance certificate is defined by each of the Family Law (Hague Convention on Intercountry Adoption) Regulations 1998 and Family Law (Bilateral Arrangements — Intercountry Adoption) Regulations 1998. In essence, it means a document issued by competent authorities in the overseas country where the child was adopted that affirms that the adoption is made either under the Hague Convention or the country's laws, and that the relevant authorities have agreed to the adoption.

#### **Adoption order**

An adoption order is a judicial or administrative order, made by a competent authority under adoption legislation, by which the adoptive parent(s) become the legal parent(s) of the child.

#### **Adoptive parent**

An adoptive parent is a person who has become the parent of a child or adult as the result of an adoption order.

#### Age of adopted child

For 'known' child adoptions, the age of an adopted child is the age at the time the adoption order was granted. For local and intercountry adoptions, it is the age at which the child is placed with the adoptive family. Age is calculated from date of birth, in completed years.

#### Arrangements for intercountry adoptions

There are two categories of arrangements:

Full adoption order in child's country of origin

An adoption made in the child's country of origin will be a full adoption if the order that is made creates, between the child and the adoptive parent(s), the relationships of parent and child, and severs the relationship between the child and the biological parents.

Guardianship order

A simple adoption order made in the child's country of origin that creates a custodial relationship between the adoptive parent(s) and the child, but does not create the relationship of parent and child. In these cases, the parent/child link between the biological parent and the child is not severed. The child enters Australia under a guardianship order, and the full adoption order must be made in Australia.

#### **Arranging body**

An arranging body is defined as an agency authorised under adoption legislation to make the decision about the placement of an adoptive child. Adoptions can be arranged by state and territory departments responsible for adoption, or by an authorised non-government agency. There are two categories of arranging bodies:

Government

This may be a state or territory department (see Acknowledgments), or another government authority.

Non-government agency

A non-government agency is an agency, approved to undertake adoption arrangements in Australia, that is not owned or controlled by the Australian Government or by a state or territory government. Such agencies may include church organisations, registered charities, non-profit organisations, companies and cooperative societies and associations.

#### **Country of origin**

Refers to the country of habitual residence of the child being adopted. This will generally be the country of birth of a child.

#### **Dispensation**

A legal process by which a court may declare that the consent of a parent is not required for an adoption order to be granted. Grounds for dispensation applications are set under individual state and territory legislation.

#### **Disruption**

Disruption refers to an adoption process that ends after the child is placed in an adoptive home and before the adoption is legally finalised, resulting in the child's return to (or entry into) foster care or placement with new adoptive parents.

#### **Dissolution**

Dissolution is used to describe an adoption that ends after it is legally finalised, resulting in the child's return to (or entry into) foster care or placement with new adoptive parents.

#### Guardianship/custody order

An order sought through the court that has the impact of transferring guardianship or custody of the child to an authorised department or an individual.

#### Hague Convention (intercountry adoption)

The Hague Convention on Protection of Children and Co-operation in Respect of Intercountry Adoption establishes uniform standards and procedures for adoptions between countries. The Convention includes legally binding safeguards and a system of supervision, and establishes channels of communication between countries. The Convention came into force in Australia on 1 December 1998.

An intercountry adoption is classified as a 'Hague' or 'non-Hague adoption' (see 'Adoption categories' above).

#### Indigenous person

A person of Aboriginal or Torres Strait Islander descent who identifies as an Aboriginal or Torres Strait Islander and is accepted as such by the community with which he or she lives. Where a person's Indigenous status is unknown, that person is included in the category 'Other Australian'.

#### Marital status of adoptive parent(s)

Marital status of the adoptive parent(s) is counted at the time of placement of the child with the adoptive parent(s) using the following categories:

#### Registered married

This includes situations where there are two adoptive parents who are legally married to each other and living together at the time of placement of the child.

#### De facto married

This includes situations where there are two adoptive parents who are not legally married, but who are living together in a de facto relationship as defined by the state or territory in which they live.

#### Single

This includes situations where there is only one adoptive parent who is not legally married or living in a de facto relationship, and may include widowed parents.

#### Marital status of birth mother

#### Married

The birth mother is classified as married if she was legally married to the child's birth father at the time of the birth. In situations where the adopted child's birth father was legally married to the child's birth mother but died before the birth, the birth mother is classified as 'married'.

#### Unmarried

The birth mother is classified as unmarried if she was not legally married to the birth father at the time of birth. This includes situations where the birth mother was living in a de facto relationship with the birth father, or with someone else.

#### Prescribed overseas jurisdiction

A prescribed overseas jurisdiction is a country that has a bilateral agreement with Australia and is listed in the schedule in the Family Law (Bilateral Arrangements — Intercountry Adoption) Regulations 1998. The current prescribed overseas jurisdiction is the People's Republic of China.

#### Special needs adoption

Special needs adoptions include children and young people who:

- exhibit a range of physical, intellectual or cognitive disabilities that require interventions in the domains of learning and development or
- have conditions that are deemed to pose potential barriers to permanent placement and/or affect the outcome of an adoption, such as: behavioural disorders; one or more diagnosed severe medical conditions; being part of a sibling group that is to be placed with the same adoptive family; and older children.

## References

ABS (Australian Bureau of Statistics) 1998. Australian social trends, 1998. ABS cat. no. 4102.0. Canberra: ABS.

ABS 2009a. Births, Australia, 2009. ABS cat. no. 3301.0. Canberra: ABS.

ABS 2009b. Australian social trends, March 2009. ABS cat. no. 4102.0. Canberra: ABS.

Adoption Authority of Ireland 2009. The Adoption Board Annual Report 2008. Dublin: Adoption Authority of Ireland. Viewed 15 June 2010, <a href="http://www.aai.gov.ie/attachments/082\_Annual\_Report\_2008.pdf">http://www.aai.gov.ie/attachments/082\_Annual\_Report\_2008.pdf</a>>.

AGD (Attorney General's Department) 2009a. Intercountry adoption strategic plan. Canberra: AGD. Viewed 17 June 2010, <a href="http://www.ag.gov.au/www/agd/agd.nsf/Page/IntercountryAdoption\_IntercountryAdoptionStrategicPlan2008">http://www.ag.gov.au/www/agd/agd.nsf/Page/IntercountryAdoption\_IntercountryAdoptionStrategicPlan2008</a>.

AGD 2009b. Private adoption. Canberra: AGD. Viewed 8 August 2010,

<a href="http://www.ag.gov.au/www/agd/agd.nsf/Page/IntercountryAdoption\_PrivateAdoption">http://www.ag.gov.au/www/agd/agd.nsf/Page/IntercountryAdoption\_PrivateAdoption>.

AGD 2009c. Overseas adoption in Australia report. Canberra: AGD. Viewed 8 August 2010, <a href="https://www.ag.gov.au/www/agd/agd.nsf/Page/IntercountryAdoption\_OverseasAdoptionin">https://www.ag.gov.au/www/agd/agd.nsf/Page/IntercountryAdoption\_OverseasAdoptionin</a> Australiareport>.

AGD 2010a. The Hague Convention on Intercountry Adoption. Canberra: AGD. Viewed 15 August 2010,

<a href="http://www.ag.gov.au/www/agd/agd.nsf/Page/IntercountryAdoption\_TheHagueconventiononintercountryAdoption?open&query=Hague%20Convention">http://www.ag.gov.au/www/agd/agd.nsf/Page/IntercountryAdoption\_TheHagueconventiononintercountryAdoption?open&query=Hague%20Convention</a>.

AGD 2010b. Country programs. Canberra: AGD. Viewed 8 August 2010, <a href="http://www.ag.gov.au/www/agd/agd.nsf/Page/Intercountry\_AdoptionCountry\_Programs">http://www.ag.gov.au/www/agd/agd.nsf/Page/Intercountry\_AdoptionCountry\_Programs</a>.

AGD 2010c. Meeting communiqué 21-22 May 2009 and 18-19 May 2010. Canberra: AGD. Viewed 8 August 2010, <a href="https://www.ag.gov.au/www/agd/agd.nsf/Page/">www.ag.gov.au/www/agd/agd.nsf/Page/</a> Intercountry Adoption\_Consultations>.

AIHW (Australian Institute of Health and Welfare) 2004. Adoptions Australia 2003–04. AIHW Cat. no. CWS 23. Canberra: AIHW.

AIHW (Australian Institute of Health and Welfare) 2006. Adoptions Australia 2005–06. Child welfare series no. 39. Cat. no. CWS 27. Canberra: AIHW.

AIHW (Australian Institute of Health and Welfare) 2010. Adoptions Australia 2008–09. Child welfare series no. 48. Cat. no. CWS 36. Canberra: AIHW.

Barth RP & Miller JM. 2000. Building effective post-adoption services: what is the empirical foundation? Family Relations, 49:4 (Oct.) 447–455.

Bornstein MH 2002. Handbook of parenting: children and parenting, volume 1, 2nd edn. New Jersey: Lawrence Erlbaum Associates.

Brodzinsky DM 2006. Family structural openness and communication openness as predictors in the adjustment of adopted and non adopted children. Adoption Quarterly 9: 1–18.

Clark P, Thigpen S & Moeller Yates A 2006. Integrating the older/special needs adoptive children into the family. Journal of Marital and Family Therapy 32(2): 181–194.

DCHS (Department of Community and Health Services) 1994. Changing a child's surname: choices for step-parents. Hobart: Tasmanian Government.

DFC (Department for Families and Communities South Australia) 2010. Prospective adoptive parent preparation for adopting an overseas born child with special needs. Education workshop held in South Australia. Adelaide: DFC.

DoCS (Department of Community Services) 2007. Adopting within the family. Sydney: DoCS. Viewed 29 October 2007, <www.community.nsw.gov.au/DOCS/STANDARD/PC\_101088.htm>.

Finn R 2006. Foreign adoptees quickly close development gap. Paediatric News. 1 July. Viewed 14 September 2009, <a href="https://www.highbeam.com/doc/1G1-148767490.html">www.highbeam.com/doc/1G1-148767490.html</a>.

Greene S, Kelly R, Nixon E, Kelly G, Borska Z, Murphy S et al. 2007. A study of intercountry adoption outcomes in Ireland. Dublin: The Adoption Board and the Children's Research Centre.

Haaguard JJ 1998. Is adoption a risk factor for the development of adjustment problems? Clinical Psychology Review 18:47–69.

HCCH (Hague Conference on Private International Law) 2010a. Statistics 33: Convention of 29 May 1993 on Protection of Children and Co-operation in Respect of Intercountry Adoption. Netherlands: HCCH. Viewed 9 August 2010,

<a href="http://www.hcch.net/index\_en.php?act=conventions.publications&dtid=32&cid=69">http://www.hcch.net/index\_en.php?act=conventions.publications&dtid=32&cid=69>.</a>

HCCH 2010b. Status table 33: Convention of 29 May 1993 on protection of children and cooperation in respect of intercountry adoption. Netherlands: HCCH. Viewed 15 June 2010, <a href="http://www.hcch.net/index\_en.php?act=conventions.status&cid=69">http://www.hcch.net/index\_en.php?act=conventions.status&cid=69</a>.

Hilborn R: Family Helper 2010. 2008 jump in international adoptions to Canada: latest statistics. Viewed 15 June 2010, <a href="http://www.familyhelper.net/news/091026stats.html">http://www.familyhelper.net/news/091026stats.html</a>>.

Howe D 1998. Patterns of adoption. London: Blackwell Science Ltd.

HRSCFHS (House of Representatives Standing Committee on Family and Human Services) 2005. Overseas adoption in Australia: report on the inquiry into adoption of children from overseas. Canberra: Commonwealth of Australia. Viewed 15 June 2010, <a href="https://www.aph.gov.au/house/committee/fhs/adoption/report.htm">www.aph.gov.au/house/committee/fhs/adoption/report.htm</a>.

Juffer F & Van IJzendoorn MH 2005. International adoptees subject to fewer behavioural problems than native adoptees. Leiden, Netherlands: University of Leiden. Viewed 27 October 2009, <a href="https://www.leidenuniv.nl/en/researcharchive/index.php3-c=113.htm">www.leidenuniv.nl/en/researcharchive/index.php3-c=113.htm</a>.

Lock JA 1997. The Aboriginal child placement principle: research project no. 7. Sydney: New South Wales Law Reform Commission.

Meese RL 2005. A few new children: Postinstitutionalized children of intercountry adoption. Journal of Special Education 39(3): 157–167.

Miller C 2005. The handbook of international adoption medicine: a guide for physicians, parents, and providers. New York: Oxford University Press.

National Statistics 2009. Adoptions: Number of adoptions increase by over 4 per cent. Office of National Statistics: United Kingdom. Viewed 15 June 2010, <a href="http://www.statistics.gov.uk/cci/nugget.asp?id=592">http://www.statistics.gov.uk/cci/nugget.asp?id=592</a>.

Palacios J & Brodzinsky D 2010. Review: Adoption research: trends, topic, outcomes. International Journal of Behavioural Development 34: 270–284.

Roberson KC 2006. Attachment and caregiving behavioral systems in intercountry adoption: a literature review. Children and Youth Services Review 28: 727–740.

Rosenwald T, 2003. Adoption disruption in Western Australia. Sydney: AICAN. Viewed August 12 2010, <a href="http://www.aican.org/doc/adoption\_disruptionwa.pdf">http://www.aican.org/doc/adoption\_disruptionwa.pdf</a>>.

Scottish Executive 2004. Adoption applications 2003. Edinburgh: Scottish Executive National Statistics. Viewed 29 September 2008,

<www.scotland.gov.uk/Publications/2004/03/19070/34329>.

Selman P 2006. Trends in intercountry adoption: Analysis of data from 20 receiving countries, 1998-2004. Journal of Population Research 23(2): 183–204.

Selman P 2009. The rise and fall of intercountry adoption in the 21st century. International Social Work 52(5): 575–94.

Spark C, Cuthbert D, Cregan K & Murphy K 2008. Literature review — special needs and older children in intercountry adoption produced for the Attorney-General's Department. Canberra: Commonwealth of Australia. Viewed 1 June 2010,

<a href="http://www.ag.gov.au/www/agd/agd.nsf/Page/IntercountryAdoption\_LegislationandPublications">http://www.ag.gov.au/www/agd/agd.nsf/Page/IntercountryAdoption\_LegislationandPublications</a>.

Stats Norway (Statistics Norway) 2010a. Table 1: adoptions by type of adoption 1960–2009. Oslo: Stats Norway. Viewed 15 June 2010,

<a href="http://www.ssb.no/english/subjects/02/02/10/adopsjon\_en/tab-2010-06-09-01-en.html">http://www.ssb.no/english/subjects/02/02/10/adopsjon\_en/tab-2010-06-09-01-en.html</a>.

Stats Norway 2010b. Table 4: intercountry adopted, by sex, age and previous citizenship 2009. Oslo: Stats Norway. Viewed 15 June 2010, <a href="http://www.ssb.no/english/subjects/02/02/10/adopsjon\_en/tab-2010-06-09-04-en.html">http://www.ssb.no/english/subjects/02/02/10/adopsjon\_en/tab-2010-06-09-04-en.html</a>.

Stats NZ (Statistics New Zealand) 1987. New Zealand official yearbook 1987–88. Wellington: Statistics New Zealand.

Stats NZ 1998. New Zealand official yearbook 1998. Wellington: Statistics New Zealand.

Stats NZ 2006. New Zealand official yearbook 2006. Wellington: Statistics New Zealand.

Swiss Federal Statistics Office 2009. Components of population change – data, indicators: adoptions. Neuchâtel: Swiss Federal Statistics Office. Viewed 15 June 2010,

<a href="http://www.bfs.admin.ch/bfs/portal/en/index/themen/01/06/blank/key/03.html">http://www.bfs.admin.ch/bfs/portal/en/index/themen/01/06/blank/key/03.html</a>.

Tan TX, Marfo K & Dedrick RF 2007. Special needs adoption from China: exploring child-level indicators, adoptive family characteristics, and correlates of behavioral adjustment. Children and Youth Services Review 29: 1269–85.

US DoS (United States Department of State) Office of Children's Issues, 2009. Intercountry adoptions. Total adoptions to the United States. Washington DC: US DoS. Viewed 15 June 2010, <a href="http://adoption.state.gov/news/total\_chart.html">http://adoption.state.gov/news/total\_chart.html</a>.

van IJzendoorn MH &Juffer F 2006. The Emanuel Miller Memorial Lecture 2006: Adoption as intervention. Meta-analytic evidence for massive catch-up and plasticity in physical, socioemotional, and cognitive development. Journal of Child Psychology and Psychiatry 47(12): 1228–1245.

# List of tables

Table 2.1:	Number and rate of adoptions, by state and territory, 2009–10	13
Table 2.2:	Number and rate of adoptions, 2005-06 to 2009-10	14
Table 3.1:	Number of intercountry adoptions, by type of adoption and child's country of origin, 2009–10	21
Table 3.2:	Intercountry adoptions, by type of adoption and marital status of the adoptive parent(s), 2009–10	23
Table 3.3:	Intercountry adoptions, by type of adoption and composition of the adoptive family, 2009–10	24
Table 3.4:	Local adoptions, by state and territory, 2009-10	25
Table 3.5:	Local adoptions, by type of consent, 2009–10	26
Table 3.6:	Local adoptions, by type of agreement, 2009-10	27
Table 3.7:	Local adoptions, by marital status of the adoptive parent(s), 2009-10	28
Table 3.8:	Local adoptions, by composition of the adoptive family, 2009–10	28
Table 3.9:	'Known' child adoptions, by state and territory, 2009–10	29
Table 3.10:	'Known' child adoptions, by relationship of adoptive parent(s), 2009-10	29
Table 3.11:	Number of Indigenous children adopted, by Indigenous status of adoptive parent(s), 1995-96 to 2009-10	31
Table 3.12:	Number of permanent care orders granted in Victoria, 1992-93 to 2009-10	32
Table 3.13:	Number of information applications lodged, by person lodging application, 2009–10	34
Table 3.14:	Adult adopted persons who lodged information applications, by Indigenous status, age group and sex of applicant, 2009–10	35
Table 3.15:	Number of vetoes lodged in 2009–10, by person lodging veto, for selected states and territories	37
Table 3.16:	Number of vetoes in place at 30 June 2010, by person lodging veto, for selected states and territories	38
Table A1:	Number of children legally adopted, by state and territory, 1972–73 to 2009–10	43
Table A2:	Placement adoptions – number of children who were placed for adoption, regardless of whether the adoption order was finalised, 2009–10	44
Table A3:	Adoptions, by type of adoption, by age group and sex of child, 2009-10	44
Table A4:	Adoptions in Australia, by type of adoption, 1984-85 to 2009-10	45
Table A5:	Number of local adoptions, by state and territory, 1998-99 to 2009-10	46
Table A6:	Number of 'known' child adoptions, 1998-99 to 2009-10	46
Table A7:	Adoptions of Australian children, by relationship to adoptive parent(s), 1983–84 to 2009–10	47
Table A8:	Intercountry adoptions, by child's region of origin, 1990-91 to 2009-10	48
Table A9:	Number of intercountry adoptions, by state and territory, 1990-91 to 2009-10	49
Table A10:	Intercountry adoptions, by country of origin, 2000-01 to 2009-10	50
Table A11:	Intercountry adoptions, by type of adoption, age group and sex of child, 2009–10	51

Table A12:	Local and intercountry adoptions, by sibling groups, 2009–10	51
Table A13:	Number of intercountry adoptions from Hague countries, by type of order under which the child entered Australia, 2009–10	52
Table A14:	Number of local and intercountry adoptions, by age of the adoptive parent(s), 2009–10	52
Table A15:	Number of adoption visas (subclass 102) issued during 2009-10	53
Table A16:	Local adoptions, by median age of birth mother, 1998–99 to 2009–10	54
Table A17:	Local adoptions, by marital status and age group of birth mother, 2009-10	54
Table A18:	Local adoptions, by marital status of birth mother, 1998-99 to 2009-10	55
Table A19:	Proportion of local adoptions, by type of agreement, 1998–99 to 2009–10 (per cent)	55
Table A20:	Local adoptions, by type of arranging body, 2009-10	56
Table A21:	'Known' child adoptions, by relationship to adoptive parent(s), 1998–99 to 2009–10	56
Table A22:	'Known' child adoptions, by relationship to adoptive parents age group and sex of child, 2009–10	57
Table A23:	Number of information applications and vetoes lodged, 1992-93 to 2009-10	58

# **List of figures**

Figure 1.1:	Process for intercountry adoptions	5
Figure 1.2:	Process for local adoptions	6
Figure 1.3:	Process for 'known' child adoptions	7
Figure 2.1:	Adoptions in Australia, 2009–10	12
Figure 2.2:	Adoptions, by age group and sex of child, 2009-10	13
Figure 2.3:	Number of children legally adopted in Australia, 1972-73 to 2009-10	14
Figure 2.4:	Adoptions of Australian children, by relationship to adoptive parent(s), 1983–84 to 2009–10	15
Figure 2.5:	Adoptions of Australian children, by known child or local adoption, 1998–99 to 2009–10	16
Figure 2.6:	Adoptions in Australia, by type of adoption, 1984-85 to 2009-10	17
Figure 2.7:	Intercountry adoptions, by child's region of origin, 1992-93 to 2009-10	18
Figure 3.1:	Intercountry adoptions, by child's region of origin, 2009–10	20
Figure 3.2:	Intercountry adoptions, by type of adoption and child's country of origin, 2009–10	20
Figure 3.3:	Intercountry adoptions, by age group and sex of child, 2009-10	22
Figure 3.4:	Intercountry adoptions, by age group of adoptive parent(s), 2009–10	23
Figure 3.5:	Local adoptions, by age group of birth mother, 2009–10	26
Figure 3.6:	Local adoptions, by age group of adoptive parent(s), 2009-10	27
Figure 3.7:	'Known' child adoptions, by age group and sex of child, 2009-10	30